\$128,000,000 Multnomah County, Oregon Full Faith and Credit Obligations, Series 2012

DATED: December 13, 2012 ("Date of Delivery")

DUE: June 1, as shown on the inside cover

PURPOSE — The \$128,000,000 Full Faith and Credit Obligations, Series 2012 (the "Obligations") are being issued by Multnomah County, Oregon (the "County"). The Obligations are being issued to finance and refinance the costs of real and personal property for the County, and to pay the costs of issuance of the Obligations. See "Purpose and Use of Proceeds" herein.

MOODY'S AND S&P RATINGS – "Aa1," and "AA," respectively. See "Ratings" herein.

- **NOT BANK QUALIFIED** The County has NOT designated the Financing Agreement (as hereinafter defined) as a "qualified tax-exempt obligation" for purposes of Section 265(b)(3)(B) of the Internal Revenue Code of 1986, as amended (the "Code").
- **BOOK-ENTRY ONLY SYSTEM** The Obligations will be issued, executed and delivered in fully registered form under a book-entry only system and registered in the name of Cede & Co., as owner and nominee for The Depository Trust Company ("DTC"). DTC will act as initial securities depository for the Obligations. Individual purchases of the Obligations will be made in book-entry form, in the denomination of \$5,000 or any integral multiple thereof. Purchasers will not receive certificates representing their interest in the Obligations purchased.
- **PRINCIPAL AND INTEREST PAYMENTS** The Obligations evidence and represent undivided proportionate interests of the Beneficial Owners thereof (as hereinafter defined) in the Financing Payments (as hereafter defined) to be made by the County pursuant to the Financing Agreement (as hereinafter defined). The interest component of the Financing Payments evidenced and represented by the Obligations is payable on June 1, 2013 and semiannually thereafter on June 1 and December 1 of each year to the maturity or earlier prepayment of the Obligations. The principal and interest components of the Financing Payments evidenced and represented by the Obligations will be payable by the County's paying agent, registrar and escrow agent, initially U.S. Bank National Association (the "Escrow Agent"), to DTC which, in turn, will remit such principal and interest components to the DTC participants for subsequent disbursement to the beneficial owners of the Obligations at the address appearing upon the registration books on the 15th day (the "Record Date") of the month preceding a payment date.

MATURITY SCHEDULE – SEE INSIDE COVER

PREPAYMENT — The Obligations are subject to prepayment prior to maturity.

- SECURITY Pursuant to the terms of a financing agreement (the "Financing Agreement") the County's payment obligations (the "Financing Payments") are to be secured by and payable from the general non-restricted revenues of the County and other funds, including but not limited to Vehicle Registration Fees, which may be available for that purpose, including the proceeds of the Financing Agreement and any taxes levied by and for the County within the restrictions of Sections 11 and 11b, Article XI of the Oregon Constitution. The obligation of the County to make payments is a full faith and credit obligation of the County, and is not subject to appropriation. The Beneficial Owners of the Obligations do not have a lien or security interest on the property financed or refinanced with the proceeds of the Financing Agreement. The Obligations do not constitute a debt or indebtedness of the State of Oregon, or any political subdivision thereof other than the County.
- **TAX MATTERS** In the opinion of Hawkins Delafield & Wood LLP, Special Counsel to the County ("Special Counsel"), under existing statutes and court decisions and assuming continuing compliance with certain tax covenants described herein, (i) the portion of the payments made under the Financing Agreement designated and constituting interest received by the holders of the Obligations ("Interest") is excluded from gross income for Federal income tax purposes pursuant to Section 103 of the Internal Revenue Code of 1986, as amended (the "Code"), and (ii) Interest is not treated as a preference item in calculating the alternative minimum tax imposed on individuals and corporations under the Code; such Interest, however, is included in the adjusted current earnings of certain corporations for purposes of calculating the alternative minimum tax imposed on such corporations. In the opinion of Special Counsel, Interest is exempt from State of Oregon personal income tax under existing law. See "Tax Matters" herein.
- **DELIVERY** The Obligations are offered for sale to the original purchaser subject to the final approving legal opinion of Special Counsel. It is expected that the Obligations will be available for delivery to the Escrow Agent for Fast Automated Securities Transfer on behalf of DTC, on the Date of Delivery.

This cover page contains certain information for quick reference only. It is not a summary of the issue. Investors must read the entire Official Statement to obtain information essential to the making of an informed investment decision.

Multnomah County, Oregon Full Faith and Credit Obligations, Series 2012

DATED: Date of Delivery

DUE: June 1, as shown below

MATURITY	Schedule –								
Due		Interest		CUSIP®	Due		Interest		CUSIP [®]
June 1	Amounts	Rates	Yields	625506	June 1	Amounts	Rates	Yields	625506
2014	\$ 4,045,000	3.00%	0.28%	MP2	2024	\$ 6,400,000	5.00%	1.77%	MZ0
2015	4,165,000	4.00	0.45	MQ0	2025	6,720,000	5.00	1.83	NA4
2016	4,330,000	5.00	0.57	MR8	2026	7,055,000	5.00	1.90	NB2
2017	4,550,000	5.00	0.70	MS6	2027	7,410,000	4.00	2.21	NC0
2018	4,775,000	5.00	0.82	MT4	2028	7,705,000	4.00	2.27	ND8
2019	5,015,000	5.00	0.94	MU1	2029	8,015,000	4.00	2.33	NE6
2020	5,265,000	5.00	1.12	MV9	2030	8,335,000	4.00	2.39	NF3
2021	5,530,000	5.00	1.33	MW7	2031	8,665,000	3.00	2.90	NG1
2022	5,805,000	5.00	1.57	MX5	2032	8,925,000	3.00	2.95	NH9
2023	6,095,000	5.00	1.69	MY3	2033	9,195,000	3.00	3.00	NJ5

(1) Preliminary, subject to change.

Certain statements contained in this Official Statement do not reflect historical facts, but are forecasts and "forward-looking statements." No assurance can be given that the future results discussed herein will be achieved, and actual results may differ materially from the forecasts described herein. In this respect, words such as "estimated," "projected," "anticipate," "expect," "intend," "plan," "believe" and similar expressions are intended to identify forward-looking statements. All projections, assumptions and other forward-looking statements are expressly qualified in the entirety by the cautionary statements set forth in this Official Statement.

Certain information contained herein has been obtained from the County and other sources which are believed to be reliable, but the accuracy or completeness of such information is not guaranteed and such information is not to be construed to be a representation of the County, Seattle-Northwest Securities Corporation (the "Financial Advisor"). The Financial Advisor has reviewed the information in this Official Statement in accordance with, and as a part of, its responsibilities to investors under the federal securities laws as applied to the facts and circumstances of this transaction, but the Underwriter does not guarantee the accuracy or completeness of such information. Neither the delivery of this Official Statement nor any sale made hereunder shall, under any circumstances, create any implication that there has been no change in the affairs of the parties referred to above since the date hereof.

The CUSIP® numbers herein are provided by CUSIP Global Services (CGS), which is managed on behalf of the American Bankers Association by Standard and Poor's, a division of The McGraw-Hill Companies, Inc. CUSIP is a registered trademark of the American Bankers Association. CUSIP numbers are provided for convenience of reference only. CUSIP numbers are subject to change. Neither the County nor the Underwriter take any responsibility for the accuracy of such CUSIP numbers.

Web addresses contained in this Official Statement are inactive textual references, not hyperlinks, and any websites, by such reference, are not incorporated herein.

No dealer, broker, salesman or other person has been authorized by the County or the Financial Advisor to give information or to make any representations with respect to the Obligations, other than those contained in this Official Statement, and, if given or made, such other information or representations must not be relied upon as having been authorized by any of the foregoing. This Official Statement does not constitute an offer to sell or the solicitation of an offer to buy, nor shall there be any sale of the Obligations by any person in any jurisdiction in which it is unlawful for such person to make such offer, solicitation or sale.

The prices at which the Obligations are offered to the public by the Purchaser (and the yields resulting therefrom) may vary from the initial public offering prices appearing on this inside cover page hereof. In addition, the Purchaser may allow concessions or discounts from such initial public offering prices to dealers and others. In connection with the offering of the Obligations, the Purchaser may effect transactions that stabilize or maintain the market price of the Obligations at a level above that which might otherwise prevail in the open market. Such stabilizing, if commenced, may be discontinued at any time.

Multnomah County 501 SE Hawthorne Blvd., Suite 531 Portland, Oregon 97214-3501 (503) 988-3312

Board of Commissioners

Jeff Cogen Deborah Kafoury Loretta Smith Judy Shiprack Diane McKeel Chair Commissioner, District 1 Commissioner, District 2 Commissioner, District 3 Commissioner, District 4

Administrative Staff

Mark Campbell Joanne Fuller Karyne Kieta Chief Financial Officer Chief Operating Officer and Director of County Management Deputy Director of County Management and Budget Officer

Special Counsel

Hawkins Delafield & Wood LLP Portland, Oregon (503) 402-1320

Financial Advisor

Seattle-Northwest Securities Corporation Portland, Oregon (503) 275-8300

Escrow Agent

U.S. Bank National Association Portland, Oregon (503) 275-5713 [this page intentionally left blank]

Table of Contents

	Page
Description of the Obligations	1
Financing Amount, Date, Interest Rates and Maturities	1
Disbursement Features	1
Prepayment Provisions Events of Default	2
Events of Default	
Remedies	
Authorization for Issuance	
Purpose and Use of Proceeds	
Purpose Sources and Uses of Funds	
Security for the Obligations	
General	
Ratings	5
Bonded Indebtedness	
Debt Limitation	5
Outstanding Long-Term Debt	7
Interim Financing	
Projected Debt Service Requirements	
Summary of Overlapping Debt	9
Debt Ratios	10
Debt Payment Record	10
Future Financings	10
Revenue Sources	10
County Funding	10
Vehicle Registration Fee	10
Grants and Contributions	
Property Taxes	
Taxable Property Values	
Fiscal Year 2012 Representative Levy Rate Tax Collection Record ⁽¹⁾	
Tax Collection Record ⁽¹⁾	
Major Taxpayers Strategic Investments Program	
Other Taxes	
Local Government Fees	
State of Oregon Funding	
Federal Funding	
State Reserve Funds	
The County	
General Description	
Component Units	17
Key Administrative Officials	
Staff	18
Financial Factors	
Financial Reporting and Accounting Policies	
Auditing	
Governmental Activities - Statement of Net Assets	
Governmental Activities - Statement of Revenues, Expenses and Changes in Net Assets	
General Fund Balance Sheet	
General Fund Statement of Revenues, Expenditures and Changes in Fund Balance	
Budgetary Process	
General Fund Adopted Budget	
Investments	
Pension System Other Postemployment Benefits	
Risk Management	
Demographic Information	
The Initiative and Referendum Process	
Initiative Process	
Home Rule Charter	
Legal Matters and Litigation	
Legal Matters	
Litigation	

Table of Contents, Continued

	Page
Tax Matters	
Opinion of Special Counsel	
Certain Ongoing Federal Tax Requirements and Covenants	
Certain Collateral Federal Tax Consequences	
Original Issue Discount Bond Premium	
Bond Premium	
Information Reporting and Backup Withholding	
Miscellaneous Continuing Disclosure Financial Advisor	
Continuing Disclosure	
Financial Advisor	
Purchaser of the Obligations	
Purchaser of the Obligations Certificate with Respect to Official Statement	40
Appendices:	
Form of Special Counsel Opinion Financial Statements	Appendix A
Financial Statements	Appendix B
Book-Entry Only System	Appendix C
Form of Continuing Disclosure Certificate	Appendix D
Form of Financing Agreement and Form of Escrow Agreement	Appendix E

OFFICIAL STATEMENT Multnomah County, Oregon \$128,000,000 Full Faith and Credit Obligations, Series 2012

Multnomah County, Oregon (the "County"), a municipal corporation duly organized and existing under and by virtue of the laws of the State of Oregon (the "State") furnishes this Official Statement in connection with the offering of \$128,000,000 aggregate principal amount of Full Faith and Credit Obligations, Series 2012 (the "Obligations"), dated the Date of Delivery. This Official Statement, which includes the cover page, inside cover page and appendices, provides information concerning the County and the Obligations.

The information set forth herein has been obtained from the County and other sources that are believed to be reliable. Seattle-Northwest Securities Corporation (the "Financial Advisor") has relied on the County with respect to the accuracy and sufficiency of such information and such information is not to be construed as a representation, warranty or guarantee by the Financial Advisor. So far as any statement herein includes matters of opinion, or estimates of future expenses and income, whether or not expressly so stated, they are intended merely as such and not as representations of fact.

Capitalized terms used and not defined herein shall have the meanings assigned to such terms in "Appendix E—Form of Financing Agreement and Form of Financing Agreement," which is attached hereto and incorporated by reference herein.

Description of the Obligations

The Obligations evidence and represent undivided proportionate interests of the Beneficial Owners thereof in payments (the "Financing Payments") to be made by the County pursuant to the Financing Agreement dated as of the Date of Delivery (the "Financing Agreement"), between the County and U.S. Bank National Association, as Escrow Agent, registrar and paying agent (the "Escrow Agent"). The Obligations are executed and delivered pursuant to an escrow agreement (the "Escrow Agreement") dated as of the Date of Delivery, between the County and the Escrow Agent.

Financing Amount, Date, Interest Rates and Maturities

The sum of the principal components of the Financing Payments evidenced and represented by the Obligations will be issued in the aggregate principal amount posted on the cover of this Official Statement and will be dated and bear interest from the Date of Delivery. The principal components of the Financing Payments will mature on the dates and in the amounts set forth on the inside cover of this Official Statement. The interest components of the Financing Payments ("Interest") is payable semiannually on June 1 and December 1 of each year, commencing June 1, 2013, until the maturity or earlier prepayment of the Obligations and will be computed on the basis of a 360-day year consisting of twelve 30-day months.

Disbursement Features

Financing Payments. The Financing Payments will be payable by the Escrow Agent to the Depository Trust Company ("DTC"), which, in turn, is obligated to remit such principal and interest components to its participants ("DTC Participants") for subsequent disbursement to the persons in whose names such Obligations are registered (the "Beneficial Owners") as further described in Appendix C attached hereto.

Book-Entry System. The Obligations will be issued in fully registered form and, when issued, will be registered in the name of Cede & Co. as owner and as nominee for The Depository Trust Company, New York, New York ("DTC"). DTC will act as securities depository for the Obligations. Individual purchases and sales of the Obligations may be made in book-entry form only in minimum denominations of \$5,000 within a single

maturity and integral multiples thereof. Purchasers will not receive certificates representing their interest in the Obligations. See "Appendix C – Book Entry Only System" for additional information.

Procedure in the Event of Revisions of Book-Entry Transfer System. If DTC resigns as the securities depository and the County is unable to retain a qualified successor to DTC, or the County has determined that it is in the best interest of the County not to continue the book-entry system of transfer or that interests of the Beneficial Owners of the Obligations might be adversely affected if the book-entry system of transfer is continued, the County will cause the Escrow Agent to authenticate and deliver to the Beneficial Owners of the Obligations or their nominees, replacement Obligations in fully registered form, in the denomination of \$5,000 or any integral multiple thereof within a maturity. Thereafter, the principal components of the Financing Payments evidenced and represented by the Obligations will be payable upon due presentment and surrender of such Obligations at the principal office of the Escrow Agent; the interest components of the Financing Payments evidenced and represented by the Obligations will be mailed or caused to be delivered to the Beneficial Owners, at the addresses appearing upon the registration books on the 15th day of the month preceding a payment date (the "Record Date"), and the Obligations will be transferable as provided in the Escrow Agreement.

Prepayment Provisions

Optional prepayment. The Obligations maturing in years 2014 through 2022, inclusive, are not subject to optional prepayment prior to maturity. The Obligations maturing on June 1, 2023 and on any date thereafter are subject to prepayment at the option of the County prior to their stated maturity dates at any time on or after June 1, 2022, as a whole or in part, and if in part, with maturities to be selected by the County at a price of par, plus accrued interest, if any, to the date of prepayment. A Term Bond subject to optional prepayment and redeemed in part will have the principal amount within the respective mandatory prepayment dates selected by the County. Official written notice of redemption shall be provided by the County to Escrow Agent 35 days in advance of chosen redemption date.

For as long as the Obligations are in book-entry only form, if fewer than all of the Obligations of a maturity are called for prepayment, the selection of Obligations within a maturity to be redeemed shall be made by DTC in accordance with its operational procedures then in effect. See Appendix C attached hereto. If the Obligations are no longer held in book-entry only form, then the Escrow Agent would select Obligations for prepayment by lot.

Notice of prepayment (Book-Entry). So long as the Obligations are in book-entry only form, the Escrow Agent shall notify DTC of an early prepayment no fewer than 20 calendar days nor more than 60 calendar days prior to the date fixed for prepayment, and shall provide such information as required by a letter of representation submitted to DTC in connection with the issuance of the Obligations. The County reserves the right to rescind any prepayment notice as allowed in the Resolution.

Notice of prepayment (No Book-Entry). During any period in which the Obligations are not in book-entry only form, unless waived by any Owner of the Obligations (as defined herein) to be redeemed, official notice of any prepayment of Obligations shall be given by the Escrow Agent on behalf of the County by mailing a copy of an official prepayment notice by first class mail, postage prepaid, no fewer than 30 calendar days nor more than 60 calendar days prior to the date fixed for prepayment, to the Owners of the Obligations to be redeemed at the address shown on the bond register or at such other address as is furnished in writing by such Owner to the Escrow Agent. The County reserves the right to rescind any prepayment notice as allowed in the Resolution.

Conditional Notice. Any notice of optional redemption to the Bond Registrar or to the Bondowners may state that the optional redemption is conditional upon receipt by the Bond Registrar of moneys sufficient to pay the redemption price of such Obligations or upon the satisfaction of any other condition, and/or that such notice may be rescinded upon the occurrence of any other event, and any conditional notice so given may be rescinded at any time before payment of such redemption price if any such condition so specified is not satisfied or if any such other event occurs. Notice of such rescission or of the failure of any such condition shall be given by the Registrar to affected Bondowners of Obligations as promptly as practicable upon the failure of such condition or the occurrence of such other event.

Events of Default

The occurrence of one or more of the following shall constitute an Event of Default under the Agreements:

- a. Failure by the County to pay the Financing Payments, when due;
- b. Failure by the County to comply with any other covenant, condition or agreement of the County under the Agreements for a period of sixty (60) days after written notice from the Escrow Agent absent an extension of time not to exceed 180 days from date of notice of default by the Escrow Agent; or
- c. The commencement by the County of a voluntary case under any applicable bankruptcy, insolvency or other similar law now or hereafter in effect or an assignment by the County for the benefit of its creditors, or the entry by the County for the benefit of its creditors, or the entry by the County into an agreement of composition with creditors or the taking of any action by the County in furtherance of any of the foregoing.
- d. Any statement, representation or warranty made by the County in or pursuant to the Financing Agreement or Escrow Agent shall have proven to be false, incorrect, misleading or breached n any material respect on the date when made.

Remedies

Upon the occurrence and continuance of any Event of Default, the Escrow Agent may proceed, and upon written request the Owners of fifty-one (51%) percent or more of the principal amount of Obligations then Outstanding may take whatever action may appear necessary or desirable to enforce the Financing Agreement or to protect any of the rights vested in the Escrow Agent or the Owners of Obligations by the Escrow Agreement or by the Obligations, either at law or in equity or in bankruptcy or otherwise, whether for the specific enforcement of any covenant or agreement contained in the Escrow Agreement or in aid of the exercise of any power granted in the Escrow Agent or for the enforcement of any other legal or equitable right vested in the Escrow Agent by the Escrow Agreement or by law. Provided, however, that upon an event of default the Escrow Agent will not have the right to declare the unpaid principal components of the financing payments immediately due and payable.

Authorization for Issuance

The County is authorized pursuant to the Constitution and laws of the State, namely, Oregon Revised Statutes ("ORS") Section 271.390, to enter into financing agreements, lease-purchase agreements or other contracts of purchase to finance or refinance real or personal property and to authorize certificates of participation in the payment obligations of the County under such financing agreements, lease-purchase agreements or other contracts of contracts of purchase.

The Obligations are being issued pursuant to Resolution No. 2012-178 (the "Resolution") adopted by the County's Board of Commissioners (the "Board") on October 18, 2012 that authorized the County to enter into the Financing Agreement, Escrow Agreement and a purchase agreement for the execution and delivery of the Obligations. Such execution and delivery of the Obligations does not require a vote of the people.

Pursuant to the Resolution, the County has pledged to use all of its general non-restricted revenues and other funds which may be available for that purpose, including any taxes levied within the restrictions of Sections 11 and 11b, Article XI of the Constitution of the State of Oregon ("Article XI, Sections 11 and 11b") to generate funds sufficient to make all Financing Payments.

Purpose and Use of Proceeds

Purpose

The proceeds from the sale of the Obligations will be used to finance and refinance construction of the Sellwood Bridge and to pay the costs of issuance of the Obligations (the "Project").

The Sellwood Bridge is one of six bridges owned by Multnomah County that cross the Willamette River. It is the furthest south of the six bridges and serves as a primary river crossing for southeast and southwest Portland and the southern metropolitan cities of Milwaukie, Lake Oswego, West Linn and Oregon City. Originally constructed in 1925, the bridge has many deficiencies and is not suitable for the volume of traffic that crosses it daily. In 2004 the County placed weight restrictions on the bridge that preclude large trucks and buses from using it.

Replacement of the Sellwood Bridge has been a top transportation priority of the County for several years. In 2006 the County undertook a planning effort to evaluate various options, develop alternatives, and identify funding sources. In 2009 the Legislative Assembly authorized the County to impose a \$19 annual vehicle registration fee (the "Vehicle Registration Fee") on County residents that can be used solely to fund replacement of the Sellwood Bridge (see "Revenue Sources – Vehicle Registration Fee").

The Obligations will support construction of a new Sellwood Bridge along with upgrades to the east and west end approaches. A portion of the proceeds will finance the realignment of the bridge with Oregon Highway 43 and payoff of the existing line of credit which financed Project planning and design, and early construction.

Sources and Uses of Funds

The proceeds of the Obligations will be applied as follows:

Sources of Funds	
Par Amount of Obligations	\$ 128,000,000
Original Issue Premium	21,112,818
Total Sources of Funds	\$ 149,112,818
Uses of Funds	
Project Requirements	\$ 148,218,630
Underwriting and Issuance Costs	294,188
Total Uses of Funds	\$ 149,112,818

Sources and Uses of Funds

Security for the Obligations

General

The Obligations evidence and represent undivided proportionate ownership interests in the installment payments of principal and interest due (the "Financing Payments") from the County under the Financing Agreement. Under the Financing Agreement, the Financing Payments are secured by and payable from the County's general non-restricted revenues and other funds that may be available for that purpose. The obligation to pay the Financing Payments is a full faith and credit obligation of the County.

In the Resolution, the County has covenanted that the Financing Payments are payable from the general nonrestricted revenues of the County and other funds, including but not limited to Vehicle Registration Fees, which may be lawfully available for that purpose, including any taxes levied within the restrictions of Sections 11 and 11b, Article XI of the Constitution of the State of Oregon.

The County has covenanted to budget and appropriate in each Fiscal Year, in accordance with the law, sums sufficient to pay when due the Financing Payments and other amounts due under the Financing Agreement.

The Financing Agreement is not a general obligation of the County, the State of Oregon or any other political subdivision or municipal corporation. The Obligations are secured solely by the Financing Payments and any sums realized in connection with the remedies available upon the occurrence of an event of default all as provided in the Financing Agreement.

THE OBLIGATION OF THE COUNTY TO MAKE THE FINANCING PAYMENTS AND ADDITIONAL CHARGES IS ABSOLUTE AND UNCONDITIONAL, AND SHALL NOT BE SUBJECT TO ANNUAL APPROPRIATION. THE REGISTERED OWNERS OF THE OBLIGATIONS DO NOT HAVE A LIEN OR SECURITY INTEREST IN THE PROJECT FINANCED WITH THE PROCEEDS OF THE OBLIGATIONS.

The County's obligation to make Financing Payments and Additional Charges is not subject to any of the following:

- (1) any setoff, counterclaim, recoupment, defense or other right which the County may have against the Escrow Agent, any contractor or anyone else for any reason whatsoever;
- (2) any insolvency, bankruptcy, reorganization or similar proceedings by the County;
- (3) abatement through damage, destruction or nonavailability of the Project; or
- (4) any other event or circumstance whatsoever, whether or not similar to any of the foregoing.

The County's obligation to make Financing Payments is binding for the term of the Financing Agreement.

Each Obligation owner is entitled proportionately to the principal component of Financing Payments due on the payment date, which is the same as the maturity date of the Obligations. In addition, each Obligation owner is entitled proportionately to receipt of an amount of the interest component of Financing Payments on each payment date attributable to the interest accruing on the principal component attributable to such Obligations at the interest rate set forth for said principal component.

Ratings

As noted on the cover page of this Official Statement, Moody's Investors Service and Standard & Poor's Ratings Services, a Division of The McGraw-Hill Companies, have assigned their underlying ratings of "Aa1" and "AA," respectively, to the Obligations. The ratings reflect only the views of each rating agency and an explanation of the significance of the ratings may be obtained from the rating agency. There is no assurance that the ratings will be retained for any given period of time or that the ratings will not be revised downward or withdrawn entirely by the rating agency if, in its judgment, circumstances so warrant. Any such downward revision or withdrawal of the ratings will be likely to have an adverse effect on the market price of the Obligations.

Bonded Indebtedness

Debt Limitation

General Obligation Bonds. ORS 287A.100 establishes a limit on bonded indebtedness for counties. Counties may issue an aggregate principal amount up to two percent of the Real Market Value of all taxable properties within the county. **The Obligations are not general obligation bonds and are not subject to this debt limitation, as shown below.**

Debt Capacity								
Real Market Value (Fiscal Year 2	2013) ⁽¹⁾ :	\$ 93,7	35,42	20,370				
	Debt Limit (% of RMV)	Total Debt Capacity		outstanding ebt Subject to Limit	Remaining Legal Capacity	Percent of Capacity Issued		
General Obligation Bonds ⁽²⁾	2.0%	\$ 1,874,708,407	\$	24,935,000	\$ 1,849,773,407	1.33%		
Limited Tax Pension Bonds (3)	5.0%	4,686,771,019		131,513,160	4,555,257,858	2.81%		
Limited Tax Debt ⁽⁴⁾	1.0%	937,354,204		189,254,000	748,100,204	20.19%		

Multnomah County Debt Capacity

(1) The County's fiscal year commences July 1 and ends on June 30 of the following year (the "Fiscal Year"). *Source: Multnomah County Department of Assessment and Taxation.*

(2) Represents voter-approved, unlimited-tax general obligations of the County.

(3) Includes the County's pension bonds.

(4) Includes the County's outstanding full faith and credit obligations, capital leases, and the Obligations.

Source: Multnomah County Audited Financial Reports for the Fiscal Year Ended June 30, 2011, and this Obligation issue.

Full Faith and Credit Obligations. School districts, education service districts, community colleges and local governments may pledge their full faith and credit for "limited tax bonded indebtedness" which includes "full faith and credit obligations." A county may not have limited tax bonded indebtedness outstanding in an amount that exceeds one percent of the Real Market Value of all taxable properties within the county. Limited tax bonded indebtedness can take the form of full faith and credit obligations, bonds, certificates of participation, notes or capital leases. Collection of property taxes to pay principal and interest on such limited-tax debt is subject to the limitations of Article XI, Sections 11 and 11b. The Obligations are full faith and credit obligations subject to this limit.

Pension Bonds. ORS 238.694 authorizes counties to issue full faith and credit obligations to finance pension liabilities in an amount that does not exceed five percent of the Real Market Value of all taxable property in the county. Pension bonds are not general obligations as defined under State law and the County is not authorized to levy additional taxes to make pension bond payments. **The Obligations are not pension bonds.**

Revenue Bonds. The County may issue revenue bonds for any public purpose, which are secured by revenues pursuant to ORS 287A.150. The Obligations are not revenue bonds.

Outstanding Long-Term Debt

	Date of Date of		Amount	Amount		
Governmental Activities	Issue	Maturity	Issued	Outstanding		
General Obligation Bonds:						
Series 2010 Refunding Bonds	03/31/10	10/01/16	\$ 45,175,000	\$ 24,935,000		
Full Faith and Credit Obligations:						
Series 2003 Obligations	05/01/03	07/01/13	9,615,000	1,100,000		
Series 2004 Obligations	10/01/04	08/01/19	54,235,000	36,545,000		
Series 2010A Obligations	03/31/10	06/01/17	9,800,000	7,125,000		
Series 2010B Obligations	12/14/10	06/01/30	15,000,000	15,000,000		
Series 2012 Obligations ⁽¹⁾	12/13/12	06/01/33	128,000,000	128,000,000		
Total Full Faith and Credit Obligations				187,770,000		
Limited-Tax Pension Obligation Bonds:						
Series 1999	12/01/99	06/01/30	184,548,160	131,513,160		
Capital Leases:						
Sellwood Library	01/15/02	12/31/32	1,093,000	991,000		
Sheriff's Office Warehouse	07/01/10	06/30/16	815,000	493,000		
Total Capital Leases				1,484,000		
Total Long-Term Debt				\$ 345,702,160		

(1) This issue.

Source: Multnomah County Audited Financial Reports for the Fiscal Year Ended June 30, 2011.

Interim Financing

In December 2011 the County entered in to a \$50 million line of credit agreement to finance interim costs associated with the Sellwood Bridge Project (the "2011 Line of Credit"). The 2011 Line of Credit matures on December 14, 2012. The County has drawn \$40 million on the 2011 Line of Credit and intends to pay this amount off with the proceeds of the Obligations.

Fiscal	Outstanding	Obligations	2012 Ob	2012 Obligations				
Year	Principal	Interest	Principal	Interest	Debt Service			
2013	\$ 8,445,000	\$ 2,875,750	\$ 0	\$ 2,532,647	\$ 13,853,397			
2014	8,460,000	2,500,688	4,045,000	5,427,100	20,432,788			
2015	7,605,000	2,137,213	4,165,000	5,305,750	19,212,963			
2016	6,050,000	1,827,875	4,330,000	5,139,150	17,347,025			
2017	6,295,000	1,552,013	4,550,000	4,922,650	17,319,663			
2018	5,055,000	1,273,475	4,775,000	4,695,150	15,798,625			
2019	4,845,000	1,050,725	5,015,000	4,456,400	15,367,125			
2020	5,085,000	827,300	5,265,000	4,205,650	15,382,950			
2021	1,350,000	712,888	5,530,000	3,942,400	11,535,288			
2022	1,380,000	658,888	5,805,000	3,665,900	11,509,788			
2023	1,410,000	600,238	6,095,000	3,375,650	11,480,888			
2024	1,440,000	536,788	6,400,000	3,070,900	11,447,688			
2025	1,475,000	470,548	6,720,000	2,750,900	11,416,448			
2026	1,510,000	401,223	7,055,000	2,414,900	11,381,123			
2027	1,545,000	324,968	7,410,000	2,062,150	11,342,118			
2028	1,585,000	246,945	7,705,000	1,765,750	11,302,695			
2029	1,630,000	166,903	8,015,000	1,457,550	11,269,453			
2030	1,675,000	84,588	8,335,000	1,136,950	11,231,538			
2031	0	0	8,665,000	803,550	9,468,550			
2032	0	0	8,925,000	543,600	9,468,600			
2033	0	0	9,195,000	275,850	9,470,850			
	\$ 66,840,000	\$ 18,249,010	\$ 128,000,000	\$ 63,950,547	\$ 277,039,557			

Full Faith and Credit Obligations Projected Debt Service Requirements

Summary of Overlapping Debt (As of September 17, 2012)

Real Market		Percent		G	ross Direct	Net Direct	
Overlapping Issuer Name		Value	Overlappin	g		Debt ⁽¹⁾	Debt ⁽²⁾
City of Fairview	\$	759,067,236	100.00	%	\$	485,000	\$ 0
City of Gresham	8,	424,473,698	100.00	%		54,958,202	20,981,202
City of Troutdale	1,	372,005,791	100.00	%		14,165,000	14,165,000
Lusted Water District		129,843,641	100.00	%		875,000	875,000
Multnomah Cty Drainage District 1		194,734,784	100.00	%		3,150,000	125,000
Multnomah Cty SD 3 (Parkrose)	4,	657,458,024	100.00	%		62,475,000	62,475,000
Multnomah Cty SD 39 (Corbett)		30,758,844	100.00	%		2,550,000	2,550,000
Multnomah Cty SD 40 (David Douglas)	4,	155,074,974	100.00	%		109,858,481	109,858,481
Multnomah Cty SD 7 (Reynolds)	6,	461,332,922	100.00	%		141,758,579	141,758,579
Rockwood Water PUD	4,	081,340,033	100.00	%		6,145,000	0
City of Portland	81,	911,043,430	99.65	%		682,844,546	148,879,594
Multnomah Cty SD 1J (Portland)	71,	565,796,882	99.38	%		457,598,463	457,598,463
Multnomah ESD	97,	184,919,419	98.25	%		34,135,503	0
Sauvie Island Volunteer RFPD 30J		179,783,313	96.29	%		86,661	86,661
Multnomah Cty SD 51J (Riverdale)		721,576,844	95.09	%		26,366,255	26,366,255
Multnomah Cty SD 28J (Centennial)	2,	632,777,596	92.93	%		30,495,843	30,495,843
Multnomah Cty SD 10J (Gresham-Barlow)	6,	557,195,060	84.15	%		82,161,735	82,161,735
Mt Hood Community College	28,	378,871,776	83.47	%		57,386,623	18,638,159
Metro	188,	213,817,015	50.56	%		158,169,088	133,877,969
Portland Community College	151,	131,432,801	47.92	%		173,969,857	90,175,442
Port of Portland	206,	003,917,447	46.66	%		32,335,435	0
Columbia Cty SD 1J (Scappoose)	1,	705,864,901	26.85	%		8,655,109	8,655,109
City of Lake Oswego	7,	677,304,835	5.70	%		8,055,665	2,009,227
Tualatin Valley Fire & Rescue District	55,	724,813,188	1.70	%		1,062,865	807,655
City of Milwaukie	2,	023,326,169	0.89	%		36,806	0
Northwest Regional ESD	82,	595,259,515	0.74	%		42,947	0
Washington Cty SD 48J (Beaverton)	30,	166,591,572	0.49	%		2,466,899	2,466,899
Clackamas Cty SD 7J (Lake Oswego)	8,	387,014,112	0.32	%		358,237	358,237
Clackamas Cty RFPD 1	18,	283,729,929	0.20	%		45,249	5,390
Clackamas Cty ESD	44,	081,280,604	0.06	%		17,010	1,290
Washington Cty SD 1J (Hillsboro)	14,	168,928,250	0.01	% _		16,420	 16,420
				=	\$ 2	2,152,727,478	\$ 1,355,388,610

(1) Gross Direct Debt includes all unlimited (general obligation bonds) and limited (full faith and credit obligations) tax supported debt. Limited tax pension obligations are included.

(2) Net Debt is Gross Direct Debt less self-supporting limited and unlimited tax supported debt.

Source: Debt Management Division, The Office of the State Treasurer.

Debt Ratios

The following table presents information regarding the County's Direct Debt, including the Obligations, and the estimated portion of the debt of overlapping taxing districts allocated to the County's property owners.

Debt Ratios						
Real Market Value (Fiscal Year 2013)	\$ 9	93,735,420,370				
Estimated Population		741,925				
Per Capita Real Market Value	\$	126,341				
Gross Direct Net Direct						
Debt Information		Debt ⁽¹⁾		Debt ⁽²⁾		
County Direct Debt	\$	345,702,160	\$	345,702,160		
Overlapping Direct Debt		2,152,727,478		1,355,388,610		
Total Direct Debt	\$	2,498,429,638	\$	1,701,090,770		
Bonded Debt Ratios						
County Direct Debt to Real Market Value		0.37%		0.37%		
Total Direct Debt to Real Market Value		2.67%		1.81%		
Per Capita County Direct Debt	\$	466	\$	466		
Per Capita Total Direct Debt	\$	3,367	\$	2,293		

(1) Gross Direct Debt includes all unlimited (general obligation bonds) and limited (full faith and credit obligations) tax supported debt.

(2) Net Debt is Gross Direct Debt less self-supporting limited and unlimited tax supported debt.

Sources: Multnomah County Department of Assessment and Taxation, Debt Management Division, The Office of the State Treasurer as of September 17, 2012, Multnomah County, and this bond issue.

Debt Payment Record

The County has promptly met principal and interest payments on outstanding bonds and other indebtedness in the past ten years when due. Additionally, no refunding bonds have been issued for the purpose of preventing an impending default.

Future Financings

Capital Projects. Other than the Obligations, the County has no authorized but unissued bonds outstanding, nor does it anticipate issuing additional long-term debt within calendar year 2012.

Short-term Notes. The County does not anticipate issuing short-term debt within calendar year 2012.

Revenue Sources

County Funding

The County derives revenue from three primary sources: grants and contributions, ad valorem property taxes, and charges for services. The following section summarizes certain of the major revenue sources of the County.

Vehicle Registration Fee

House Bill 2001 approved by the Legislative Assembly in its 2009 Session authorized a county with a population of more than 350,000 to enact a vehicle registration fee. The fee is to be used exclusively for the design and construction of a bridge and its approach that crosses the Willamette River in the City of Portland.

The Board enacted Ordinance 1151 on January 7, 2010 with an effective date of September 1, 2010, establishing the County's vehicle registration fee at a rate of \$19 per year for all types of vehicles with the exception of

trailers. As required by House Bill 2001, the County entered into an intergovernmental agreement with the Oregon Department of Motor Vehicles to collect the fee.

Vehicle Registration Fee collections were \$8.2 million in Fiscal Year 2011 and \$10.9 million in Fiscal Year 2012.

Grants and Contributions

Operating grants and contributions represented approximately 37 percent of the County's total governmental activities revenues in Fiscal Year 2011. Grants and contributions are generally dedicated to specific purposes.

Property Taxes

Most local governments, school districts, education service districts and community college districts ("local governments") have permanent authority to levy property taxes for operations ("Permanent Rates") up to a maximum rate (the "Operating Tax Rate Limit"). Local governments that have never levied property taxes may request that the voters approve a new Operating Tax Rate Limit.

Local governments may not increase their Operating Tax Rate Limits; rather they may only request that voters approve limited term levies for operations or capital expenditures ("Local Option Levies") or levies to repay general obligation bonded indebtedness ("General Obligation Bond Levies").

Local Option Levies that fund operating expenses are limited to five years, and Local Option Levies that are dedicated to capital expenditures are limited to ten years.

The County currently has Local Option Levies to fund library operations and the Oregon Historical Society. The library operations levy of \$0.89 per 1,000 of assessed value was first approved by County voters in November 2006, expiring in Fiscal Year 2012. County voters reapproved the library local option levy at the same rate at the May 15, 2012 election. The levy will expire in Fiscal Year 2015. In Fiscal Year 2011 the levy generated \$37.4 million. The Oregon Historical Society operations levy of \$0.05 per 1,000 of assessed value was approved by County voters in November 2010. Collections of the five year levy began in Fiscal Year 2012.

Local governments impose property taxes by certifying their levies to the county assessor of the county in which the local government is located. Property taxes ordinarily can only be levied once each Fiscal Year. The local government ordinarily must notify the county assessor of its levies by July 15.

Valuation of Property – Real Market Value. "Real Market Value" is the minimum amount in cash which could reasonably be expected by an informed seller acting without compulsion, from an informed buyer acting without compulsion, in an "arms-length" transaction during the period for which the property is taxed.

Property subject to taxation includes all privately owned real property (land, buildings and improvements) and personal property (machinery, office furniture and equipment) for non-residential taxpayers. There is no property tax on household furnishings (exempt since 1913), personal belongings, automobiles (exempt since 1920), crops, orchards, business inventories or intangible property such as stocks, bonds or bank accounts, except for centrally assessed utilities, for which intangible personal property is subject to taxation.

Property used for charitable, religious, fraternal and governmental purposes is exempt from taxation. Special assessments that provide a reduction in the taxable Real Market Value may be granted (upon application) for veterans' homesteads, farm and forest land, open space and historic buildings. The Real Market Value of specially assessed properties is often called the "Taxable Real Market Value" or "Measure 5 Real Market Value." The assessment roll, a listing of all taxable property, is prepared as of January 1 of each year.

Valuation of Property – Assessed Value. Property taxes are imposed on the assessed value of property. The assessed value of each parcel cannot exceed its Taxable Real Market Value, and ordinarily is less than its Taxable Real Market Value. The assessed value of property was initially established in 1997 as a result of a constitutional amendment. That amendment (now Article XI, Section 11, often called "Measure 50") assigned each property a value and limited increases in that assessed value to three percent per year, unless the property

is improved, rezoned, subdivided, or ceases to qualify for exemption. When property is newly constructed or reassessed because it is improved, rezoned, subdivided, or ceases to qualify for exemption, it is assigned an assessed value that is comparable to the assessed value of similar property.

The Oregon Department of Revenue ("ODR") appraises and establishes values for utility property, forestland and most large industrial property for county tax rolls. It collects taxes on harvested timber for distribution to schools, county taxing districts, and State programs related to timber. Certain properties, such as utilities, are valued on the unitary valuation approach. Under the unitary valuation approach, the taxpaying entity's operating system is defined and a value is assigned for the operating unit using the market value approach (cost, market value and income appraisals). Values are then allocated to the entities' operations in Oregon, and then to each county the entity operates in and finally to site locations.

Generally speaking, industrial properties are valued using an income approach, but ODR may apply additions or retirements to the property value through a cost of materials approach. Under the income and cost of materials approaches, property values fluctuate from year-to-year.

Tax Rate Limitation – Measure 5. A tax rate limitation was established in 1990 as the result of a constitutional amendment. That amendment (now Article XI, Section 11b, often called "Measure 5") separates property taxes into two categories: one to fund the public school system (kindergarten through grade twelve school districts, education service districts and community college districts, collectively, "Education Taxes") and one to fund government operations other than the public school system ("General Government Taxes"). Education Taxes are limited to \$5 per \$1,000 and General Government taxes are limited to \$10 per \$1,000 of the Taxable Real Market Value of property (the "Measure 5 Limits"). If the taxes on a property exceed the Measure 5 Limit for Education or General Government, then tax rates are compressed to the Measure 5 Limit. Local Option Levy rates compress to zero before there is any compression of Permanent Rates. In Fiscal Year 2012, there was \$9,872,029.68 of compression of the County's Permanent Rate due to the tax rate limitation.

Taxes imposed to pay the principal and interest on the following bonded indebtedness are not subject to Measure 5 Limits: (1) bonded indebtedness authorized by a specific provision of the Oregon Constitution; and (2) general obligation bonded indebtedness incurred for capital costs approved by the electors of the issuer and bonds issued to refund such bonds. **Property taxes imposed to pay the principal of and interest on the Obligations are subject to the limitations of Article XI, Sections 11 and 11b.**

In 2007 the Oregon Supreme Court determined that taxes levied by general purpose governments (such as cities and counties) may be subject to the \$5 per \$1,000 limit if those taxes are used for educational services provided by public schools.

Property Tax Collections. Each county assessor is required to deliver the tax roll to the county tax collector in sufficient time to mail tax statements on or before October 25 each year. All tax levy revenues collected by a county for all taxing districts within the county are required to be placed in an unsegregated pool, and each taxing district shares in the pool in the same proportion as its levy bears to the total of all taxes levied by all taxing districts within the county. As a result, the tax collection record of each taxing district is a *pro-rata* share of the total tax collection record of all taxing districts within the county districts within the county combined.

Under the partial payment schedule, taxes are payable in three equal installments on the 15th of November, February and May of the same Fiscal Year. The method of giving notice of taxes due, the county treasurer's account for the money collected, the division of the taxes among the various taxing districts, notices of delinquency, and collection procedures are all specified by detailed statutes. The lien for property taxes is prior to all other liens or encumbrances of any kind on real or personal property subject to taxation. By law, a county may not commence foreclosure of a tax lien on real property until three years have passed since the first delinquency.

A Senior Citizen Property Tax Deferral Program (1963) allows certain homeowners to defer taxes until death or sale of the home. A similar program is offered for Disability Tax Deferral (2001), which does not have an age limitation.

The following tables represent historical tax information for the County.

Fiscal Year	Real Market Value ⁽¹⁾	Total Assessed Valuation	Urban Renewal Excess	AV Used to Calculate Rates ⁽²⁾
2013	\$ 93,735,420,370	\$ 64,001,093,024	\$ 5,323,183,349	\$ 58,677,909,675
2012	95,354,431,618	62,692,645,695	5,151,161,165	57,541,484,530
2011	101,559,353,188	61,027,180,083	5,039,772,399	55,987,407,684
2010	105,028,015,063	59,301,125,312	4,751,822,133	54,549,303,179
2009	107,381,958,130	56,959,073,565	4,144,208,538	52,814,865,027
2008	100,302,763,266	54,303,309,732	3,631,631,788	50,671,677,944
2007	87,057,725,859	51,433,028,145	3,206,806,710	48,226,221,435

Taxable Property Values

(1) Value represents the Real Market Value of taxable properties, including the reduction in Real Market Value of specially assessed properties such as farm and forestland. This value is also commonly referred to as the Measure 5 Real Market Value by county assessors.

(2) Assessed value of property in the County on which the permanent rate is applied to derive *ad valorem* property taxes, excluding urban renewal and any other offsets.

Source: Multnomah County Department of Assessment and Taxation.

The following table presents the Fiscal Year 2012 tax rates for the County and other taxing jurisdictions within the County. The County's Operating Tax Rate Limit is \$4.3434 per \$1,000 of assessed property value. The Operating Tax Rate Limit was calculated in conjunction with the implementation of Measure 50 in 1997. The Permanent Rates shown in the following table are the rates that are actually applied to the assessed value of the taxing district. The Permanent Rates may be different from the Operating Tax Rate Limit of the taxing district due to the decision by the taxing district to levy less than its Operating Tax Rate Limit.

General Government	Bill	ling Rate	S	nd Levy or UR pecial Rate	(Local Option Rate ⁽¹⁾	nsolidate d Rate	Port Con	n Renewal ion of the solidated Rate ⁽²⁾
Multnomah County	\$	4.3434	\$	0.1569	\$	0.9400	\$ 5.4403	\$	0.5197
City of Portland		4.5770		2.7084		0.4026	7.6880		0.7383
Port of Portland		0.0701		0.0000		0.0000	0.0701		0.0063
East Soil/Water Conservation District		0.1000		0.0000		0.0000	0.1000		0.0062
Metro		0.0966		0.2188		0.0000	0.3154		0.0285
Tri-Met		0.0583		0.0000		0.0000	0.0583		0.0049
Portland Urban Renewal Special Levy		0.0000		0.2926		0.0000	 0.2926		0.0000
Total General Government		9.2454		3.3767		1.3426	 13.9647		1.3039
Education									
Multnomah Education Service District		0.4576		0.0000		0.0000	0.4576		0.0442
Portland Community College		0.2828		0.3153		0.0000	0.5981		0.0608
Portland School District		5.2781		0.0000		1.9900	 7.2681		0.7515
Total Education		6.0185		0.3153		1.9900	 8.3238		0.8565
Total Tax Rate	\$	15.2639	\$	3.6920	\$	3.3326	\$ 22.2885	\$	2.1604

Fiscal Year 2012 Representative Levy Rate (Rates Per \$1,000 of Assessed Value)

NOTE: County assessors report levy rates by tax code. Levy rates apply to the assessed property value. Measure 5 Limits are based on the Taxable Real Market Value and are only reported in total dollar amount of compression, if any, for each taxing jurisdiction (see "Property Taxes – Tax Rate Limitation – Measure 5" herein).

- Local Option Levies are voter-approved serial levies. They are limited by ORS 280.060 to five years for operations or ten years for capital construction. Local Option Levy rates compress to zero before there is any compression of district billing rates (see "Property Taxes – Tax Rate Limitation – Measure 5" herein).
- (2) A portion of a taxing district's consolidated rate is contributed to the Portland Development Commission through tax increment financing.

Source: Multhomah County Department of Assessment and Taxation. Note that there are 120 tax codes in the County and Tax Code 201 (represented in the table above) has the highest property value of these tax codes. Total tax levies in the County range from \$12.2796 to \$22.9394 per \$1,000 of assessed property value.

Fiscal	Percent Collected as of							
Year	Levy Year ⁽²⁾	6/30/2012 ⁽³⁾						
2012	96.89%	96.89%						
2011	97.22%	98.38%						
2010	96.85%	98.91%						
2009	96.43%	99.69%						
2008	97.07%	99.94%						

Multnomah County Tax Collection Record⁽¹⁾

- (1) Percentage of total tax levy collection in Multnomah County. Pre-payment discounts are considered to be collected when outstanding taxes are calculated. The tax rates are before offsets.
- (2) The percentage of taxes collected in the "year of the levy" represents taxes collected in a single levy year, beginning July 1 and ending June 30.
- (3) The percentage of taxes shown in the column represents taxes collected cumulatively from July 1 of a given levy year through June 30, 2012.

Source: Multnomah County Department of Assessment and Taxation.

Major Taxpayers (As of Fiscal Year 2012) <u>Multnomah County</u>

Taxpayer	Business/Service	Tax ⁽¹⁾	Ass	sessed Value ⁽²⁾	Percent of Value
Port of Portland	Airport, Marine, Property Mgmt.	\$ 12,566,459	\$	615,231,790	0.98%
Portland General Electric	Electrical Utility	6,506,069		406,992,922	0.65%
Comcast Corporation	Telecommunications	6,190,979		351,391,900	0.56%
Weston Investment Co. LLC	Real Estate	5,244,058		248,199,200	0.40%
PacifiCorp (Pacific Power)	Electrical Utility	5,111,443		319,636,000	0.51%
LC Portland LLC	Real Estate	3,864,731		173,395,750	0.28%
Qwest Corporation	Telecommunications	3,539,281		220,327,700	0.35%
Fred Meyer Stores Inc.	Retail	3,251,209		163,368,968	0.26%
555 SW Oak LLC	US Bank Tower	2,915,057		130,944,960	0.21%
Kaiser Foundation Hospitals	Hospital	2,768,129		131,092,144	0.21%
Subtotal - ten of County's largest	taxpayers			2,760,581,334	4.40%
All other County's taxpayers				59,932,064,361	95.60%
Total County			\$	62,692,645,695	100.00%

(1) Tax amount is the total tax paid by the taxpayer within the boundaries of the County. This amount is distributed to individual local governments by the County.

(2) Assessed value does not exclude offsets such as urban renewal and farm tax credits.

Source: Multnomah County Department of Assessment and Taxation.

Strategic Investments Program

The Strategic Investments Program ("SIP") was authorized by the Legislative Assembly in 1993 to provide tax incentives for capital investments by "traded-sector" businesses, including manufacturing. SIP recipients receive a 15 year property tax exemption on new construction over \$25 million outside of urban areas, and over \$100 million in urban areas. The exemption value (\$25 million or \$100 million) then increases three percent per year. SIP recipients pay an annual Community Service Fee which is equal to 25 percent of the value of the tax break, which is allocated to local governments through local negotiations. The Community Service Fee is not considered a property tax and thus is outside of the Measure 5 Limit. Microchip, a water-fabrication manufacturing facility located in Gresham, is an SIP recipient.

Other Taxes

Oregon cities and counties generally have broad authority to impose taxes on activities within their boundaries. Certain Oregon cities and counties currently impose business license taxes, food and beverage taxes, motor vehicle fuel taxes, transient room taxes and other taxes. Generally these taxes must be either approved by the voters or may be subject to referral by the voters.

The Legislative Assembly generally has the authority to limit or prohibit local governments from imposing taxes, and has limited a number of local government taxes, including transient room taxes and real estate transfer taxes. Each local government has its own mix of taxes, as well as fees and other revenue sources.

The County currently imposes a business income tax, motor vehicle rental tax, transient lodging tax, and gas tax. In Fiscal Year 2011 the County received \$48.6 million from the business income tax, \$17.8 million from the motor vehicle rental tax, \$18.2 million from the transient lodging tax, and \$7.1 million from the gas tax.

Local Government Fees

Oregon cities and counties generally have broad authority to impose and collect fees for services. Many cities and counties collect sewer, water, electric and other enterprise fees, building permit fees, and surface water management fees.

Other local governments, such as special purpose districts, generally require legislative authorization to impose fees for services. Local governments that are authorized to operate utility systems generally are authorized to impose fees for services that are sufficient to pay for their costs of operating and financing their utility systems.

The Legislative Assembly generally has the authority to limit or prohibit local governments from imposing fees for services. Cities are currently authorized to collect franchise fees from utilities, while other local governments are prohibited from doing so.

State of Oregon Funding

Oregon cities and counties receive a share of the revenues the State receives from taxing motor vehicle fuels. The Oregon Constitution requires that these revenues be used only to pay for costs of public roads. Oregon cities and counties also receive a share of the revenues the State of Oregon receives from tobacco taxes and liquor taxes.

The State of Oregon also appropriates money to Oregon counties to operate the justice system, and it provides a wide variety of funding for other purposes.

The State of Oregon is generally not obligated to continue to provide these revenues to local governments.

Federal Funding

Oregon local governments receive federal funding for a variety of purposes. That funding is generally restricted to specific purposes.

State Reserve Funds

The 2007 Legislative Assembly created two budgetary reserve funds, the Rainy Day Fund and the Education Stability Fund. With the approval of three-fifths of each house, the Legislative Assembly may appropriate up to two-thirds of the money in the Rainy Day Fund or Education Stability Fund for use in any biennium if certain economic or revenue triggers occur. The September 2012 Forecast projects that at the end of the 2011-13 biennium the Rainy Day Fund and the Education Stability Fund will have ending fund balances of \$61.7 8 million and \$10.56.9 million, respectively.

Rainy Day Fund. The Rainy Day Fund may be drawn on for any General Fund purpose in the event of a downturn in State revenues. In September 2007 the State made an initial one-time deposit into the Rainy Day Fund of \$319.2 million from the corporate income tax credit (known as the "corporate kicker"). The Oregon Rainy Day Fund retains interest earnings in the fund. After the current biennium, the Rainy Day Fund is to receive biennial deposits from the ending General Fund balance in an amount equal to the lesser of (a) the actual General Fund ending balance for the preceding biennium or (b) one percent of the amount of General Fund appropriations for the preceding biennium. The amount deposited to the Rainy Day Fund is capped at 7.5 percent of General Fund revenues for a biennium.

Education Stability Fund. Under the Oregon Constitution, 18 percent of the net proceeds from the State Lottery must be deposited in the Education Stability Fund quarterly. The Education Stability Fund does not retain earnings in the fund. The amount in the Education Stability Fund may not exceed 5% of the amount that was collected as revenues in the State's General Fund during the prior biennium.

The County

General Description

The County, incorporated in 1854, is located in northwestern Oregon at the confluence of the Columbia and Willamette Rivers, approximately 110 river miles and 80 highway miles from the Pacific Ocean. The County

covers 465 square miles and serves an estimated population of 741,925. The cities of Portland and Gresham are the largest incorporated cities in the County.

The County provides a full range of services, including public safety protection; corrections and probation; construction and maintenance of roads, highways, bridges and other infrastructure; health and social services; library and community enhancement; and internal business support.

Component Units

Certain sanitary and lighting services are provided as legally separate Service District Authorities, which function, in essence, as departments of the County and are included in the County's financial statements as component units. The County also maintains a Hospital Facilities Authority whose primary purpose is to issue conduit debt for health care facilities. The Hospital Facilities Authority is also considered a component unit, but is not included in the County's financial statements.

Form of Government

The County is governed according to its Home Rule Charter, which became effective January 1967 and as subsequently amended. The County is governed by a Board of Commissioners consisting of four non-partisan members elected from designated districts within the County and the Chair of the Board, elected at large. The Board of Commissioners conducts all legislative business of the County. The current members of the Board of Commissioners follow:

Name Position Service Began Term Expires⁽¹⁾ Jeff Cogen Chair January 1, 2007 December 31, 2014 Deborah Kafoury Commissioner, District 1 December 31, 2012 January 1, 2009 Loretta Smith Commissioner, District 2 December 31, 2014 January 1, 2011 Judy Shiprack Commissioner, District 3 January 1, 2009 December 31, 2012 Diane McKeel Commissioner, District 4 January 1, 2009 December 31, 2012

Board of Commission

 Deborah Kafoury, Judy Shiprack, and Diane McKeel were all re-elected to serve as commissioner of their current District at the May 15, 2012 election. Their new terms begin January 1, 2013 and run through December 31, 2016.
 Source: Multnomah County.

Key Administrative Officials

An executive committee of top managers meets regularly to provide coordinated management of all County priorities. The executive committee includes the Chief Operating Officer and Department Directors. Brief biographies of key management employees follow:

Mark Campbell, Chief Financial Officer. Mark Campbell was appointed Chief Financial Officer for the County in May 2012. He has been a member of the County's finance team for 23 years, having originally been hired in 1989 as a Strategic Planning Analyst in the central Budget Office. Previously he served as Assistant to the City Manager of Fort Collins, Colorado from 1985 to 1989. Mr. Campbell holds a Masters in Public Administration with a concentration in Financial Management from the State University of New York at Albany. He is a member of GFOA and its Oregon affiliate.

Joanne Fuller, Chief Operating Officer and Director of County Management. Joanne Fuller was appointed Chief Operating Officer for Multnomah County in January 2011. Over her 24 years with Multnomah County she has also served as Director of both the Department of County Human Services and the Department of Community Justice. Before joining the County, Ms. Fuller worked for several mental health and social services not for profit agencies in Portland, Oregon. She holds a Master's Degree in Social Work from Portland State University.

Karyne Kieta, Deputy Director of County Management and Budget Officer. Karyne Kieta has worked in county government administration for over 25 years and has spent the majority of that time at the County. She serves

as a strategic advisor and counsel to the Board of County Commissioners, County Chair's Office, and Department Directors regarding countywide and departmental policy and operational issues.

Under Ms. Kieta's leadership, the County's budgets have regularly won the Government Finance Officer's Association's (GFOA) Distinguished Budget Presentation Award. She has a Master's Degree in Public Administration from Lewis and Clark College and a B.S. in Business Administration and Management from California State Polytechnic University. She is a member of GFOA and its Oregon affiliate.

Staff

As of September 2012, the County had 4,069 full-time employees and 356 part-time employees.

Bargaining Unit	Current Contract Term	Major Duties	Number of Employees			
IUOE Local 701	Under Negotiation	Facilities maintenance and repair	13			
IUPAT Local 1094	Under Negotiation	Sign painters	1			
MCPAA	7/1/09 - 6/30/13	Prosecuting attorneys	70			
AFSCME Local 88 JCSS	7/1/10 - 6/30/13	Juvenile custody workers	54			
AFSCME Local 88	7/1/11 - 6/30/14	General employees	2,774			
MCCDA	7/1/10 - 6/30/17	Correctional officers	422			
ONA	7/1/12 - 6/30/15	Nurses	202			
FOPPO	7/1/11 - 6/30/14	Probation and Parole Officers	120			
MCDSA	7/1/04 - 6/30/14	Deputy sheriffs	87			
IBEW Local 48	7/1/11 - 6/30/16	Electrical Workers	18			

Bargaining Units

Financial Factors

Financial Reporting and Accounting Policies

The County's basic financial statements were prepared in conformity with generally accepted accounting principles ("GAAP") as prescribed by the Governmental Accounting Standards Board ("GASB").

Additional information on the County's accounting methods is available in the County's audited financial statements. A copy of the County's audited financial report for Fiscal Year 2011 is attached hereto as Appendix B.

Auditing

Each Oregon municipal corporation must obtain an audit and examination of its funds and account groups at least once each year pursuant to the Oregon Municipal Audit Law, ORS 297.405-297.555. Municipalities having annual expenditures of less than \$500,000, with the exception of counties and school districts, are exempt from this requirement. All Oregon counties and school districts, regardless of amount of annual expenditures, must obtain an audit annually. The required audit may be performed by the State Division of Audits or by independent public accountants certified by the State as capable of auditing municipal corporations.

The County audits for the Fiscal Years 2007 through 2011 ("County Audited Financial Statements") were performed by Moss-Adams LLP, CPA, Eugene, Oregon (the "Auditor"). The audit report for Fiscal Year 2011 indicates the financial statements, in all material respects, fairly present the County's financial position of the governmental activities, the business-type activities, each major fund and the aggregate remaining fund information and the respective changes in financial position and the cash flows, where applicable, in conformance with accounting principles generally accepted in the United States of America. The Auditor was not requested to review this Official Statement and has not completed any additional auditing review

procedures subsequent to the issuance of their report on the 2011 Fiscal Year. The County has contracted with the Auditor to audit its financial statements for Fiscal Year 2012. The audit review began in October 2012.

Future financial statements may be obtained from the Electronic Municipal Market Access system, a free, centralized repository located at: www.emma.msrb.org.

Summaries of the County's Net Assets and Changes in Net Assets follow:

Assets		2007		2008		2009		2010		2011
Current assets:										
Cash and investments	\$	193,113	\$	228,242	\$	215,909	\$	244,129	\$	275,091
Receivables (net of uncollectibles):										
Taxes		33,529		31,297		24,064		21,072		21,077
Accounts		67,829		66,461		66,654		70,249		81,507
Loans		784		756		1,132		1,160		1,069
Interest		1,020		847		1,048		1,140		955
Special assessments		11		11		11		11		11
Contracts		6,049		3,982		4,570		3,963		3,598
Due from other funds		400		329		253		103		0
Inventories		3,872		3,237		3,064		3,011		3,112
Prepaid items		1,836		2,047		2,308		2,535		2,356
Restricted cash and investments		1,606		598		1,314		1,333		1,355
Non-current assets:										
Capital assets:										
Land and construction in progress		49,522		16,613		17,552		220,425		251,571
Buildings-not in service, ot depreciating		51,164		51,164		51,164		51,164		51,164
Other capital assets (net of depreciation)		523,199		545,365		535,552		463,769		452,823
Other assets, net of amortization		138,291		132,110		125,927		119,959		113,865
Total Assets		1,072,225	-	1,083,059		1,050,522		1,204,023	1	1,259,554
Liabilities										
Current Liabilities:										
Accounts payable		73,063		68,473		61,065		66,118		67,150
Claims and judgments payable		8,668		11,414		12,861		12,189		11,698
Accrued salaries and benefits		7,090		7,658		8,307		8,131		8,445
Accrued interest payable		3,065		2,854		2,646		2,189		1,946
Unearned revenue		9,374		9,540		7,190		7,206		7,311
Due within one year:		<i>),,,,,,,,,,,,,</i>		<i>))0</i> 10		7,170		.,_00		7,011
Compensated absences		6,123		6,498		6,614		6,959		7,010
Note payable		500		0		0		0		0
Bonds payable		18,620		20,415		21,786		24,687		26,652
Capital leases payable		3,016		2,847		2,277		14		122
Loans payable		83		242		0		0		345
Pollution remediation obligation		0		0		0		275		376
Noncurrent liabilities:										
Due in more than one year:										
Compensated absences		14,536		15,856		16,863		17,301		18,676
Bonds payable		304,054		283,639		261,853		248,555		236,902
Capital leases payable		13,604		10,757		8,480		1,006		1,597
Loans payable		279		0		623		2,132		3,069
Pollution remediation obligation		0		0		0		100		0
Deferred lease obligation		1,661		1,718		1,723		1,697		1,622
Net other postemployment benefits obligation		57,990		70,136		80,173		90,048		97,403
Total Liabilities		521,726		512,047		492,461		488,607		490,324
Net Assets		<u> </u>	_	<u> </u>		<u> </u>		<u>·</u>	_	
Invested in capital assets, net of related debt		456,502		465,079		470,426		620,544		637,922
Restricted		76,266		77,979		98,542		103,600		49,806
Unrestricted		17,731		27,954		(10,907)		(8,728)		81,502
Total Net Assets	\$	550,499	¢	571,012	¢	558,061	¢	715,416	¢	
10121 INCL (199019	φ	550,499	φ	5/1,012	φ	556,001	φ	/15,410	φ	769,230

Governmental Activities - Statement of Net Assets (Fiscal Years; \$ in Thousands)

NOTE: The Net Assets presents information on all the County's assets and liabilities with the difference between the two reported as net assets.

Source: Multnomah County Audited Financial Statements.

(l'iscal leais, \$1	II IIIOusuin	40)			
Revenues:	2007	2008	2009	2010	2011
Program revenues:					
Charges for services	\$ 92,419	\$ 97,348	\$ 103,989	\$ 115,554	\$ 135,657
Operating grants and contributions	257,810	265,271	291,018	299,735	316,218
Capital grants and contributions	5 <i>,</i> 594	10,505	3,831	2,885	16,415
General revenues:					
Taxes:					
Property taxes, levied for general purposes ⁽¹⁾	231,073	249,446	258,200	266,294	268,605
Property taxes, levied for debt service ⁽¹⁾	9,249	9,077	8,227	9,001	8,246
Personal income taxes ⁽²⁾	21,237	2,748	(5,341)	44,150	683
Business income taxes ⁽³⁾	57,399	65,650	42,900	42,692	48,570
Other taxes ⁽⁴⁾	41,320	44,349	40,677	1,305	47,667
State government shared unrestricted revenues	9,517	9,613	8,562	7,768	7,423
Grants and contributions not restricted to specific programs	6	10	14	27	1
Interest and investment earnings	13,454	11,887	5,767	2,589	2,946
Miscellaneous	6,771	1,410	1,791	1,665	667
Gains on sale of capital assets	228	10,206	628	228	175
Total general revenues and special items	746,077	777,520	760,263	793,893	853,273
Expenses					
General government	87,472	75,547	64,660	59,572	58,642
Health services	118,380	125,355	133,751	137,615	151,327
Social services	185,672	196,537	210,590	224,928	222,515
Public safety and justice	199,850	208,253	217,215	210,079	216,403
Community services	24,136	26,069	24,320	22,796	26,683
Library	47,872	52,087	55,181	56,548	60,343
Roads and bridges	53,701	56,716	53,462	49,571	51,772
Interest on long-term debt	16,954	16,443	14,041	12,800	11,774
Total governmental activities	734,037	757,007	773,220	773,909	799,459
Increase (decrease) in net assets	12,040	20,513	(12,957)	19,984	53,814
Cumulative effect of change in accounting principle	0 E28 4E0	0	0 571.012	137,371	C 715 416
Net assets beginning, restated	538,459	550,499	571,012	695,432	715,416
Net assets ending	\$ 550,499	<u>\$ 571,012</u>	\$ 558,055	\$ 715,416	\$ 769,230

Governmental Activities - Statement of Revenues, Expenses and Changes in Net Assets (Fiscal Years; \$ in Thousands)

(1) The County has two property tax levies. The permanent rate levy of \$4.3434 per \$1,000 of assessed value is used to fund County operations and limited-tax obligations. The second levy is for principal and interest on voter-approved general obligation bonds.

(2) At the May 20, 2003 special election, voters in the County approved a ballot for a three-year, 1.25 percent income tax (the "ITAX") to support County schools, health and senior care and public safety. The ITAX ended in Fiscal Year 2006.

(3) The Business Income Tax rate is 1.45 percent applied to the net income from sale of goods and services in the County.

(4) Includes the Transient Lodging Tax (11.5 percent on hotel/motel room rentals to support the Oregon Convention Center and regional recreation, tourism, arts and cultural programs), and the Motor Vehicle Rental Tax (12.5 percent, 2.5 percent of which supports the Oregon Convention Center and tourism and the remaining 10 percent is available for the General Fund).

NOTE: The Statement of Revenues, Expenses and Changes in Net Assets presents information showing how the County's net assets changed during a given Fiscal Year. All changes in net assets are reported as soon as the underlying event giving rise to the change occurs, regardless of the timing of the related cash flows. Revenues and expenses are reported in this statement for some items that will result in cash flows in future periods, such as uncollected taxes and earned, but unused, vacation leave.

Source: Multnomah County Audited Financial Statements.

A five-year summary of the County's General Fund Balance Sheet and Statement of Revenues, Expenditures and Changes in Fund Balance follows.

(Fiscal Years; \$ in Thousands)								
Assets	2007	2008	2009	2010	2011			
Cash and investments	\$ 46,238	\$ 60,312	\$ 20,968	\$ 47,476	\$ 52,075			
Receivables								
Taxes	29,261	26,445	19,435	17,045	16,724			
Accounts	9,322	7,410	6,861	8,035	33,378			
Interest	1,020	847	1,048	1,140	955			
Special assessments	11	11	11	11	11			
Contracts	1,536	1,383	1,229	1,493	1,407			
Due from other funds	23,396	19,475	23,200	23,600	250			
Inventory	362	394	255	554	515			
Prepaids	295	270	436	862	390			
Total Assets and Other Debits	\$ 111,441	\$ 116,547	\$ 73,443	\$ 100,216	\$ 105,705			
Liabilities, Equity and Other Credits								
Liabilities:								
Accounts payable	\$ 24,933	\$ 21,835	\$ 24,005	\$ 24,512	\$ 22,476			
Payroll payable	3,449	3,816	4,129	4,002	4,087			
Deferred revenue	22,341	19,283	13,932	12,287	33,425			
Short-term note payable	500	0	0	0	0			
Total Liabilities:	51,223	44,934	42,066	40,801	59,988			
Equity and Other Credits:								
Fund balance:								
Nonspendable					654			
Restricted					487			
Reserved for interfund receivable	0	19,475	23,200	23,600				
Reserved for inventory	362	394	255	554				
Reserved for prepaid	295	270	436	862				
Unreserved	59,561	51,474	7,486	34,399	44,576			
Total Fund Equity	60,218	71,613	31,377	59,415	45,717			
Total Liabilities and Fund Equity	\$ 111,441	\$ 116,547	\$ 73,443	\$ 100,216	\$ 105,705			

General Fund Balance Sheet (Fiscal Years; \$ in Thousands)

Source: Multnomah County Audited Financial Statements.

Revenues	2007	2008	2009	2010	2011
Taxes ⁽¹⁾	\$ 288,537	\$ 297,372	\$ 275,105	\$ 289,727	\$ 299,124
Intergovernmental	17,507	18,452	16,175	14,425	14,751
Licenses and permits	9,966	8,763	8,859	8,153	9,137
Charges for services	9,906	9,365	10,662	10,470	15,760
Interest	5,060	5,073	2,092	853	727
Other	13,520	13,279	13,834	16,820	15,292
Total Revenues	344,496	352,304	326,727	340,448	354,791
Expenditures					
Current:					
General government ⁽²⁾	69 <i>,</i> 531	62,495	55,825	54,246	57,738
Health and social servicse	95 <i>,</i> 869	95,344	94,904	92,428	122,544
Public safety and justice	157,402	165,768	170,486	166,467	171,165
Capital outlay	700	574	1,041	514	1,210
Debt Service					
Principal	11	11	11	0	0
Interest	885	1,262	6	35	33
Total Expenditures	324,398	325,454	322,273	313,690	352,690
Excess (deficiency) of revenues over					
expenditures	20,098	26,850	4,454	26,758	2,101
Other Financing Sources (Uses)					
Premium on short-term debt	157	0	0	0	0
Issuance of capital lease	33	0	0	0	815
Proceeds from sale of capital assets	0	8	0	0	0
Operating transfers in	1,522	1,854	3,416	18,200	3,249
Operating transfers out	(16,556)	(17,317)	(48,106)	(16,920)	(19,863)
Total Other Financing					
Sources (Uses)	(14,844)	(15,455)	(44,690)	1,280	(15,799)
Net change in fund balance	5,254	11,395	(40,236)	28,038	(13,698)
Fund balance at beginning of year	54,964	60,218	71,613	31,377	59,415
Ending fund balance	\$ 60,218	\$ 71,613	\$ 31,377	\$ 59,415	\$ 45,717

General Fund Statement of Revenues, Expenditures and Changes in Fund Balance (Fiscal Years; \$ in Thousands)

Source: Multnomah County Audited Financial Statements.

Budgetary Process

The County's budget is prepared in accordance with provisions of the Oregon Local Budget Law which provides standard procedures for preparing, presenting and administering the operating budget for all local governments. The law mandates public involvement in budget preparation and public exposure of its proposed programs. The law also requires that the budget be balanced.

Prior to adoption, the proposed budget must be approved by a budget committee consisting of the County's Board members. In an advertised public meeting, the budget committee reviews the budget and the "budget message," which explains the budget preparation philosophy and significant changes from the prior year.

Following budget approval by the budget committee, a public hearing is held by the Tax Supervising and Conservation Commission of Multnomah County, Oregon. A budget summary and notice of hearing are published prior to the hearing. Publication is governed by strict requirements as to time and mode.

After the budget hearings, the governing body considers citizens' testimony and, if necessary, alters the budget subject to statutory limitations upon increasing taxes or fund allocations without further publication and hearing.

The County levies a tax each year for general operations under its permanent rate limit and under any authorized Local Option Levies. Taxes levied for repayment of general obligation debt are not limited.

After the budget hearing, the governing body prepares a formal resolution which adopts the budget, authorizes taxes to be levied and set out a schedule of appropriations. This resolution must be adopted not later than June 30. Two copies of the budget are submitted to the county Department of Assessment and Taxation before July 15 so that the taxes may be levied.

Unexpected additional resources may be added to the budget through the use of a supplemental budget and appropriation resolution. Supplemental budgets less than 10 percent of the fund's original budget may be adopted by the Board at a regular Board meeting. A supplemental budget greater than 10 percent of the fund's original budget requires hearings before the public, publication in newspapers and approval by the Board. Original and supplemental budgets may be modified by the use of appropriation transfers within a fund or from the General Fund to any other fund. Such transfers require authorization by an official resolution or ordinance of the Board.

Resources	2	012 Revised	2013
Taxes	\$	301,834,277	\$ 313,153,062
Intergovernmental		11,083,339	10,326,423
Licenses & Permits		10,198,092	10,658,398
Service Charges		35,485,259	36,677,453
Interest		1,417,504	1,021,000
Other		21,063,053	24,273,067
Financing Sources		2,119,986	3,449,983
Beginning Net Working Capital		51,480,520	 54,923,323
Total Resources	\$	434,682,030	\$ 454,482,709
Expenditures			
Non-Departmental	\$	19,314,132	\$ 21,334,354
District Attorney		18,236,135	19,265,981
Human Services		51,471,959	51,789,574
Health		81,861,013	85,608,072
Community Justice		55,109,246	55,875,163
Sheriff		103,983,563	105,720,119
County Management		28,838,347	29,469,441
County Assets		1,586,744	5,625,646
Community Services		11,421,503	12,335,226
Cash Transfers		21,010,044	26,387,460
Contingency		10,687,196	9,008,040
Unappropriated Balance		31,162,148	 32,063,633
Total Expenditures	\$	434,682,030	\$ 454,482,709

General Fund Adopted Budget (Fiscal Years)

Source: Multnomah County Adopted Fiscal Year 2013 Budget.

Investments

ORS 294.035 authorizes Oregon municipalities to invest in obligations, ranging from U.S. Treasury obligations and Agency securities to municipal obligations, bankers' acceptances, commercial paper, certificates of deposit, corporate debt and guaranteed investment contracts, all subject to certain size and maturity limitations. No municipality may have investments with maturities in excess of 18 months without adopting a written investment policy which has been reviewed and approved by the Oregon Short Term Fund Board. ORS 294.052 authorizes Oregon municipalities to invest proceeds of bonds or certificates of participation and amounts held in a fund or account for such bonds or certificates of participation under investment agreements if the agreements: (i) produce a guaranteed rate of return; (ii) are fully collateralized by direct obligations of, or obligations guaranteed by, the United States; and (iii) require that the collateral be held by the municipality, an agent of the municipality or a third-party safekeeping agent.

Municipalities are also authorized to invest approximately \$44.9 million (adjusted for inflation) in the Local Government Investment Pool of the Oregon Short-Term Fund, which is managed by the State Treasurer's office. Such investments are managed in accordance with the "prudent person rule" (ORS 293.726) and administrative regulations of the State Treasurer which may change from time to time. Eligible investments presently include all of those listed above, as well as repurchase agreements and reverse repurchase agreements. A listing of investments held by the Oregon Short-Term Fund is available on the Oregon State Treasury website under "Other OSTF Reports – OSTF Detailed Monthly Reports" at www.ost.state.or.us/about/boards/OSTF/About.htm.

Pension System

General. The County participates in a retirement pension benefit program under the State of Oregon Public Employees Retirement System ("PERS" or the "System"). After six full months of employment, all County employees are required to participate in PERS.

T1/T2 Pension Programs. Employees hired before August 29, 2003 participate in the "Tier 1" and "Tier 2" pension programs (the "T1/T2 Pension Programs"). The benefits provided through the T1/T2 Pension Programs are based primarily on a defined benefit model and provide retirement and disability benefits, annual cost-of-living adjustments, and death benefits to members and their beneficiaries. Different benefit structures apply to participants depending on their date of hire. Effective January 1, 2004, T1/T2 Pension Program participant contributions fund individual retirement accounts under the separate defined contribution program described below. Participant contributions may be paid by the employee or the employer, depending on the individual contract negotiated between the two. See "Employer Contribution Rates" herein.

OPSRP. Employees hired on or after August 29, 2003 participate in the Oregon Public Service Retirement Plan ("OPSRP") unless membership was previously established in the T1/T2 Pension Programs. OPSRP is a hybrid defined contribution/defined benefit pension plan with two components. Employer contributions fund the defined benefit program and employee contributions fund individual retirement accounts under the separate defined contribution program.

Actuarial Valuation. Oregon statutes require an actuarial valuation of the System at least once every two years. Based on the biennial actuarial valuation as of December 31 of odd-numbered years the Public Employees Retirement Board ("PERB") establishes the contribution rates that employers will pay to fund the T1/T2 Pension Programs, OPSRP and the PERS-sponsored Retirement Health Insurance Account program ("RHIA") described herein. Actuarial valuations are performed annually as of December 31 of each year, with the valuations as of December 31 of odd-numbered years (such as 2010) used for advisory purposes only and valuations are performed for the entire System (the "System Valuation"), and for each participating employer, including the County (the "County Valuation"). Valuations are released nine to eleven months after the valuation date. PERS' current actuary is Milliman, Inc. ("Milliman") which replaced the prior actuary, Mercer (US), Inc. in January 2012.

Valuation Date	Release Date	Rates Effective
December 31, 2009	October 2010	July 1, 2011 – June 30, 2013
December 31, 2010	November 2011	Advisory only
December 31, 2011	October 2012	July 1, 2013 – June 30, 2015

The 2011 System Valuation indicated that the System-wide funded status decreased from approximately 87 percent at December 31, 2010 to 82 percent at December 31, 2011 due to lower than assumed investment returns, taking into account offsets for deposits made by individual employers from bond proceeds or cash on hand into Side Accounts (see "Pension Bonds and Side Accounts" herein).

Employer Assets, Liabilities, and Unfunded Actuarial Liabilities. An employer's unfunded actuarial liability ("UAL") is the excess of the actuarially determined present value of the employer's benefit obligations to employees over the existing actuarially determined assets available to pay those benefits.

County UAL. For the T1/T2 Pension Programs, the County is pooled with the State and Oregon local government and community college public employers (the "State and Local Government Rate Pool" or "SLGRP"). The County's portion of the SLGRP's assets and liabilities is based on the County's proportionate share of the SLGRP's pooled payroll (the "County Allocated T1/T2 UAL"). Changes in the County's relative growth in payroll will cause the County Allocated T1/T2 UAL to shift. The County Allocated T1/T2 UAL may increase if other pool participants fail to pay their full employer contributions.

OPSRP's assets and liabilities are pooled on a program-wide basis. These assets and liabilities are not tracked or calculated on an employer basis. The County's allocated share of OPSRP's assets and liabilities is based on the County's proportionate share of OPSRP's pooled payroll (the "County Allocated OPSRP UAL"). Changes in the County's relative growth in payroll will cause the County Allocated OPSRP UAL to shift.

Pension Bonds and Side Accounts. In December 1999 the County issued pension bonds to make a \$180,000,000 lump-sum payment to PERS. The payment was deposited in the PERS fund to finance the County's transition liability and all or a portion of the County Allocated T1/T2 UAL and County Allocated OPSRP UAL, reducing the County's contribution rates, although debt service payments are also due on the pension bonds.

The County's net unfunded pension UAL is the total of the County Allocated T1/T2 UAL, County Allocated OPSRP UAL, and County Side Account. The County's net unfunded pension UAL as of the 2009 Valuation and 2011 Valuation is shown in the following table. T.

	2009 Valuation	2011 Valuation
Allocated pooled SLGRP T1/T2 UAL	\$ 361,583,792	\$ 437,382,026
Allocated pre-SLGRP pooled liability/(surplus)	(57,369,591)	(55,985,549)
Transition liability/(surplus)	(96,284,817)	(94,261,953)
Allocated pooled OPSRP UAL	2,832,568	4,681,346
County Side Account	0	0
Net unfunded pension actuarial accrued liability	<u>\$ 210,761,952</u>	<u>\$ 291,815,870</u>

(1) The transition surplus represents the surplus that was created when the County joined the LGRP. The transition surplus is solely the County's.

Source: 2009 County Valuation and 2011 County Valuation.

The funded status of PERS and of the County as reported by the PERS actuary, will change over time depending on a variety of factors, including the market performance of the securities in which the OPERF is invested, future changes in compensation and benefits of covered employees, demographic characteristics of members and methodologies and assumptions used by the actuary in estimating the assets and liabilities of PERS.

Significant actuarial assumptions and methods used in the valuations included: (a) Projected Unit Credit actuarial cost method, (b) asset valuation method based on market value, (c) rate of return on the investment of present and future assets of 8%, (d) payroll growth rate of 3.75%, (e) consumer price inflation of 2.75% per year, and (f) UAL amortization method of a level percentage of payroll over 21 years (fixed) for the T1/T2 Pension Programs and 16 years (fixed) for OPSRP.

Employer Contribution Rates. Employer contribution rates are calculated as a percent of covered payroll. The rates are based on the current and projected cost of benefits and the anticipated level of funding available from the OPERF, including anticipated investment performance of the fund. Contribution rates are subject to future adjustment based on factors such as the result of subsequent actuarial valuations, litigation, decisions by the PERS Board and changes in benefits resulting from legislative modifications. Pursuant to ORS 238.225 all employers participating in PERS are required to make their contribution to PERS based on the employer contribution rates set by the PERS Board. Employees are required to contribute 6 percent of their annual salary to the respective programs. Employers are allowed to pay the employees' contribution in addition to the required employers' contribution. The County has elected to make the employee contribution.

Contribution Rate Collar. In January 2010 the PERS Board adopted a revised implementation of the rate collar limiting increases in employer contribution rates from biennium to biennium (the "Rate Collar"). Under normal conditions, the Rate Collar is the greater of three percent of payroll or 20 percent of the current base rate. If the funded status of the SLGRP is below 80 percent, the Rate Collar increases by 0.3 percent for every percentage point under the 80 percent funded level until it reaches six percent at the 70 percent funded level (if under the three percent parameter), or by two percent for every percentage point under the 80 percent of current base rate parameter). The 2011 System Valuation found that the SLGRP was 75 percent funded, resulting in a rate collar of 4.52 percent. The Rate Collar limits increases in employer contribution rates before rate reductions from side accounts are deducted, and does not cover charges associated with RHIA and RHIPA.

County Contribution Rates. The County's current contribution rates are based on the 2009 Valuation. The following table shows the County's contribution rates effective July 1, 2011 to June 30, 2013 (2009 Valuation) and the rates effective July 1, 2013 through June 30, 2015 (2011 Valuation).

	<u>2</u> (009 Valuatio	<u>n</u>	2011 Valuation			
		OPSRP	OPSRP		OPSRP	OPSRP	
	T1/T2	General	P&F	T1/T2	General	P&F	
Normal cost rate	9.63%	6.13%	8.84%	9.88%	6.27%	9.00%	
T1/T2 UAL rate	6.10	6.10	6.10	10.36	10.36	10.36	
OPSRP UAL rate	0.08	0.08	0.08	0.15	0.15	0.15	
Pre-SLGRP pooled liability rate	(1.70)	(1.70)	(1.70)	(1.76)	(1.76)	(1.76)	
Transition liability/(surplus) rate	(2.85)	(2.85)	(2.85)	(2.96)	(2.96)	(2.96)	
Side account rate relief	0.00	0.00	0.00	0.00	0.00	0.00	
Retiree Healthcare rate (RHIA) ⁽¹⁾	0.59	0.50	0.50	0.59	0.49	0.49	
Total net contribution rate	<u>11.85%</u>	<u>8.26%</u>	<u>10.97%</u>	<u>16.26%</u>	<u>12.55%</u>	<u>15.28%</u>	

Multnomah County Pension Contribution Rates

 Contribution rates to fund RHIA benefits are included in the total County employer contribution rate, but are not a pension cost. See "Other Postemployment Benefits – Retirement Health Insurance Account" below.

Source: 2009 County Valuation and 2011 County Valuation.

Other Postemployment Benefits

Retirement Health Insurance Account. PERS retirees who receive benefits through the Tier 1 and Tier 2 plans and are enrolled in certain PERS administered health insurance programs, may receive a subsidy towards the payment of health insurance premiums. Under ORS 238.420, retirees may receive a subsidy for Medicare supplemental health insurance of up to \$60 per month towards the cost of their health insurance premium under the RHIA plan. The RHIA program's assets and liabilities are pooled on a system-wide basis and are not

tracked or calculated on an employer basis. According to the 2011 System Valuation, this program had a UAL of approximately \$221.5 million. The County's allocated share of the RHIA program's assets and liabilities is based on the County's proportionate share of the program's pooled payroll. According to the 2011 County Valuation, the County's allocated share of the RHIA program's UAL was \$7,107,606.

GASB 45. GASB 45 requires the County to determine the extent of its liabilities for post employment benefits and record the liability in its financial statements on an actuarial basis. This includes the requirement under ORS 243.303 of offering the same healthcare benefits for current County employees to all retirees and their dependents until such time as the retirees are eligible for Medicare. GASB 45 refers to this as an "implicit subsidy" and requires that the corresponding liability be determined and reported. The County implemented this pronouncement for the fiscal year ended June 30, 2006.

The County's implementation of this pronouncement included the hiring of an actuary to determine any post employment benefit ("OPEB") liabilities. As of the most recent actuarial report, January 1, 2011, the actuarial accrued liability for benefits was \$154.5 million and the actuarial value of assets was \$0, resulting in an unfunded actuarial accrued liability ("UAAL") of \$154.5 million. The covered payroll (annual payroll of active employees covered by the plan) was \$270.5 million for fiscal year 2011 and the ratio of the UAAL to the covered payroll was 57%.

Risk Management

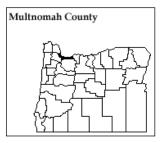
The County is exposed to various risks of loss. A description of the risks is provided in the County's audited financial statements. The audited financial statement for Fiscal Year 2011 is attached hereto as Appendix B.

Demographic Information

General

The County is located in the northwestern part of the State and is included in the Portland-Vancouver Primary Metropolitan Statistical Area. The City of Portland, with an estimated population of 585,845, is the County seat and the largest city in Oregon.

The Portland-Vancouver Primary Metropolitan Statistical Area (hereinafter, the "Portland PMSA") includes Multnomah, Washington, Clackamas, Columbia and Yamhill counties in Oregon, and Clark and Skamania County in Washington.



Historical data have been collected from generally accepted standard sources, usually from public bodies. This section will focus on the County and the Portland PMSA.

Population

The following table shows the historical population for the State, the County and the Cities of Portland and Gresham:

		Population		
	State of	Multnomah	City of	City of
July 1 ⁽¹⁾	Oregon	County	Portland	Gresham
2011	3,857,625	741,925	585,845	105,795
2010	3,837,300	736,785	583,775	105,595
2009	3,823,465	724,680	582,130	101,015
2008	3,791,075	717,880	575,930	100,655
2007	3,745,455	710,025	568,380	99,225
2006	3,690,505	701,545	562,690	97,745
2005	3,631,440	692,825	556,370	95,900
2004	3,582,600	685,950	550,560	94,250
2003	3,541,500	677,850	545,140	93,660
April 1 ⁽²⁾				
2010	3,831,074	735,334	583,776	105,594
2000	3,421,399	660,486	529,121	90,205
1990	2,842,321	583 <i>,</i> 887	438,802	68,249

Donulation

(1) Source: Center for Population Research and Census, Portland State University.

(2) Source: U.S. Census Count on April 1.

Economic Overview

The economy of the Portland metropolitan area is broad and widely diversified. The Portland PMSA includes the State's largest employers, including Intel, Providence Health System, Safeway, Oregon Health & Sciences University, Fred Meyer, Kaiser Foundation Health Plan, Legacy Health System, and Nike.

Currently, trade, transportation and utilities accounts for 18.4 percent of the total non-farm employment in the Portland PMSA, followed by government (16.3 percent), professional and business services (15.2 percent) and education and health services and (14.4 percent).

The number of acres harvested and gross farm sales in the County are as follows:

		Gross Farm Sales (\$ in thousands)							
	Harvested	Crop	Crop Animal						
Year	Acreage	Sales	Products Sales	Farm Sales					
2011	9,725	\$ 51,598	\$ 3,505	\$ 55,103					
2010	9,151	54,145	3,138	57,283					
2009	8,595	60,007	2,821	62,828					
2008	8,467	76,296	2,851	79,147					
2007	9,541	79,321	2,855	82,176					
2006	9,917	76,623	2,654	79,277					

Harvested Acreage and Gross Farm Sales

Top Commodities in (2011)

	Commodity	Sales
1	Nursery Crops	\$ 22,285,000
2	Greenhouse Crops	7,270,000
3	Not Disclosed	N/A
4	Misc. Specialty Crops	4,055,000
5	Blueberries	2,500,000

Source: Oregon State University Extension Service's Oregon Agriculture Information Network, Harvested Acreage Summary Report, Gross Farm Sales Reports, Commodity Report; March 14, 2012.

Income. Historical personal income and per capita income levels for the County and the State are shown below:

Multnomah County and State of Oregon Total Personal and Per Capita Income

	Multnomah County							State of Oregon					
	Dividends,			Per Capita Dividends,			Per Capita						
	Interest, Ren Personal Income (\$000		Dividends, Per Capita Interest,		Personal Income (\$000	Interest, Rent (\$000	Per Capita	Dividends, Interest,					
Year	(\$000 Omitted)		Omitted)		ncome	Rent		Omitted)	Omitted)	-		Rent	
2011	N/A		N/A	N/A		N/A		\$ 146,778,178	\$ 27,671,779	\$ 37,909	\$	7,147	
2010	\$	29,458,183	\$ 5,223,224	\$	39,945	\$	7,083	139,395,112	26,031,153	36,317		6,782	
2009		28,440,292	5,012,462		39,081		6,888	138,453,340	28,181,017	36,191		7,366	
2008		29,687,197	5,969,166		41,638		8,372	139,306,268	29,341,456	36,824		7,756	
2007		28,234,192	5,480,081		40,462		7,853	133,821,268	27,217,289	35,849		7,291	
2006		27,043,127	5,269,118		39,550		7,706	127,403,090	25,405,934	34,644		6,908	

Source: U.S. Department of Commerce, Bureau of Economic Analysis, April 25, 2012.

Employment. Non-farm employment within the County is described in the following tables:

Labor Force Summary⁽¹⁾ (by place of residence)

							<u>20</u>)11 Chan	ge from	
	2007	2008	2009	2010	2011	2012 (2)	2007	2008	2009	2010
Civilian Labor Force	379,710	387,705	390,026	390,009	399,593	410,379	19,883	11,888	9,567	9,584
Unemployment	18,457	22,232	40,536	38,592	34,665	33,289	16,208	12,433	-5,871	-3,927
Percent of Labor Force	4.9%	5.7%	10.4%	9.9%	8.7%	8.1%	xx	xx	xx	xx
Total Employment	361,253	365,473	349,490	351,417	364,928	377,090	3,675	-545	15,438	13,511

Non-Agricultural Wage & Salary Employment⁽²⁾

							<u>2</u>	011 Chan	ge from	
	2007	2008	2009	2010	2011	2012 (2)	2007	2008	2009	2010
Total Nonfarm Payroll Employment	456,200	458,200	430,200	421,800	430,200	439,000	-26,000	-28,000	0	8,400
Total Private	384,700	385,000	356,100	348,100	356,800	367,500	-27,900	-28,200	700	8,700
Natural resources and mining	100	100	0	0	0	0	-100	-100	0	0
Construction	22,000	21,200	17,600	15,500	16,100	18,300	-5,900	-5,100	-1,500	600
Manufacturing	37,600	37,200	32,200	31,200	32,400	34,000	-5,200	-4,800	200	1,200
Trade, transportation, and utilities	88,100	87,200	80,400	78,400	79,000	80,800	-9,100	-8,200	-1,400	600
Information	11,600	11,700	9,800	9,500	9,500	9,800	-2,100	-2,200	-300	0
Financial activities	35,300	33,800	31,200	30,300	29,300	29,500	-6,000	-4,500	-1,900	-1,000
Professional and business services	66,000	66,400	61,000	60,300	62,100	66,600	-3,900	-4,300	1,100	1,800
Educational and health services	60,400	61,600	62,100	62,200	65,800	63,300	5,400	4,200	3,700	3,600
Leisure and hospitality	45,900	47,200	44,600	43,700	45,400	47,600	-500	-1,800	800	1,700
Other services	17,700	18500	17200	16,900	17,100	17,600	-600	-1,400	-100	200
Government	71,500	73,200	74,100	73,700	73,400	71,500	1,900	200	-700	-300

(1) Civilian labor force includes employed and unemployed individuals 16 years and older by place of residence. Employed includes nonfarm payroll employment, self-employed, unpaid family workers, domestics, agriculture and labor disputants. Data are adjusted for multiple job-holding and commuting.

(2) Data for month of July 2012, preliminary and subject change.
(3) Nonfarm payroll data are based on the 1987 Standard Industrial Classification manual. The data are by place of work. Persons working multiple jobs are counted more than once. The data excludes the self-employed, volunteers, unpaid family workers, and domestics.

Source: State of Oregon Employment Department, September 2012.

Major Employers in the Portland PMSA (2012)

Company	Service	Location	No. Employees
State Government	Government	Regional	23,000 (1)
U.S. Government	Government	Regional	17,600 (1)
Intel Corporation	Semiconductor integrated circuits	Hillsboro	16,250 ⁽²⁾
Providence Health System	Health care services	Portland	14,389 ⁽²⁾
Oregon Health & Science University	Education and health care	Portland	13,733 ⁽²⁾
Fred Meyer Stores	Grocery/retail	Portland	10,389 ⁽²⁾
Legacy Health System	Health Care	Portland	9,662 ⁽²⁾
Kaiser Foundation Health Plan of the NW	Health Care	Portland	9,195 ⁽²⁾
City of Portland	Government	Portland	8,951 ⁽²⁾
Nike, Inc	Sports shoes and apparel	Beaverton	7,000 (2)
Portland Public Schools	Education	Portland	6,544 ⁽²⁾
Evergreen Public Schools	Education	Vancouver	6,282 ⁽²⁾
Wells Fargo Bank	Finance	Portland	4,578 (2)
Multnomah County	Government	Portland	4,500 (2)
Portland State University	Education	Portland	4,224 (2)
Beaverton School District	Education	Beaverton	4,073 (2)
U.S. Bank	Finance	Portland	4,007 (2)
Daimler Trucks NA (Freightliner Corporation)	Heavy duty trucks	Portland	3,900 (2)
United Parcel Service	Parcel delivery service	Portland	3,800 (5)
Blount International Inc	Construction and agriculture machinery	Portland	3,600 (4)
Safeway Inc, Portland division	Grocery	Clackamas	3,369 (4)
Southwest Washington Medical Center	Health care services	Vancouver	3,309 (2)
Portland Community College	Education	Portland	3,205 (2)
Veterans Health Administration	Health care services	Portland	3,174 (4)
Vancouver School District	Education	Vancouver	3,129 ⁽²⁾
Xerox Corp.	Technology and services	Wilsonville	3,000 (2)
Bonneville Power Administration (BPA)	Electrical Power Generation	Portland	3,000 ⁽³⁾
Regence BlueCross BlueShield of Oregon	Insurance carrier/medical services	Portland	2,677 ⁽³⁾
Albertsons Food Centers	Grocery	Regional	2,533 (4)
Hillsboro School District	Education	Hillsboro	2,500 (4)
Volt Service Group	Employment Services	Portland	2,500 (5)
Tri-Met	Mass Transit	Portland	2,476 ⁽²⁾
TriQuinet Semiconductor Inc.	Semiconductor manufacturing	Hillsboro	2,393 ⁽³⁾
The Standard	Insurance	Portland	2,352 ⁽²⁾
Portland General Electric	Utility	Portland	2,100 (2)
Flir Systems Inc	Thermal imaging and broadcast cameras	Wilsonville	2,079 ⁽³⁾
IDT Inc.	Semiconductor manufacturing	Hillsboro	2,004 (3)
PCC Structurals Inc	Aircraft parts, turbine manufacturing	Portland	2,000 (4)

(1) Source: Oregon Employment Department, http://www.qualityinfo.org/olmisj/CES; data for April 2012; may include part-time, seasonal and temporary employees.

(2) Source: Portland Business Journal "Largest Employers of Portland metro" list; published May 18, 2012.

(3) Source: Portland Business Journal "2012 Book of Lists;" 2011 employment numbers.

(4) Source: Hoover's business database, February 2012.

(5) Source: Portland Business Alliance Portland Metro Area Largest Employers 2008, Published September 2008.

Building Permits. Residential building permits are an indicator of growth within a region. The number and valuation of new single-family and multi-family residential building permits in the County are listed below:

		Resi	dential Buil	ding Pe	rmits	
	New	<u>Single Family</u>	<u>New Multi Family</u>		Total	
Year	Number	Construction Cost	Number	Units	Construction Cost	Construction Cost
2012 (1)	399	\$ 94,700,955	43	1,294	\$ 110,876,272	\$ 205,577,227
2011	502	112,329,367	32	94	8,157,668	120,487,035
2010	521	115,174,079	32	714	90,417,365	205,591,444
2009	519	108,317,996	26	82	10,719,951	119,037,947
2008	790	159,532,046	89	2,253	419,061,617	578,593,663
2007	1,567	322,008,282	197	3,166	355,427,900	677,436,182

Multnomah Residential Building Permits

(1) As of July 31, 2012.

Source: U.S. Census Bureau, September 2012.

Higher Education. Institutions of higher learning in the Portland PMSA include independent institutions such as Reed College and Lewis and Clark College, and church-affiliated institutions such as the University of Portland, Warner Pacific College, and Columbia Pacific College. Portland State University and the University of Oregon Health Sciences Center, both of which are part of the Oregon State System of Higher Education, are also located in the Portland PMSA. Clackamas Community College operates its 17-building main campus in Oregon City. Clackamas Community College, Portland Community College and Mt. Hood Community College are part of the State's community college system.

Transportation. The Portland area is a major transportation hub of the Pacific Northwest. Located at the confluence of the Columbia and Willamette rivers, Portland is approximately 110 river miles from the Pacific Ocean at Astoria. Major north-south (I-5) and east-west (I-84) highways connect the area with other major metropolitan areas of the western states. BNSF Railway Company (Burlington Northern Santa Fe) and Union Pacific railroads provide rail freight service to the area and Amtrak provides rail passenger service. Interstate bus transportation is available through Greyhound and local bus service is provided by the Tri-County Metropolitan Transportation District (Tri-Met).

Commercial air transportation is available at Portland International Airport ("PDX"). PDX, operated by the Port of Portland (the "Port"), is served by 17 scheduled passenger air carriers and three charter services. Fourteen cargo carriers service PDX. The Port also operates three general aviation airports in Troutdale, Hillsboro and Mulino. The Hillsboro Airport, 29 miles west of the City, is the State's second busiest general aviation site and maintains the largest corporate jet fleet in the state.

Superfund. Superfund sites are listed on the National Priories List ("NPL") upon completion of hazard ranking system screening, public solicitation of comments about the proposed site, and after all comments have been addressed. The identification of a site for the NPL is intended primarily to guide the U.S. Environmental Protection Agency (EPA) in determining which sites warrant further investigation, identifying remedial actions, notifying the public, and serving notice to potentially responsible parties. Inclusion of a site on the NPL does not in itself reflect a judgment of the activities of its owner or operator. There are two superfund sites inside the County; however, the County has no legal or financial responsibility for the superfund sites.

Additional information pertaining to the superfund sites is available at local libraries, the Oregon Department of Environmental Quality or the EPA Region 10 Superfund Records Center.

The Initiative and Referendum Process

Article IV, Section 1 of the Oregon Constitution reserves to the people of the State the initiative power to amend the State Constitution or to enact legislation by placing measures on the statewide general election

ballot for consideration by the voters. Oregon law therefore permits any registered Oregon voter to file a proposed initiative with the Oregon Secretary of State's office without payment of fees or other burdensome requirements. Consequently, a large number of initiative measures are submitted to the Oregon Secretary of State's office, and a much smaller number of petitions obtain sufficient signatures to be placed on the ballot.

Because many proposed statewide initiative measures are submitted to the Oregon Secretary of State's office that that do not qualify for the ballot, the County does not formally or systematically monitor the impact of those measures or estimate their financial effect prior to the time the measures qualify for the ballot. The County also does not formally or systematically monitor efforts to qualify measures for the ballot that would initiate new provisions for, or amend, the County's charter and ordinances. Consequently, the County does not ordinarily disclose information about proposed initiative measures that have not qualified for the ballot.

Pursuant to ORS 250.125, a five-member Committee composed of the Secretary of State, the State Treasurer, the Director of the Department of Revenue, the Director of the Department of Administrative Services, and a local government representative must prepare an estimate of the direct financial impact of each measure ("Financial Estimate Statements") to be printed in the voters' pamphlet and on the ballot.

Initiative Process

To place a proposed statewide initiative on a general election ballot, the proponents must submit to the Secretary of State initiative petitions signed by the number of qualified voters equal to a specified percentage of the total number of votes cast for all candidates for governor at the gubernatorial election at which a governor was elected for a term of four years next preceding the filing of the petition with the Secretary of State. For the 2012 general election, the requirement was eight percent (116,284 signatures) for a constitutional amendment measure and six percent (87,213 signatures) for a statutory initiative. Any elector may sign an initiative petition for any measure on which the elector is entitled to vote. Statewide initiatives may only be filed for general elections in even-numbered years. The next general election for which statewide initiative petitions may be filed will be in November 2014.

A statewide initiative petition must be submitted to the Secretary of State not less than four months prior to the general election at which the proposed measure is to be voted upon. As a practical matter, proponents of an initiative have approximately two years in which to gather the necessary number of signatures. State law permits persons circulating initiative petitions to pay money to persons obtaining signatures for the petition. Once an initiative measure has gathered a sufficient number of signatures and qualified for placement on the ballot, the State is required to prepare a formal estimate of the measure's financial impact. Typically, this estimate is limited to an evaluation of the direct dollar impact.

Historical Initiative Petitions. Historically, a larger number of initiative measures have qualified for the ballot than have been approved by the electors. According to the Elections Division of the Secretary of State, the total number of initiative petitions that qualified for the ballot and the numbers that passed in recent general elections are as follows:

Number of Year of General Election	Number of Initiatives that Qualified	Initiatives that were Approved
2004	6	2
2006	10	3
2008	8	0
2010	4	2
2012	7	2

Historical Initiative Petitions

NOTE: The Secretary of State posts a listing of initiatives on its web site: www.sos.state.or.us. Source: Elections Division, Oregon Secretary of State, Initiative, Referendum and Referral Log, Elections Division. *Recent Initiative Petitions.* Two initiative measures were approved at the November 6, 2012 election (Measure 79 and Measure 85). These measures may have a fiscal impact on the State's General Fund which could have an impact on the County. The County cannot estimate at this time what such impact would be, if any.

Measure 79 amends the Constitution, prohibiting real estate transfer taxes, fees, other assessments, except those operative on December 31, 2009. The measure prohibits the State from imposing taxes, fees, or assessments on the transfer of any interest in real property. Local governments are already prohibited from imposing fees of this type.

Measure 85 amends the Constitution, allocating corporate income/excise tax "kicker" refund to additionally fund K through 12 public education. The financial impact of this measure is indeterminate because it is affected by unknown future events. The "corporate kicker" would be retained in the General Fund instead of being returned to corporate income and excise taxpayers. The Legislature has full discretion over how it allocates General Fund moneys, including the total amount allocated to K through 12 public education.

Home Rule Charter

In addition to statutory and constitutional changes by the Legislative Assembly and the initiative and referendum process, nine of Oregon's counties have adopted "home rule" charters, wherein voters have the power to adopt, amend, revise or repeal their own county government charter by majority vote. County charters may provide for the exercise by the county of authority over matters of county concern. The County adopted its charter in 1967. A copy of the County Charter is available upon request from the County.

Legal Matters and Litigation

Legal Matters

Legal matters incident to the authorization, issuance and sale of Obligations are subject to the approving legal opinion of Special Counsel, substantially in the form attached hereto as Appendix A. Special Counsel has reviewed this document only to confirm that the portions of it describing the Obligations and the authority to issue them conform to the Obligations and the applicable laws under which they are issued.

Litigation

There is no litigation pending questioning the validity of the Obligations nor the power and authority of the County to issue the Obligations. There is no litigation pending which would materially affect the finances of the County or affect the County's ability to meet debt service requirements on the Obligations.

Under the Oregon law local public bodies, such as the County, are subject to the following limits on liability. The State of Oregon is subject to different limits.

Personal Injury and Death Claim. The liability of a local public body and its officers, employees and agents acting within the scope of their employment or duties, to any *single claimant* for covered personal injury or death claims (and not property claims) arising out of a single accident or occurrence may not exceed \$500,000, for causes of action arising on or after July 1, 2009, and before July 1, 2010. From July 1, 2010 through June 30, 2015, this cap increases incrementally to \$666,700. The liability limits to *all claimants* for covered personal injury or death claims (and not property claims) arising from a single accident or occurrence increase from \$1 million, for causes of action arising on or after July 1, 2009, and before July 1, 2010, incrementally to \$1,333,300, for causes of action arising on or after July 1, 2014, and before July 1, 2015.

For causes of action arising on or after July 1, 2015, the liability limits for both a single claimant and all claimants will be adjusted based on a determination by a State Court Administrator of the percentage increase or decrease in the cost of living for the previous calendar year as provided in the statutory formula. The adjustment may not exceed 3% for any year.

Property Damage or Destruction Claim. The liability of a public body and its officers, employees and agents acting within the scope of their employment or duties, for covered claims for damage and destruction of property that arise from causes of action arising on or after July 1, 2009 are as follows: (a) \$100,000, adjusted as described below, to any single claimant, and (b) \$500,000, adjusted as described below, to all claimants.

Beginning in 2010, these liability limits shall be adjusted based on a determination by a State Court Administrator of the percentage increase or decrease in the cost of living for the previous calendar year as provided in the statutory formula. The adjustment may not exceed 3% for any year.

Tax Matters

Opinion of Special Counsel

In the opinion of Hawkins Delafield & Wood LLP, Special Counsel to the County, under existing statutes and court decisions and assuming continuing compliance with certain tax covenants described herein, (i) the portion of the payments made under the Financing Agreement designated and constituting interest ("Interest") pursuant to Section 103 of the Internal Revenue Code of 1986, as amended (the "Code"), and (ii) Interest is not treated as a preference item in calculating the alternative minimum tax imposed on individuals and corporations under the Code; such Interest, however, is included in the adjusted current earnings of certain corporations for purposes of calculating the alternative minimum tax imposed on such corporations. In rendering its opinion, Special Counsel has relied on certain representations, certifications of fact, and statements of reasonable expectations made by the County in connection with the Obligations, and Special Counsel has assumed compliance by the County with certain ongoing covenants to comply with applicable requirements of the Code to assure the exclusion of Interest from gross income under Section 103 of the Code.

In addition, in the opinion of Special Counsel to the County, under existing statutes, Interest is exempt from State of Oregon personal income tax.

Special Counsel expresses no opinion regarding any other Federal or state tax consequences with respect to the Obligations. Special Counsel renders its opinion under existing statutes and court decisions as of the issue date, and assumes no obligation to update, revise or supplement its opinion to reflect any action hereafter taken or not taken, or any facts or circumstances that may hereafter come to its attention, or changes in law or in interpretations thereof that may hereafter occur, or for any other reason. Special Counsel expresses no opinion on the effect of any action hereafter taken or not taken in reliance upon an opinion of other counsel on the exclusion from gross income for Federal income tax purposes of Interest, or under state and local tax law.

Certain Ongoing Federal Tax Requirements and Covenants

The Code establishes certain ongoing requirements that must be met subsequent to the issuance and delivery of the Obligations in order that Interest be and remain excluded from gross income under Section 103 of the Code. These requirements include, but are not limited to, requirements relating to use and expenditure of gross proceeds of the Obligations, yield and other restrictions on investments of gross proceeds, and the arbitrage rebate requirement that certain excess earnings on gross proceeds be rebated to the Federal government. Noncompliance with such requirements may cause Interest to become included in gross income for Federal income tax purposes retroactive to the issue date of the Obligations, irrespective of the date on which such noncompliance occurs or is discovered. The County has covenanted to comply with certain applicable requirements of the Code to assure the exclusion of Interest from gross income under Section 103 of the Code.

Certain Collateral Federal Tax Consequences

The following is a brief discussion of certain collateral Federal income tax matters with respect to the Obligations. It does not purport to address all aspects of Federal taxation that may be relevant to a particular owner of an Obligation. Prospective investors, particularly those who may be subject to special rules, are advised to consult their own tax advisors regarding the Federal tax consequences of owning and disposing of the Obligations.

Prospective owners of the Obligations should be aware that the ownership of such obligations may result in collateral Federal income tax consequences to various categories of persons, such as corporations (including S corporations and foreign corporations), financial institutions, property and casualty and life insurance companies, individual recipients of Social Security and railroad retirement benefits, individuals otherwise eligible for the earned income tax credit, and taxpayers deemed to have incurred or continued indebtedness to purchase or carry obligations the interest on which is excluded from gross income for Federal income tax purposes. Interest may be taken into account in determining the tax liability of foreign corporations subject to the branch profits tax imposed by Section 884 of the Code.

Original Issue Discount

"Original issue discount" ("OID") is the excess of the sum of all amounts payable at the stated maturity of a Obligation (excluding certain "qualified stated interest" that is unconditionally payable at least annually at prescribed rates) over the issue price of that maturity. In general, the "issue price" of a maturity means the first price at which a substantial amount of the Obligations of that maturity was sold (excluding sales to bond houses, brokers, or similar persons acting in the capacity as underwriters, placement agents, or wholesalers). In general, the issue price for each maturity of Obligations is expected to be the initial public offering price set forth on the cover page of the Official Statement. Special Counsel further is of the opinion that, for any Obligations having OID (a "Discount Obligation"), OID that has accrued and is properly allocable to the owners of the Discount Obligations under Section 1288 of the Code is excludable from gross income for Federal income tax purposes to the same extent as other Interest.

In general, under Section 1288 of the Code, OID on a Discount Obligation accrues under a constant yield method, based on periodic compounding of interest over prescribed accrual periods using a compounding rate determined by reference to the yield on that Discount Obligation. An owner's adjusted basis in a Discount Obligation is increased by accrued OID for purposes of determining gain or loss on sale, exchange, or other disposition of such Obligation. Accrued OID may be taken into account as an increase in the amount of tax-exempt income received or deemed to have been received for purposes of determining various other tax consequences of owning a Discount Obligation even though there will not be a corresponding cash payment.

Owners of Discount Obligations should consult their own tax advisors with respect to the treatment of original issue discount for Federal income tax purposes, including various special rules relating thereto, and the state and local tax consequences of acquiring, holding, and disposing of Discount Obligations.

Bond Premium

In general, if an owner acquires a Obligation for a purchase price (excluding accrued interest) or otherwise at a tax basis that reflects a premium over the sum of all amounts payable on the Obligation after the acquisition date (excluding certain "qualified stated interest" that is unconditionally payable at least annually at prescribed rates), that premium constitutes "bond premium" on that Obligation (a "Premium Obligation"). In general, under Section 171 of the Code, an owner of a Premium Obligation must amortize the bond premium over the remaining term of the Premium Obligation, based on the owner's yield over the remaining term of the Premium Obligation determined based on constant yield principles (in certain cases involving a Premium Obligation callable prior to its stated maturity date, the amortization period and yield may be required to be determined on the basis of an earlier call date that results in the lowest yield on such bond). An owner of a Premium Obligation must amortize the bond premium by offsetting the qualified stated interest allocable to each interest accrual period under the owner's regular method of accounting against the bond premium allocable to that period. In the case of a tax-exempt Premium Obligation, if the bond premium allocable to an accrual period exceeds the qualified stated interest allocable to that accrual period, the excess is a nondeductible loss. Under certain circumstances, the owner of a Premium Obligation may realize a taxable gain upon disposition of the Premium Obligation even though it is sold or redeemed for an amount less than or equal to the owner's original acquisition cost. Owners of any Premium Obligations should consult their own tax advisors regarding the treatment of bond premium for Federal income tax purposes, including various special rules relating thereto, and state and local tax consequences, in connection with the acquisition, ownership, amortization of bond premium on, sale, exchange, or other disposition of Premium Obligations.

Information Reporting and Backup Withholding

Information reporting requirements apply to interest paid on tax-exempt obligations, including the Obligations. In general, such requirements are satisfied if the interest recipient completes, and provides the payor with, a Form W-9, "Request for Taxpayer Identification Number and Certification," or if the recipient is one of a limited class of exempt recipients. A recipient not otherwise exempt from information reporting who fails to satisfy the information reporting requirements will be subject to "backup withholding," which means that the payor is required to deduct and withhold a tax from the interest payment, calculated in the manner set forth in the Code. For the foregoing purpose, a "payor" generally refers to the person or entity from whom a recipient receives its payments of interest or who collects such payments on behalf of the recipient.

If an owner purchasing an Obligation through a brokerage account has executed a Form W-9 in connection with the establishment of such account, as generally can be expected, no backup withholding should occur. In any event, backup withholding does not affect the excludability of the interest on the Obligations from gross income for Federal income tax purposes. Any amounts withheld pursuant to backup withholding would be allowed as a refund or a credit against the owner's Federal income tax once the required information is furnished to the Internal Revenue Service.

Miscellaneous

Tax legislation, administrative actions taken by tax authorities, or court decisions, whether at the Federal or state level, may adversely affect the tax-exempt status of Interest under Federal or state law or otherwise prevent beneficial owners of the Obligations from realizing the full current benefit of the tax status of such Interest. In addition, such legislation or actions (whether currently proposed, proposed in the future, or enacted) and such decisions could affect the market price or marketability of the Obligations.

Prospective purchasers of the Obligations should consult their own tax advisors regarding the foregoing matters.

Continuing Disclosure

The Securities and Exchange Commission Rule 15c2-12 (the "Rule") requires at least annual disclosure of current financial information and timely disclosure of certain events with respect to the Obligations. Pursuant to the Rule, the County has agreed to provide audited financial information and certain financial information or operating data at least annually, and timely notice of certain events (collectively, "Continuing Disclosure") to the Municipal Securities Rulemaking Board ("MSRB") through its Electronic Municipal Market Access system (so long as such method of disclosure continues to be approved by the Securities and Exchange Commission for such purposes).

Prior Undertakings. Prior to July 1, 2009, Continuing Disclosure filings were required to be made with four nationally recognized municipal securities information repositories ("NRMSIRs"). Beginning July 1, 2009, Continuing Disclosure is required to be filed with the MSRB's Electronic Municipal Market Access system. The County has entered into prior undertakings to provide Continuing Disclosure filings for 15 separate bond issues which were outstanding in any of the previous five years. All of the County's undertakings require its annual Continuing Disclosure filing within 270 days of the end of the Fiscal Year (March 27).

Compliance with Prior Undertakings – The County's compliance with its prior Continuing Disclosure undertakings in the previous five years is shown in the following table.

	Date of	Date of		Date of Con	tinuing Disc	losure Filing	
Bond Issue	Issue	Maturity	2007	2008	2009	2010	2011
General Obligation Bond	ls:						
Series 1996A	10/01/96	10/01/07	03/17/11	04/03/09	NR	NR	NR
Series 1996B	10/01/96	10/01/08	03/17/11	04/03/09	12/21/09	NR	NR
Series 1999	02/01/99	04/30/10	03/17/11	04/03/09	12/21/09	11/14/12	NR
Series 2010	03/31/10	10/01/16	NR	NR	NR	10/17/12	10/17/12
Full Faith and Credit Ob	oligations:						
Series 1998	02/01/98	02/01/10	03/17/11	04/03/09	12/21/09	11/14/12	NR
Series 1999A	04/01/99	08/01/09	03/17/11	04/03/09	12/21/09	NR	NR
Series 2000A	04/01/00	04/01/10	03/14/11	04/03/09	12/21/09	11/14/12	NR
Series 2003	05/15/03	07/01/13	03/17/11	04/03/09	12/21/09	10/17/12	10/17/12
Series 2004	10/01/04	08/01/19	03/17/11	04/03/09	12/21/09	10/17/12	10/17/12
Series 2010A	03/31/10	06/01/17	NR	NR	NR	10/17/12	10/17/12
Series 2010B	12/14/10	06/01/30	NR	NR	NR	NR	10/17/12
Pension Obligations:							
Series 1999	12/01/99	06/01/30	03/17/11	04/03/09	12/21/09	10/17/12	10/17/12
Revenue Bonds							
Series 1998	10/01/98	10/01/14	03/17/11	11/14/12	12/21/09	11/14/12	11/14/12
Series 2000A	11/01/00	12/30/11	03/17/11	05/05/09	11/14/12	11/14/12	11/14/12
Series 2000B	11/01/00	12/30/11	03/17/11	05/05/09	11/14/12	11/14/12	11/14/12

The County has implemented new procedures to maintain compliance in the future, including adding an internal control procedure on Continuing Disclosure that is described in the position description for the Deputy Chief Financial Officer. A copy of the form of the County's Continuing Disclosure Certificate for the Obligations is attached hereto as Appendix D.

Financial Advisor

In connection with the authorization and issuance of the Obligations, the County has retained Seattle-Northwest Securities Corporation, Portland, Oregon, as its financial advisor (the "Financial Advisor").

The Financial Advisor is not obligated to undertake, and has not undertaken, either to make an independent verification of or to assume responsibility for, the accuracy, completeness, or fairness of the information contained in this Official Statement.

Purchaser of the Obligations

The Obligations are being purchased by J.P. Morgan Securities LLC at a price of \$148,446,679.95 and will be reoffered at a price of \$149,112,817.55. The purchaser of the Obligations may offer and sell the Bonds to certain dealers (including dealers depositing the Obligations into investment trusts) and others at prices lower than the initial offering prices corresponding to the yields set forth on page i of this Official Statement, and such initial offering prices may be changed from time to time by such purchaser. After the initial public offering, the public offering prices may be varied from time to time.

In connection with the offering of the Obligations, the purchaser of the Bonds may overallot or effect transactions which stabilize or maintain the market price of the Obligations at levels above that which might otherwise prevail in the open market. Such stabilizing, if commenced, may be discontinued or recommenced at any time.

Certificate with Respect to Official Statement

At the time of the original delivery of and payment for the Obligations, the County will deliver a certificate of its authorized representative addressed to the Underwriter to the effect that he has examined this Official Statement and the financial and other data concerning the County contained herein and that to the best of his knowledge and belief, (i) the Official Statement, both as of its date and as of the date of delivery of the Obligations, does not contain any untrue statement of a material fact or omit to state a material fact necessary to make the statements therein, in the light of the circumstances under which they were made, not misleading and (ii) between the date of the Official Statement and the date of delivery of the Obligations there has been no material adverse change in the affairs (financial or other), financial condition or results of operations of the County except as set forth in or contemplated by the Official Statement.

Appendix A

Form of Special Counsel Opinion

(This page left blank intentionally)

December 13, 2012

Multnomah County 501 SE Hawthorne Blvd., Suite 531 Portland, Oregon 97214-3501

Re: Multnomah County, Oregon \$128,000,000 Full Faith and Credit Obligations, Series 2012

Ladies and Gentlemen:

We have acted as special counsel to the Multnomah County, Oregon (the "County") in connection with the Tax-Exempt Financing Agreement (the "Financing Agreement") by and between the County and U.S. Bank National Association as escrow agent (the "Escrow Agent"), dated as of December 13, 2012. The Financing Agreement and an Escrow Agreement (the "Escrow Agreement") by and between the County and the Escrow Agent, dated as of December 13, 2012 authorize the Full Faith and Credit Obligations, Series 2012 (the "Obligations"), which are dated December 13, 2012, and which are in the aggregate principal amount of \$128,000,000. The Obligations represent undivided proportional interests in the Financing Payments to be made by the County pursuant to the Financing Agreement. The Obligations are issued pursuant to Oregon Revised Statutes Section 271.390, Resolution No. 2012-178 adopted by the Board of Commissioners of the County on October 18, 2012 (the "Resolution"), the Financing Agreement and the Escrow Agreement. Capitalized terms not otherwise defined herein shall have the meanings ascribed thereto in the Escrow Agreement.

We have examined the applicable law, a duly certified transcript of proceedings of the County, prepared in part by us, and other documents which we deem necessary to render this opinion.

With respect to the Obligations, addressed and delivered this date to the underwriter, we have not been engaged or undertaken to review the accuracy, completeness, or sufficiency of the official statement or other offering material which has been supplied to the purchasers of the Obligations, and we express no opinion relating thereto.

As to questions of fact material to our opinion, we have relied on representations of the County contained in the Resolution, the Financing Agreement, the Escrow Agreement and other certified proceedings and certifications of officials of the County and others furnished to us without undertaking to verify such representations and certifications by independent investigation.

On the basis of the foregoing examination, and in reliance thereon, and on the basis of our examination of such other matters of fact and questions of law as we deem relevant under the circumstances, and subject to the limitations expressed herein, we are of the opinion, under existing law, as follows:

A. The Resolution, the Financing Agreement and the Escrow Agreement have been legally authorized and issued under and pursuant to the constitution and statutes of the State of Oregon, and are valid and legally binding obligations of the County enforceable against the County in accordance with their terms, subject to: (i) bankruptcy, insolvency, fraudulent conveyance, reorganization, moratorium and other laws affecting creditors' rights generally (whether now or hereafter in existence); (ii) the application of equitable principles and the exercise of judicial discretion in appropriate cases; (iii) common law and statutes affecting the enforceability of contractual obligations generally; and (iv) principles of public policy concerning, affecting, or limiting the enforcement of rights or remedies against governmental entities such as the County.

B. The Obligations represent proportional ownership interests in financing payments to be made by the County pursuant to the Financing Agreement (the "Financing Payments"). The Financing Payments for the Obligations are payable from the general non-restricted revenues of the County and other funds, including but not limited to Vehicle Registration Fees, which may be available for that purpose, including any taxes levied within the restrictions of Sections 11 and 11b, Article XI of the Constitution of the State of Oregon. The obligation of the County to make payments is a full faith and credit obligation of the County, and is not subject to annual appropriation. The registered owners of the Obligations do not have a lien or security interest on the property financed and refinanced with the proceeds of the Obligations.

C. Under existing statutes and court decisions and assuming continuing compliance with certain tax covenants described below, (i) the portion of the Financing Payments designated as and constituting interest received by the holders of the Obligations ("Interest") is excluded from gross income for Federal income tax purposes pursuant to Section 103 of the Internal Revenue Code of 1986, as amended (the "Code"), and (ii) Interest is not treated as a preference item in calculating the alternative minimum tax imposed on individuals and corporations under the Code; however, such Interest is included in the adjusted current earnings of certain corporations for purposes of calculating the alternative minimum tax imposed on such corporations. In rendering our opinion, we have relied on certain representations, certifications of fact, and statements of reasonable expectations made by the County and others in connection with the Obligations, and we have assumed compliance by the County with certain ongoing covenants to comply with applicable requirements of the Code to assure the exclusion of Interest from gross income under Section 103 of the Code.

The Code establishes certain requirements that must be met subsequent to the issuance and delivery of the Obligations in order that, for Federal income tax purposes, Interest not be included in gross income pursuant to Section 103 of the Code. These requirements include, but are not limited to, requirements relating to the use and expenditure of proceeds of the Obligations, restrictions on the investment of proceeds of the Obligations prior to expenditure and the requirement that certain earnings be rebated to the Federal government. Noncompliance with such requirements may cause Interest to become subject to Federal income taxation retroactive to the date of issue of the Obligations, irrespective of the date on which such noncompliance occurs or is ascertained.

On the date of delivery of the Obligations, the County will execute a Tax Certificate (the "Tax Certificate") containing provisions and procedures pursuant to which such requirements can be

December 13, 2012 Page 3

satisfied. In executing the Tax Certificate, the County covenants that it will comply with the provisions and procedures set forth therein and that they will do and perform all acts and things necessary or desirable to assure that Interest will, for Federal income tax purposes, be excluded from gross income.

In rendering the opinion in paragraph C hereof, we have relied upon and assumed (i) the material accuracy of the representations, statements of intention and reasonable expectation, and certifications of fact contained in the Tax Certificate with respect to matters affecting the status of Interest, and (ii) compliance by the County with the procedures and covenants set forth in the Tax Certificate as to such tax matters.

D. Interest is exempt from Oregon personal income tax.

We note that the County **has not** designated the Financing Agreement as a "qualified tax-exempt obligation" within the meaning of Section 265(b)(3)(B) of the Code.

Except as stated in paragraphs C and D above, we express no opinion as to any other Federal, state or local tax consequences arising with respect to the Obligations or the ownership or disposition thereof. We render our opinion under existing statutes and court decisions as of the issue date, and we assume no obligation to update, revise or supplement this opinion after the issue date to reflect any action hereafter taken or not taken, or any facts or circumstances, or any change in law or in interpretations thereof, or otherwise, that may hereafter arise or occur, or for any other reason. Furthermore, we express no opinion herein as to the effect of any action hereafter taken or not taken in reliance upon an opinion of counsel other than ourselves on the exclusion from gross income for Federal income tax purposes of Interest.

This opinion is given as of the date hereof, and we assume no obligation to update, revise or supplement this opinion to reflect any action hereafter taken or not taken, or any facts or circumstances that may hereafter come to our attention or any changes in law that may hereafter arise or occur or for any other reason.

This opinion is limited to matters of Oregon law and applicable federal law, and we assume no responsibility as to the applicability of laws of other jurisdictions.

This opinion is provided to you as a legal opinion only, and not as a guaranty or warranty of the matters discussed herein. No opinions may be inferred or implied beyond the matters expressly stated herein. No qualification, limitation or exception contained herein shall be construed in any way to limit the scope of the other qualifications, limitations and exceptions. For purposes of this opinion, the terms "law" and "laws" do not include unpublished judicial decisions, and we disclaim the effect of any such decision on the opinions expressed.

We have acted solely as special counsel to the County regarding the sale and issuance of the Obligations and have not represented any other party in connection with the Obligations.

We have not been engaged or undertaken to review the accuracy, completeness, or sufficiency of the official statement or other offering materials relating to the Obligations, and we express no opinion relating thereto. We express no opinion as to the creditworthiness of the County, the investment quality of the Obligations or the adequacy of the security for the Obligations. December 13, 2012 Page 4

The opinions expressed herein are solely for your benefit in connection with the above referenced financing and may not be relied on in any manner or for any purpose by any person or entity other than the addressees listed above and the owners of the Obligations, nor may copies be furnished to any other person or entity, without the prior written consent of Hawkins Delafield & Wood LLP.

Very truly yours,

Appendix B

Financial Statements

The County's Auditor has not performed any further review of the County's financial statements since the date of the audit contained herein.

(This page left blank intentionally)

MULTNOMAH COUNTY, OREGON

COMPREHENSIVE ANNUAL FINANCIAL REPORT

FOR THE FISCAL YEAR ENDED JUNE 30, 2011

ELECTED OFFICIALS - MULTNOMAH COUNTY OREGON



JEFF COGEN Chair



DEBORAH KAFOURY Commissioner District 1

STEVE MARCH

Auditor



LORETTA SMITH Commissioner District 2



JUDY SHIPRACK Commissioner District 3



MICHAEL SCHRUNK District Attorney



Prepared by: Department of County Management Mindy Harris, Chief Financial Officer 501 SE Hawthorne Blvd, Suite 531 Portland, Oregon 97214

DAN STATON Sheriff



Commissioner District 4





MULTNOMAH COUNTY, OREGON **Comprehensive Annual Financial Report** For the Year Ended June 30, 2011 Table of Contents

INTRODUCTORY SECTION

Letter of Transmittal	1
GFOA Certificate of Achievement	8
Organizational Charts	9
List of Principal Officers	12
-	
FINANCIAL SECTION	
Independent Auditor's Report	13
Management's Discussion and Analysis	15
Basic Financial Statements:	
Government-wide Financial Statements:	
Statement of Net Assets	30
Statement of Activities	31
Fund Financial Statements: Balance Sheet – Governmental Funds	22
Reconciliation of the Balance Sheet to the	33
	25
Statement of Net Assets	35
Statement of Revenues, Expenditures, and	
Changes in Fund Balances – Governmental	
Funds	36
Reconciliation of the Statement of Revenues,	
Expenditures, and Changes in Fund Balances	
of Governmental Funds to the Statement of	
Activities	38
Statement of Revenues, Expenditures, and	
Changes in Fund Balances - Budget and Actual -	
General Fund	40
Statement of Revenues, Expenditures, and	
Changes in Fund Balances - Budget and Actual -	
Federal and State Program Fund	41
Statement of Revenues, Expenditures, and	
Changes in Fund Balances - Budget and Actual -	
Library Fund	42
Statement of Net Assets - Proprietary Funds	43
Statement of Revenues, Expenses, and Changes	
in Fund Net Assets - Proprietary Funds	44
Statement of Cash Flows - Proprietary Funds	45
Statement of Fiduciary Net Assets -	
Fiduciary Funds	46

Notes to Basic Financial Statements Required Supplementary Information	47 84
Combining and Individual Fund Statements and Schedules:	
Combining Balance Sheet –	
Nonmajor Governmental Funds	85
Combining Statement of Revenues, Expenditures,	85
and Changes in Fund Balances –	
Nonmajor Governmental Funds	86
Noninajor Governmentai Punds	80
Nonmajor Special Revenue Funds:	
Combining Balance Sheet	87
Combining Statement of Revenues, Expenditures,	
and Changes in Fund Balances	89
Schedule of Revenues, Expenditures, and	
Changes in Fund Balances - Budget and Actual:	
Strategic Investment Program Fund	91
Road Fund	92
Emergency Communications Fund	93
Bicycle Path Construction Fund	94
Recreation Fund	95
County School Fund	96
Animal Control Fund	97
Willamette River Bridges	98
Special Excise Tax Fund	99
Land Corner Preservation Fund	100
Inmate Welfare Fund	101
Justice Services Special Operations Fund	102
Debt Service Funds:	
Combining Balance Sheet – Nonmajor Debt	
Service Funds	103
Combining Statement of Revenues, Expenditures,	
and Changes in Fund Balances - Nonmajor	
Debt Service Funds	104
Schedule of Revenues, Expenditures, and	
Changes in Fund Balances - Budget and Actual:	105
Revenue Bond Fund	105
Capital Debt Retirement Fund	106

General Obligation Bond Fund...... 107 PERS Pension Bond Fund (Major Fund)...... 108

MULTNOMAH COUNTY, OREGON Table of Contents (continued)

Nonmajor Capital Projects Funds:

Enterprise Funds:

Internal Service Funds:

Agency Funds:

Funds:

Combining Balance Sheet 109

and Changes in Fund Balances 110

Capital Acquisition Fund 112 Asset Preservation Fund...... 113

Capital Improvement Fund (Major Fund)...... 114

Fund...... 115 Mid County Service District No. 14 Fund 116 Behavioral Health Managed Care Fund...... 117

Combining Statement of Net Assets 118 Combining Statement of Revenues, Expenses, and Changes in Fund Net Assets 119 Combining Statement of Cash Flows...... 120 Schedule of Revenues, Expenditures, and Changes in Fund Balances - Budget and Actual: Risk Management Fund

Fleet Management Fund 122 Information Technology Fund 123 Mail/Distribution Fund 124 Facilities Management Fund...... 125

Combining Balance Sheet 126

Liabilities 127

Schedule by Function and Activity 129

Schedule of Changes by Function and Activity 131

Combining Statement of Changes in Assets and

Capital Assets Used in the Operation of Governmental

Schedule of Revenues, Expenditures, and Changes

in Fund Balances - Budget and Actual: Dunthorpe-Riverdale Service District No. 1

Combining Statement of Revenues, Expenditures,

Changes in Fund Balances - Budget and Actual: Financed Projects Fund 111

Schedule of Revenues, Expenditures, and

Other Schedules:	
Schedule of Property Tax Collections and	
Outstanding Balances	132
Schedule of General Obligation Bonds and Bond	
Interest Coupon Transactions	133
Schedule of General Obligation Bonds	
Outstanding	134
Schedule of Capitalized Lease Purchases	
Outstanding	13
Schedule of Revenue Bonds Outstanding	13
Schedule of Full Faith and Credit Bonds	
Outstanding	13
Schedule of Loans Outstanding	13
STATISTICAL INFORMATION SECTION	
Net Assets by Component -	
Last Ten Fiscal Years	14
Changes in Net Assets -	
Last Ten Fiscal Years	14
Fund Balances, Governmental Funds -	
Last Ten Fiscal Years	14
Changes in Fund Balances, Governmental Funds -	
Last Ten Fiscal Years	14
Program Revenues by Function/Program -	
Last Ten Fiscal Years	15
Tax Revenues by Source, Governmental Funds -	
Last Ten Fiscal Years	15
Assessed Valuation and Actual Values of Taxable	
Property - Last Ten Fiscal Years	15
Property Tax Levies And Collections -	
Last Ten Fiscal Years	15
Property Tax Rates - Direct and Overlapping	
Governments - Last Ten Fiscal Years	15
Principal Taxpayers -	
Current Year and Ten Years Ago	15
Ratios of Outstanding Debt by Type	
Last Ten Fiscal Years	15
Ratios of General Bonded Debt Outstanding -	
Last Ten Fiscal Years	15
Pledged-Revenue Coverage	
Last Ten Fiscal Years	15

Legal Debt Margin mormation -	
Last Ten Fiscal Years	160
Computation of Direct and Overlapping Debt	162

Level Data Manda Lafe and de

121

MULTNOMAH COUNTY, OREGON Table of Contents (continued)

Demographic and Economic Statistics -	
Last Ten Calendar Years	163
Principal Employers -	
Current Year and Ten Years Ago	164
Full Time Equivalent County Employees by	
Function/Program and Bargaining Unit -	
Last Ten Fiscal Years	165
Operating Indicators by Function/Program -	
Last Ten Fiscal Years	167
Capital Asset and Infrastructure Statistics by	
Function/Program - Last Ten Fiscal Years	171

AUDIT COMMENTS AND FEDERAL GRANT PROGRAMS Audit Comments: Report of Independent Certified Public

Report of Independent Certified Public	
Accountants on the County's Compliance and	d
on Internal Control Over Financial Reporting	
Based on an Audit of Basic Financial	
Statements Performed In Accordance with	
Oregon Auditing Standards	173

Federal Grant Programs:

Report of Independent Certified Public	
Accountants on Internal Control Over Financial	
Reporting and Compliance and Other Matters	
Based on an Audit of Financial Statements	
Performed in Accordance with Government	
Auditing Standards	175
Report of Independent Certified Public	
Accountants on the County's Compliance	
with Requirements That Could Have a Direct	
and Material Effect on Each Major Program	
and on Internal Control Over Compliance in	
Accordance with OMB Circular A-133	177
Schedule of Expenditures of Federal Awards	179
Notes to Schedule of Expenditures of Federal	
Awards	188
Schedule of Findings and Questioned Costs	190
Summary Schedule of Prior Audit Findings	
and Questioned Costs	192

INTRODUCTORY SECTION



Department of County Managment

MULTNOMAH COUNTY OREGON 501 SE Hawthorne Blvd, Suite 531 Portland, Oregon 97214 (503) 988-3312 phone (503) 988-3292 fax

November 22, 2011

Honorable County Chair, Board of County Commissioners and Citizens of Multnomah County, Oregon

We are pleased to submit the Comprehensive Annual Financial Report of Multnomah County, Oregon, for the fiscal year ended June 30, 2011, together with the opinion thereon of our independent certified public accountants, Moss Adams LLP. This report, required by Oregon Revised Statutes 297.425, is prepared by the Department of County Management. Also included are Audit Comments and Disclosures required under the Minimum Standards for Audits of Oregon Municipal Corporations Section of the Oregon Administrative Rules.

In addition, the County is required to have a comprehensive single audit of its Federal Assistance Programs in accordance with the Single Audit Act, Office of Management and Budget (OMB) Circular A-133 and the provisions of <u>Government Auditing Standards</u> promulgated by the U.S. Comptroller General as they pertain to financial and compliance audits. A report on the County's compliance with applicable Federal laws and regulations related to the Single Audit Act, OMB Circular A-133 is included with this report beginning on page 175.

This report is prepared in conformance with the guidelines for financial reporting developed by the Government Finance Officers Association of the United States and Canada and the principles established by the Governmental Accounting Standards Board (GASB), including all effective GASB pronouncements. It presents fairly the financial position of the various funds of the County at June 30, 2011, and the results of operations of such funds and the cash flows of the proprietary fund types for the year then ended in conformity with accounting principles generally accepted in the United States of America (US GAAP). The report consists of management's representations concerning the finances of the County. Consequently, management assumes full responsibility for the completeness and reliability of all information presented in this report. To provide a reasonable basis for making these representations, County management has established a comprehensive internal control framework that is designed both to protect the County's assets from loss, theft, or misuse and to compile sufficient reliable information for the preparation of the County's financial statements. Because the cost of internal controls should not outweigh their benefits, the County's comprehensive framework of internal controls has been designed to provide reasonable assurance that the financial statements will be free from material misstatement. As management, we assert that, to the best of our knowledge and belief, this financial report is complete and reliable in all material respects.

US GAAP requires that management provide a narrative introduction, overview, and analysis to accompany the basic financial statements in the form of Management's Discussion and Analysis (MD&A). This letter of transmittal is designed to complement MD&A and should be read in conjunction with it. Multnomah County's MD&A can be found immediately following the independent auditors' report. Unless otherwise noted, dollar amounts are expressed in thousands.

PROFILE OF MULTNOMAH COUNTY, OREGON

Multnomah County, incorporated in 1854, is located in northwestern Oregon at the confluence of the Columbia and Willamette rivers, approximately 110 river miles and 80 highway miles from the Pacific Ocean. The County covers 465 square miles, and serves a population of 730,140 residents. The cities of Portland and Gresham are the largest incorporated cities in the County.

Multnomah County is governed according to its Home Rule Charter. The County's charter, adopted in January 1967, has had several subsequent amendments. The County is governed by a Board of County Commissioners consisting of four non-partisan members elected from designated districts within the County and the Chair of the Board, elected at large. The Board of County Commissioners conducts all legislative business of the County.

Multnomah County provides a full range of services, including public safety protection; corrections and probation; construction and maintenance of roads, highways, bridges and other infrastructure; health and social services; library and community enhancement; and internal business support. Certain sanitary and lighting services are provided as legally separate Service District Authorities, which function, in essence, as departments of the County and therefore are included in the County's financial statements as component units. Also included in the County's financial statements is information on the Library Foundation, a tax-exempt foundation whose primary purpose is to support the County's libraries through raising, receiving, administering and disbursing funds, grants, bequests and gifts for the benefit of the County libraries. The County also maintains a Hospital Facilities Authority whose primary purpose is to issue conduit debt for health care facilities. The Hospital Facilities Authority is also considered a component unit but it is not included in the County's found in formation on these legally separate entities can be found in onte l of the notes to the financial statements.

The County's budget is prepared on the modified accrual basis of accounting. In accordance with State statutes, the County budgets all funds except trust and agency funds. The County budget is adopted by the Board of County Commissioners by department for each fund. The expenditure appropriations lapse at the end of the fiscal year. Additional resources and corresponding appropriations may be added to the budget during the fiscal year through a supplemental budget process. Original and supplemental budgets may be modified during the fiscal year by the use of appropriation transfers between categories. The appropriation transfers must be approved by the Board of County Commissioners in public meetings. During the fiscal year, one supplemental budget was adopted.

Budget to actual comparisons are provided in this report for each individual governmental and proprietary fund for which an appropriated annual budget has been adopted. The General fund, Federal State Program special revenue fund and the Library special revenue fund budget to actual comparisons are provided on pages 40-42 as part of the basic financial statements for the governmental funds. For all other governmental funds with appropriated annual budgets, this comparison is presented in the governmental fund subsection of this report, which starts on page 85.

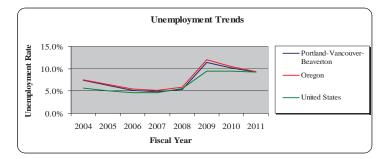
FACTORS AFFECTING FINANCIAL CONDITION

Local Economy: The Portland metropolitan area is the financial, trade, transportation and service center for Oregon, southwest Washington State and the Columbia River basin. Its manufacturing base includes electronics, machinery, transportation equipment, and fabricated metals.

The Portland-Vancouver-Beaverton PMSA's (Primary Metropolitan Statistical Area) economy showed signs of stabilization during fiscal year 2011. Like the rest of the nation, the region continues to experience declining real estate values and frustratingly high levels of unemployment. The economic performance of the region has, historically, lagged the rest of the nation and tends to

exhibit more extreme highs and lows. Housing prices in the Portland-Vancouver-Beaverton PMSA, for example, did not fall as rapidly as in other parts of the country, but have now caught up with national trends. It is likely that the local economy will continue to see a slow recovery that is protracted and uneven for the foreseeable future.

The area's unemployment rate has remained elevated for the past three years. As of June 30, 2011 the Portland-Vancouver-Beaverton PMSA's unemployment rate was at 9.2%, down one percentage point from 10.2% a year ago, but still much higher than the 5.3% in 2008. The unemployment rate for the area is slightly better than the State of Oregon (at 9.4%) and matches the national average of 9.2%. The chart below compares the area's unemployment rate to the rates for the state and nation.



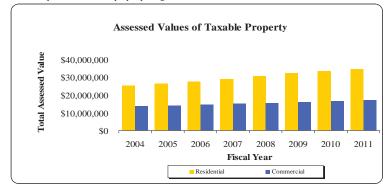
Financial outlook: Multnomah County has been fortunate to have weathered the economic recession better than many local governments. The County has closed significant budget gaps forecast in recent fiscal years while maintaining a wide array of health, social, and public safety services. Prudent financial planning, careful management of long term liabilities, and a low inflation environment left the County a modest and more manageable \$5.4 million General Fund budget gap for fiscal year 2012. This gap was closed through a management wage freeze, reorganizations, eliminating positions by increasing management span of control, drawing down beginning working capital in internal service funds, and higher business income tax collections. The current forecast assumes slow growth in employment and personal income over the next few years. Barring a "double dip" recession or unexpected significant reductions in State or Federal funding, the General Fund should be able to provide funding for the vast majority of current services in fiscal year 2013. The current five year forceast projects that expenditures will grow faster than revenues by \$3 to \$4.4 million per year from fiscal year 2014 to 2016.

The economic recession has had an impact on the County's revenue stream. The business income tax, in particular, has experienced significant volatility and declines since fiscal year 2008. However, the property tax, which accounts for approximately 65% of General Fund revenues, has remained relatively insulated from declining real estate values. Property taxes are governed by two state constitutional measures, Measure 5 and Measure 50, which set limits on the amount of tax that can be collected. In general, property taxable values cannot grow by more than 3% year over year. For the upcoming year, property tax collections are expected to grow by about 1.50% reflecting the constitutional growth limits combined with the fact that new construction is expected to remain at depressed levels.

The following chart highlights the County's residential and commercial assessed (taxable) values over the past eight years. Residential properties have experienced a 41.8% increase in taxable property values over an eight year period compared to a 27.5% increase for commercial property values over the same period. Because assessed values remain below real market values for most

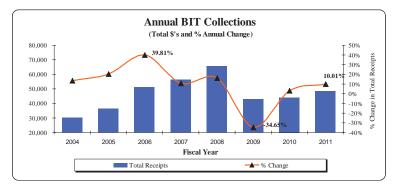
3

properties, property tax collections should be *relatively* inelastic despite falling real market values. It is important to note, though, that if real market values continue to decline there will eventually be an adverse impact on the rate of property tax growth.



Business income tax (BIT) is the second largest source of revenue in the General Fund and it is set at a rate of 1.45% of net income. BIT collections generally parallel the business cycle. Prior to the onset of the recession, fiscal year 2008 BIT collections were nearly \$66 million and had exhibited five years of double-digit growth. The following year they declined by nearly a third, with fiscal year 2009 collections coming in at just under \$43 million. For fiscal year 2011, collections have rebounded to nearly \$49 million.

The following chart highlights the volatility of BIT collections over the past eight years. Current forecasts assume slow to moderate growth in revenue, but collections are not expected to reach 2008 levels until fiscal year 2016 or 2017. The County has taken proactive measures to establish a separate contingency amount in the General fund to guard against further downturns in the BIT. For fiscal year 2012, this "BIT Stabilization Reserve" was set at \$4.9 million reflecting the difficulty of accurately forecasting this key revenue source.



4

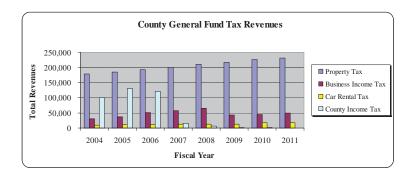
Motor vehicle rental taxes (MVRT) account for about 5% of ongoing General Fund revenues. In June, 2009 the Board increased the MVRT from 12.5% to 17.0% as part of balancing the fiscal year 2010 budget. The rate increase generated an additional \$4.2 million for the General Fund. MVRT collections are highly influenced by the economy. For example, MVRT collections declined for three consecutive years following the September 11, 2001 terrorist attacks. With the travel and tourism industry being particularly hard hit by the recession, tax collections declined by about 14.0% from fiscal year 2010. They rebounded by 3.7% in fiscal year 2011. The expectation is for MVRT to continue modest growth over the five year forecast period.

A number of years ago the County's Budget Office identified a "structural deficit" in the General Fund. This is chiefly the result of property tax limitation measures passed by Oregon voters in 1990 and 1997. As noted earlier, property taxes cannot grow (with a few exceptions) by more than 3% a year. Since property taxes make up a large percentage of General Fund revenues, the property tax limits have the effect of constraining overall revenue growth. The volatility of the BIT also factors into this equation. Expenditures, on the other hand, typically tend to grow faster than revenues.

The resulting "structural deficit" is forecast at \$3.0 million to \$4.4 million per year, or roughly 1% of revenues over the next five years. This represents the ongoing gap that exists before any Board actions required to balance revenues and expenditures. It is an estimate that takes into account the rate of inflation, growth in employee benefits and long term fixed costs. Because the budget, by state statute, must be balanced it is likely that the County will need to trim program spending, allocate one-time sources of revenue, or some combination thereof to bring expenditures in line with revenues. The County will only draw down on budgeted reserves under very limited circumstances to meet ongoing operational requirements.

The State of Oregon provides a significant portion of the County's funding, mostly recorded in the Federal and State Special Revenue fund. The State's General fund is highly dependent upon personal income taxes, with approximately 85% of State General fund revenue attributable to this tax. Heading into the 2011 legislative session, the state projected a \$3.5 billion deficit for the 2011-2013 biennium, or roughly a 22% shortfall. In anticipation of significant reductions, the Board of County Commissioners set aside \$4.2 million of one-time-only County General funds to ramp down state programs and another \$1.6 of ongoing County General funds to allow the Board to prioritize critical programmatic needs in its fiscal year 2012 adopted budget. On September 15, 2011 the Board approved implementation of \$12.6 million in state reductions, offset by \$6.9 million in additional state funds (dedicated to specific programs) and \$3.8 million from the County's General fund. The County expects further reductions after the February 2012 legislative session as well as for the second half of the biennium in fiscal year 2013.

In 2003 Multnomah County voters approved a temporary personal income tax of 1.25% on residents for fiscal years 2004, 2005, and 2006. The tax primarily provided support to the schools in the County but also provided support to the County's health, human services, and public safety programs. Fiscal year 2006 was the final year the tax was imposed, and in fiscal year 2011 the County's General fund recognized \$657 in collections on delinquent accounts as compared to \$905 in tax revenue in fiscal year 2010. The following graph highlights the County's major tax sources.



Financial and budget policies. The County has established financial and budget policies which are reviewed and adopted annually by the Board of County Commissioners in connection with the budget process. Some of the goals of the financial policies include preserving capital through prudent budgeting and financial management, achieving a stable balance between the County's ongoing financial commitments and the continuing revenues available to the County, and to leverage local dollars with Federal and State funding grants. Consistent application of these financial policies has helped ensure that the County has appropriately recorded and accounted for transactions in our financial statements.

The County's adopted financial and budget policies generally provide for the County to use one time only resources for costs that will not recur in future years. However, the policies allow the use of one-time only resources when, in the short term, it would be more beneficial to allocate such resources to the highest priority public services than to restrict them to non-recurring costs. The result of this practice is to expand operational levels and public expectations beyond the capacity of the organization, thereby providing continuing funding which can lead to future budget shortfalls. The 2011 adopted budget includes approximately \$23.4 million of one-time only funds. The majority of these one-time only funds are used for one-time-only expenses, including: \$4.9 million for the business income tax reserve, \$1.5 million for radio replacement and emergency management communications, \$1.4 million for detention electronics replacement, \$4.2 million to ramp down state programs, and \$600 for consolidation of the assessment and recording customer service area. A complete list of the uses of one-time-only funds can be found on pages 17 and 18 of the Budget Director's Message in the County's fiscal year 2012 adopted budget.

By adopting the financial and budget policies, the Board acknowledges that, to avoid financial instability, continuing requirements should be insulated from temporary fluctuations. Therefore one of the goals of the Board is to fund and maintain a General fund reserve designated as unappropriated fund balance and set at 10% of budgeted "corporate" revenues (i.e., property taxes, business income taxes, motor vehicle rental tax, interest and investment earnings) of the General fund. The reserve is to be used for periods where revenues experience significant declines or used for non-recurring extreme emergencies such as disaster relief. Maintaining an appropriate reserve also helps the County maintain its favorable bond ratings. Moody's Investor Services currently rates the County as Aaa, the highest possible rating, for general obligation debt and Aa1 (second highest) for full faith and credit debt. In addition, the County issued full faith and credit obligations in fiscal year 2011 and received a rating of AA from Standard & Poor's, which is their second highest rating and again indicates that the County's financial capacity to repay the debt obligations is very strong.

Long-term financial planning. The County's Chief Financial Officer and Budget Director work closely with the Board of County Commissioners and the Chair's Chief Operating Officer to develop short-term and long-term financial goals and to address the financial stability of the County. The County's Chief Financial Officer and Budget Director also meet with other local jurisdictions to confer on financial issues that either overlap or impact each entity.

Major initiatives. The "structural deficit," was a major focus for the County in closing an estimated \$45.9 million General fund shortfall in fiscal year 2009. However, Board actions taken over the past two years have significantly improved the County's financial condition. For the first time in recent years, the growth in economy-driven revenues, primarily the business income tax (BIT), and slower personal cost growth has eliminated the structural deficit. The ongoing structural deficit between General fund revenues and expenditures is approximately 2.0% annually.

The County's capital project initiatives include funding for improvements and construction on many of the County owned buildings, roads and Willamette River bridges. Included in the County's capital project plan is the replacement of an 85-year old Willamette River bridge, the Sellwood bridge. A regional funding plan is in place to secure the estimated \$290 million needed to fund the project. The cost includes the new bridge, an interchange where the bridge connects with Highway 43, right of way, design, and mitigating impacts to protected environmental resources. In addition, the 2009 State Legislature authorized the County's Sellwood Bridge. The Legislature also committed an appropriation of \$30,000 for improvements to the bridge interchange with state highway 43 which will limit the amount of local funds needed for the project. The Board is working with the County's federal representatives to secure an additional \$20,000 to offset construction costs. Other major nonroutine capital projects include the construction of the new East County Courthouse and the relocation of the County's information technology data center to the new Courthouse. Financing for these projects has been secured and the total construction costs are estimated at \$25,000 with 2012 – 2013 targeted for occupancy.

AWARDS AND ACKNOWLEDGEMENTS

Awards. The Government Finance Officers Association (GFOA) awarded a Certificate of Achievement for Excellence in Financial Reporting to the County for its comprehensive annual financial report (CAFR) for the year ended June 30, 2010. This was the twenty-sixth year that the County has received this prestigious award. In order to be awarded a Certificate of Achievement, the County published an easily readable and efficiently organized CAFR. This report satisfied both GAAP and applicable legal requirements.

A Certificate of Achievement is valid for a period of one year only. We believe that our current CAFR continues to meet the Certificate of Achievement Program's requirements and we are submitting it to the GFOA to determine its eligibility for another certificate.

Acknowledgements. The preparation of this report would not have been possible without the efficient and dedicated services of the employees in the Department of County Management who maintained the County's financial records and assisted in the preparation of this report. Special thanks are extended to the General Ledger Staff who were instrumental in preparing this report. Appreciation is also extended to the Chair of the Board, Board of County Commissioners, Department Directors, and other County personnel for their assistance and support in planning and conducting the financial operations of the County in a prudent manner.


Respectfully Submitted,

minder Hours Mindy Harris

Chief Financial Officer

ara Sitzpatrick

Cara Fitzpatrick Accounting Manager

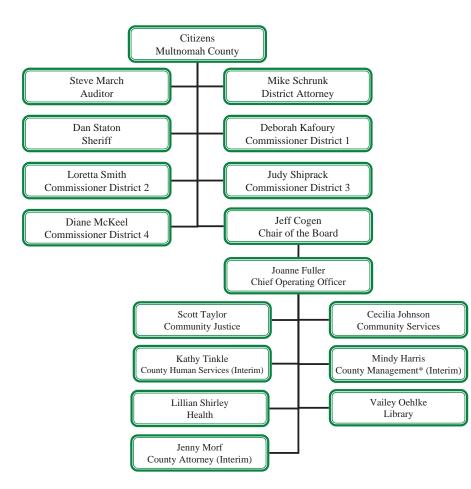


Certificate of

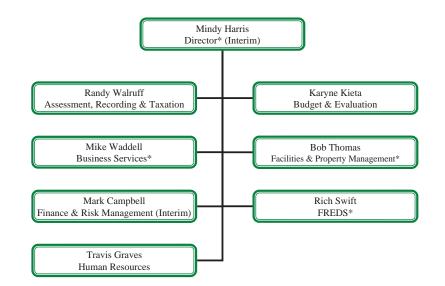


MULTNOMAH COUNTY, OREGON

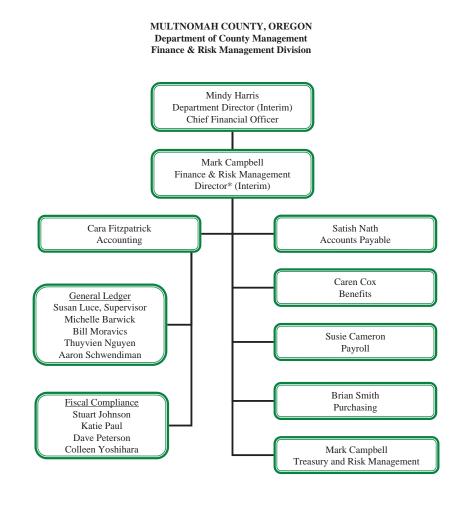




*As of July 1, 2011, the County implemented organizational changes affecting the structure of the Department of County Management.



*As of July 1, 2011, the County implemented organizational changes affecting the structure of the Department of County Management.



MULTNOMAH COUNTY, OREGON For the Year Ended June 30, 2011 Principal Officers

Title	Name	Term Expires
Board of County Commissioners		
Chair of Board	Jeff Cogen 501 SE Hawthorne Blvd, 6 th Floor Portland, OR 97214	12/31/2014
District No. 1	Deborah Kafoury 501 SE Hawthorne Blvd, 6 th Floor Portland, OR 97214	12/31/2012
District No. 2	Loretta Smith 501 SE Hawthorne Blvd, 6 th Floor Portland, OR 97214	12/31/2014
District No. 3	Judy Shiprack 501 SE Hawthorne Blvd, 6 th Floor Portland, OR 97214	12/31/2012
District No. 4	Diane McKeel 501 SE Hawthorne Blvd, 6 th Floor Portland, OR 97214	12/31/2012
Other Elected Officers		
County Auditor	Steve March 501 SE Hawthorne Blvd, 6 th Floor Portland, OR 97214	12/31/2014
County District Attorney	Michael D. Schrunk 1021 SW Fourth Avenue Portland, OR 97204-1976	12/31/2012
County Sheriff	Dan Staton 501 SE Hawthorne Blvd, 3 rd Floor Portland, OR 97214	12/31/2014
Other Appointed Officers		
Chief Financial Officer	Mindy Harris	Not elected
County Attorney	Jenny Morf (Interim)	Not elected

*As of July 1, 2011, the County implemented organizational changes affecting the structure of the Department of County Management.

WWW.MOSSADAMS.COM

MOSS ADAMS LLP Certified Public Accountants | Business Consultant

REPORT OF INDEPENDENT AUDITORS

Board of Commissioners Multnomah County, Oregon

We have audited the accompanying financial statements of the governmental activities, the business-type activities, each major fund, the aggregate remaining fund information, and the respective budgetary comparisons for the General Fund, the Federal and State Program Fund, and the Library Fund of Multnomah County (the "County") as of and for the year ended June 30, 2011, which collectively comprise the County's basic financial statements as listed in the table of contents. These financial statements are the responsibility of the County's management. Our responsibility is to express opinions on these financial statements based on our audit. We did not audit the financial statements of The Library Foundation, which represent 100% of the assets, net assets, and revenues of the discrete component unit. Those statements were audited by other auditors, whose report thereon has been furnished to us, and our opinion, insofar as it relates to the amounts included for The Library Foundation, is based on the report of other auditors.

We conducted our audit in accordance with auditing standards generally accepted in the United States of America and the standards applicable to financial audits contained in *Government Auditing Standards*, issued by the Comptroller General of the United States. The financial statements of The Library Foundation were not audited in accordance with *Government Auditing Standards*. Those standards require that we plan and perform the audit to obtain reasonable assurance about whether the financial statements are free of material misstatement. An audit includes consideration of internal control over financial reporting as a basis for designing audit procedures that are appropriate in the circumstances, but not for the purpose of expressing an opinion on the effectiveness of the County's internal control over financial reporting. Accordingly, we express no such opinion. An audit includes examining, on a test basis, evidence supporting the amounts and disclosures in the financial statement, assessing the accounting principles used and significant estimates made by management, as well as evaluating the overall financial statement presentation. We believe that our audit and the report of other auditors provide a reasonable basis for our opinions.

In our opinion, based on our audit and the report of other auditors, the financial statements referred to above present fairly, in all material respects, the respective financial position of the governmental activities, the business-type activities, the discretely presented component unit, each major fund, and the aggregate remaining fund information of Multnomah County, as of June 30, 2011, and the respective changes in financial position and cash flows where applicable thereof, and the respective budgetary comparisons for the General Fund, the Federal and State Program Fund, and the Library Fund for the year then ended in conformity with accounting principles generally accepted in the United States of America.

FINANCIAL SECTION

13



WWW.MOSSADAMS.COM

MOSS-ADAMS LLP

In accordance with *Government Auditing Standards*, we have also issued our report dated November 22, 2011 on our consideration of the County's internal control over financial reporting and on our tests of its compliance with certain provisions of laws, regulations, contracts, and grant agreements and other matters. The purpose of that report is to describe the scope of our testing of internal control over financial reporting and compliance and the results of that testing, and not to provide an opinion on the internal control over financial reporting on compliance. That report is an integral part of an audit performed in accordance with *Government Auditing Standards* and should be considered in assessing the results of our audit.

The management's discussion and analysis and OPEB information on pages 15 through 29 and 84 are not a required part of the basic financial statements but are supplementary information required by accounting principles generally accepted in the United States of America. We have applied certain limited procedures to this information, which consisted principally of inquiries of management regarding the methods of measurement and presentation of the required supplementary information. However, we did not audit the information and express no opinion on it.

Our audit was conducted for the purpose of forming an opinion on the financial statements that collectively comprise Multnomah County's basic financial statements. The introductory section, combining and individual fund statements and schedules, other schedules, statistical information, and schedule of expenditures of federal awards which is required by the U.S. Office of Management and Budget Circular A-133, *Audits of States, Local Governments, and Non-Profit Organizations,* are presented for purposes of additional analysis and are not a required part of the basic financial statements. The combining and individual fund statements and schedules of the save schedules, and schedule of expenditures of federal awards which is required by the U.S. Office of the basic financial statements. The combining and individual fund statements and schedules, other schedules, and schedule of expenditures of federal awards have been subjected to the auditing procedures applied in the audit of the basic financial statements taken as a whole. The introductory section and statistical information have not been subjected to the auditing procedures applied in the audit of the basic financial statements and, accordingly, we express no opinion on them.

James C. Layarotta

For Moss Adams LLP Eugene, Oregon November 22, 2011



Department of County Managment MULTNOMAH COUNTY OREGON

501 SE Hawthorne Blvd, Suite 531 Portland, Oregon 97214 (503) 988-3312 phone (503) 988-3292 fax

MANAGEMENT'S DISCUSSION AND ANALYSIS

As management of Multnomah County, Oregon, we offer readers of the County's financial statements this narrative overview and analysis of the financial activities of the County for the fiscal year ended June 30, 2011. We encourage readers to consider the information presented here in conjunction with the additional information that we have furnished in our letter of transmittal, which can be found on pages 1-7 of this report. All dollar amounts, unless otherwise indicated, are expressed in thousands.

Financial Highlights

- Multnomah County's assets exceeded its liabilities at June 30, 2011, by \$790,284 (net assets). Of this
 amount, \$23,541 is restricted for capital improvement projects, \$9,108 is restricted for improvements
 to roads, bridges and bike paths, \$7,831 is restricted for future years' debt service, and \$9,326 is
 restricted for various community support and other programs.
- Total net assets increased by \$57,572 or 8% in fiscal year 2011. The primary reasons for the increase over the prior year are discussed in more detail below.
- Health Services charges for services increased by \$6,821 or 10% over the prior year. Approximately
 \$5,000 of this increase can be attributed to increased Federally Qualified Health Centers (FQHC)
 wraparound billable Managed Care visits of 15% over the prior year, with 44% of the increased
 encounters a result of a new health clinic opened during fiscal year 2011. There was also a 1%
 increase in the prospective payment system (PPS) billable rate per visit increased in 2011, and a 9%
 Multicare Dental enrollment increase resulted in an additional \$619 in capitation revenue for the year.
 These increased revenues are offset by increased expenses of \$13,712, or 10%.
- Another significant increase in charges for services includes \$8,024 in Roads and Bridges, or 725%. The increase is a result of a new vehicle registration fee, established to provide funds for the replacement of the Sellwood Bridge. The \$19/year fee began in fiscal year 2011, and will be in place for 20 years to provide resources for construction and subsequent debt service requirements.
- Capital grants and contributions increased by \$13,530 over the prior year, or 469%. The increase is
 primarily attributable to significant improvements on the Broadway Bridge to add tracks for the
 Portland Streetcar. These improvements, totaling \$13,539 in fiscal year 2011, were performed by the
 City of Portland, and have been recognized as capital contributions on the Statement of Activities. The
 project was not yet complete as of June 30, 2011, so these improvements are included as construction
 in progress on the Statement of Net Assets.
- Net assets for business-type activities increased by \$3,758 or 22% in fiscal year 2011. The increase is primarily attributable to the Behavioral Health Managed Care fund where the total revenues exceeded total expenditures by \$3,450. The increase is due to a significant increase in the number of clients enrolled in the Department of County Human Services Verity mental health program. Total Verity enrollment increased by 20% over the prior year due to policy changes at the State for mental health enrollment. Also, changes in the methodology to calculate the liability for incurred but not reported

(IBNR) claims resulted in an overall net increase to net assets for the Behavioral Health Managed fund.

- Total assets for business-type activities increased by \$6,677 or 31% over the prior year and total
 liabilities increased by \$2,919 or 64% from fiscal year 2010. Both increases are directly attributable
 to the early receipt of a fiscal year 2012 allotment payment in the Behavioral Health Managed Care
 fund. The \$4,032 allotment payment for the Verity enrollment in the Oregon Health Plan (OHP) was
 received at the end of the fiscal year and increased deferred revenues and cash in the Behavioral
 Health Managed Care fund. The changes to the methodology for the calculation of the IBNR claims
 payable decreased total liabilities by \$1,008 in this fund.
- As of the close of the current fiscal year, the County's governmental funds reported combined ending fund balances of \$210,735, an increase of \$23,506 or 13%.
- At the end of the current fiscal year, unassigned fund balance for the General Fund was \$44,576, or
 approximately 14% of both total General Fund expenditures and total "corporate" revenues of General
 Fund. Corporate revenues include Property Tax, Business Income Tax, Motor Vehicle Rental Tax,
 State Revenue Sharing, and Interest Earnings, revenues that are available for general use and over
 which the Board has complete discretion. This balance is consistent with the County's finance and
 budget policies requiring a 10% reserve.

Overview of the Financial Statements

This discussion and analysis is intended to serve as an introduction to Multnomah County's basic financial statements. The County's basic financial statements are comprised of three components: 1) government-wide financial statements, 2) fund financial statements, and 3) notes to the basic financial statements. This report also contains other supplementary information in addition to the basic financial statements themselves.

Government-wide financial statements. The government-wide financial statements are designed to provide readers with a broad overview of the County's finances, in a manner similar to a private-sector business.

The *Statement of Net Assets* presents information on all of the County's assets and liabilities, with the difference between the two reported as net assets. Over time, increases or decreases in net assets may serve as a useful indicator of whether the financial position of the County is improving or deteriorating.

The Statement of Activities presents information showing how the County's net assets changed during the most recent fiscal year. All changes in net assets are reported as soon as the underlying event giving rise to the change occurs, regardless of the timing of related cash flows. Thus, revenues and expenses are reported in this statement for some items that will only result in cash flows in future fiscal periods (e.g., uncollected taxes and earned but unused vacation leave).

Both of the government-wide financial statements distinguish functions of the County that are principally supported by taxes and intergovernmental revenues (*governmental activities*) from other functions that are intended to recover all or a significant portion of their costs through user fees and charges (*business-type activities*). The governmental activities of the County include general government, health and social services, public safety and justice, community services, roads and bridges, and libraries. The business-type activities of the County include sanitary sewer and street lighting districts, and a behavioral health managed care operation.

The government-wide financial statements include not only the County itself (known as the *primary government*), but also a legally separate sanitary sewer district and a legally separate street lighting district, for which the County is financially accountable. The statements also include a legally separate, tax exempt foundation whose purpose is to support the County's libraries through raising, receiving, administering and

disbursing funds, grants, bequests and gifts for the benefit of the County libraries. Financial information for the two *blended component units* and one *discretely presented component unit* is reported separately from the financial information presented for the County itself.

The government-wide financial statements can be found on pages 30-32 of this report.

Fund financial statements. A *fund* is a grouping of related accounts that is used to maintain control over resources that have been segregated for specific activities or objectives. The County, like other state and local governments, uses fund accounting to ensure and demonstrate compliance with finance-related legal requirements. All of the funds of the County can be divided into three categories: governmental funds, proprietary funds, and fiduciary funds.

Governmental funds. Governmental funds are used to account for essentially the same functions reported as *governmental activities* in the government-wide financial statements. However, unlike the government-wide financial statements focus on *near-term inflows and outflows of spendable resources*, as well as on *balances of spendable resources* available at the end of the fiscal year. Such information may be useful in evaluating the County's near-term financing requirements.

Because the focus of governmental funds is narrower than that of the government-wide financial statements, it is useful to compare the information presented for the *governmental funds* with similar information presented for *governmental activities* in the government-wide financial statements. By doing so, readers may better understand the long-term impact of the government's near-term financing decisions. Both the governmental fund statement of revenues, expenditures, and changes in fund balances provide a reconciliation to facilitate this comparison between *governmental funds* and *governmental activities*.

The County maintains 23 individual governmental funds. Information is presented separately in the governmental funds balance sheet and in the governmental funds statement of revenues, expenditures, and changes in fund balances for the General Fund, the Federal State Program Fund, the Library fund, the PERS Pension Bond Fund and the Capital Improvement Fund, which are considered to be major governmental funds. Data from the remaining governmental funds (non-major governmental funds) are combined into a single aggregated presentation. Individual fund data for each of these nonmajor governmental funds is provided in the form of *combining statements* elsewhere in this report.

The County adopts an annual appropriated budget for all funds. A budgetary comparison statement has been provided for each fund to demonstrate compliance with this budget.

The basic governmental fund financial statements and respective reconciliations can be found on pages 33-39 of this report.

Proprietary funds. The County maintains two different types of proprietary funds. Enterprise funds are used to report the same functions presented as *business-type activities* in the government-wide financial statements. The County uses enterprise funds to account for its sewer and lighting operations, and for behavioral health managed care services. Internal service funds are an accounting device used to accumulate and allocate costs internally among the County's various functions. The County uses *internal service funds* to account for its risk management activities, fleet operations, telephone and data processing systems, mail distribution, and facilities management operations. Because these services predominantly benefit governmental rather than business-type functions, they have been included within governmental activities in the government-wide financial statements.

Proprietary funds provide the same type of information as the government-wide financial statements, only in more detail. The enterprise fund financial statements provide aggregate information for the sewer and lighting districts and the behavioral health fund. The internal service funds are also combined into a single, aggregated

presentation in the proprietary fund financial statements. Individual fund data for the proprietary and internal service funds is provided in the form of combining statements elsewhere in this report.

The basic proprietary fund financial statements can be found on pages 43-45 of this report.

Fiduciary funds. Fiduciary funds are used to account for resources held for the benefit of parties outside the County. Fiduciary funds are *not* reflected in the government-wide financial statements because the resources of those funds are *not* available to support County programs. The accounting used for fiduciary funds is similar to that used for proprietary funds.

The basic fiduciary fund financial statements can be found on page 46 of this report. The combining balance sheet for agency funds and combining statement of changes in assets and liabilities for agency funds can be found on pages 126-127 of this report.

Notes to the financial statements. The notes provide additional information that is essential to a full understanding of the financial data provided in the government-wide and fund financial statements. The notes to the financial statements can be found beginning on page 47 of this report.

The combining statements referred to earlier in connection with nonmajor governmental funds and internal service funds are presented immediately following the notes to the basic financial statements. Combining and individual fund statements and schedules can be found beginning on page 85 of this report.

Required Supplementary Information (RSI)

In addition to the basic financial statements and accompanying notes, this report also presents certain *required supplementary information* concerning the County's progress in funding its other post employment healthcare benefits obligations. Required supplementary information can be found on page 84.

Government-wide Financial Analysis

As noted earlier, net assets may serve over time as a useful indicator of the County's financial position. The County's assets exceeded liabilities by \$790,284 at the close of the most recent fiscal year.

Multnomah County's Net Assets

	Governmental Activities			ss- Type vities	Total		
	2011	2010	2011	2010	2011	2010	
Current and other assets	\$ 503,996	\$ 468,665	\$24,924	\$18,163	\$ 528,920	\$ 486,828	
Capital assets	755,558	735,358	3,612	3,696	759,170	739,054	
Total assets	1,259,554	1,204,023	28,536	21,859	1,288,090	1,225,882	
Long-term liabilities outstanding	359,269	360,839	7	16	359,276	360,855	
Other liabilities	131,055	127,768	7,475	4,547	138,530	132,315	
Total liabilities	490,324	488,607	7,482	4,563	497,806	493,170	
Net assets:							
Invested in capital assets, net of							
related debt	637,922	620,544	3,612	3,696	641,534	624,240	
Restricted	49,806	103,600	-	-	49,806	103,600	
Unrestricted	81,502	(8,728)	17,442	13,600	98,944	4,872	
Total net assets	\$ 769,230	\$ 715,416	\$21,054	\$17,296	\$ 790,284	\$ 732,712	

The largest portion of the County's net assets, approximately 81%, reflects investment in capital assets (land, work in progress, buildings, improvements, machinery and equipment, bridges and infrastructure), net of accumulated depreciation, and the outstanding debt used to acquire the assets in the amount of \$641,534 as compared to \$624,240 a year ago. The County uses these capital assets to provide services to its citizens; consequently, these assets are not available for future spending. Although the County's investment in its capital assets is reported net of related debt, it should be noted that resources needed to repay this debt must be provided from other sources, since the capital assets themselves cannot be used to liquidate these liabilities.

The County's restricted net assets in the amount of \$49,806 or approximately 6% are restricted for capital projects, debt service, and various community support programs. Restricted net assets represent resources that are subject to external restrictions on how they may be used. The remaining balance is the County's unrestricted net assets of \$98,944 or approximately 13%. At the end of the current year, the County is able to report positive balances in the three categories of net assets for governmental and business-type activities.

Total net assets increased by \$57,572 during the current fiscal year. This increase is attributable to the factors discussed in the financial highlights section of management's discussion and analysis.

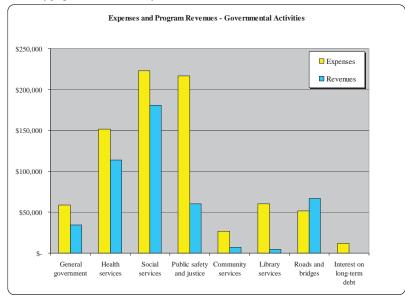
On the following page is a summary of the County's changes in net assets for fiscal years 2010 and 2011.

	Multnomah (County's Cha	nges in Net A	Assets			
	Governmental Activities			ss-type vities	Total		
	2011	2010	2011	2010	2011	2010	
Revenues:							
Program revenues:							
Charges for services	\$135,657	\$115,554	\$47,289	\$44,081	\$182,946	\$159,635	
Operating grants and contributions	316,218	299,735	-	-	316,218	299,735	
Capital grants and contributions	16,415	2,885	36	133	16,451	3018	
General revenues:							
Taxes:							
Property taxes	276,851	275,295	-	-	276,851	275,295	
Business income taxes	48,570	44,150	-	-	48,570	44,150	
Other taxes	48,350	43,997	-	-	48,350	43,997	
State government shared revenues	7,423	7,768	-	-	7,423	7,768	
Grants and contributions not							
restricted to specific programs	1	27	-	-	1	27	
Interest and investment earnings	2,946	2,589	115	128	3,061	2,717	
Miscellaneous	667	1,665	871	7	1,538	1,672	
Gain on sale of capital assets	175	228	-		175	228	
Total revenues	853,273	793,893	48,311	44,349	901,584	838,242	
Expenses:							
General government	58,642	59,572	-	-	58,642	59,572	
Health services	151,327	137,615	-	-	151,327	137,615	
Social services	222,515	224,928	-	-	222,515	224,928	
Public safety and justice	216,403	210,079	-	-	216,403	210,079	
Community services	26,683	22,796	-	-	26,683	22,796	
Library services	60,343	56,548	-	-	60,343	56,548	
Roads and bridges	51,772	49,571	-	-	51,772	49,571	
Interest on long-term debt	11,774	12,800	-	-	11,774	12,800	
Dunthorpe-Riverdale Service							
District Number 1	-	-	486	516	486	516	
Mid County Service District							
Number 14	-	-	427	403	427	403	
Behavioral Health Managed Care	-	-	43,640	39,207	43,640	39,207	
Total expenses	799,459	773,909	44,553	40,126	844,012	814,035	
Increase (decrease) in net assets	53,814	19,984	3,758	4,223	57,572	24,207	
Beginning net assets	715,416	695,432	17,296	13,073	732,712	708,505	
Ending net assets	\$769,230	\$715,416	\$21,054	\$17,296	\$790,284	\$732,712	

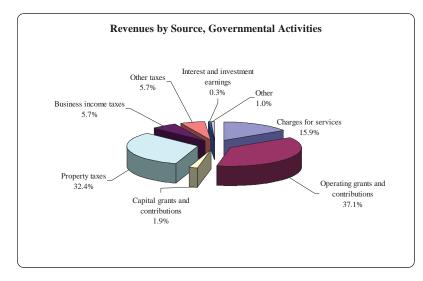
Governmental activities. Governmental activities increased the County's net assets by \$53,814; key elements of this increase are highlighted below:

- Fees, fines and charges for services increased by \$20,103 or 36%. The increase is related to Roads and Bridges which increased \$8,024 or 725% over the prior year, which represents the collection of a new vehicle registration fee dedicated to the construction of the Sellwood bridge replacement project. Also included in the increase is \$6,821 in Health Services, which was primarily the result of increased billable encounters in the County's health clinics. Approximately 44% of the increased encounters were a result of a new health clinic opened during fiscal year 2011 in the County's Rockwood neighborhood.
- Capital grants and contributions increased by \$13,530, or 469%. The increase is primary related to
 improvements to the Broadway bridge to install tracks for the Portland Streetcar, and represents work
 completed by the City of Portland.
- Business income taxes increased by \$4,420 or 10% from the prior year as the economy continues to rebound. Prior to fiscal year 2009, business income tax revenues grew at an average of 20% annually over the past five years. However, as the economic recession set in during fiscal year 2009, the County's business income tax revenues plummeted.

The graph below and on the following page, shows the County's Governmental Activities expenses and revenues by program area and revenue by sources.



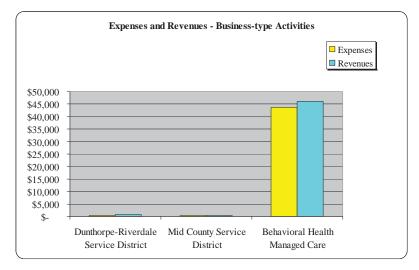
20

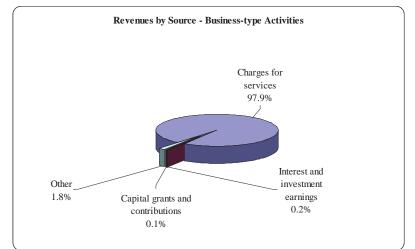


Business-type activities. Business-type activities increased the County's net assets by \$3,758, compared to an increase of \$4,223 in the prior year. The primary reasons for the current year's increase are:

- The Behavioral Health Managed Care fund manages the insurance for Medicaid and Oregon Health Plan enrolled members within Multnomah County. Verity Integrated Behavioral Healthcare Systems works with the Oregon Health Plan to manage mental health services. Net assets in this fund increased by \$3,450 as compared to an increase of \$3,845 in the prior year. During fiscal year 2011, the enrollment in the Verity increased by approximately 20% as a result of policy changes at the State for enrollment.
- The Dunthorpe-Riverdale Service District's revenue source is primarily sewer assessments collected through property taxes. During fiscal year 2011 the District collected \$816 in fines, fees and charges for services which is essentially unchanged from the prior year's collection of \$809.
- The Mid County Service District's revenue source is primarily street lighting assessments collected through property taxes. During fiscal year 2011 the District collected \$363 in fines, fees and charges for services which is an increase of \$22 or 6% over the prior year collections of \$341. This increase is attributable to an increase in user fees from \$45 to \$48 per household.
- Interest revenue decreased by \$13 as interest rates fell from .57% in June 2010 to .53% in June 2011. Interest is allocated based on the average daily cash balance and the average monthly yield of the County's investment portfolio.

The following graphs show the County's Business-type Activities expenses and revenues by program area and revenue by sources.





Financial Analysis of the Government's Funds

As noted earlier, the County uses fund accounting to ensure and demonstrate compliance with finance-related legal requirements.

Governmental funds. The focus of the County's governmental funds is to provide information on near-term inflows, outflows, and balances of spendable resources. Such information is useful in assessing the County's financing requirements. In particular, unreserved fund balance may serve as a useful measure of a government's net resources available for spending at the end of the fiscal year.

As of the end of the current fiscal year, the County's governmental funds reported combined ending fund balances of \$210,735, an increase of \$23,506 over the prior year. Approximately 31% or \$65,178 of this total amount constitutes *assigned and unassigned fund balances*, which is available for spending at the government's discretion. Unassigned fund balances are amounts available in the General Fund, while assigned fund balances are amounts available for discretionary spending because it has already been dedicated to 1) to prepaid items and inventories (\$1,891), 2) to pay for ongoing capital projects (\$42,278), 3) to pay debt service (\$73,529), 3) to pay for improvements to roads, bridges or bike paths (\$18,108), or 4) to pay for various community support and other programs (\$9,751). Additional information on the County's fund balances can be found in note 3.G on page 76 of this report.

The General Fund is the chief operating fund of the County. At the end of the current fiscal year, unassigned fund balance was \$44,576 in the General Fund or approximately 98% of the total fund balance of \$45,717. As a measure of the General Fund's liquidity, it may be useful to compare fund balance to total fund expenditures. Unreserved fund balance represents 13% of total General Fund expenditures.

The fund balance of the County's General Fund decreased by \$13,698 due to unrestricted Health Department clinic fees and the related expenditures that were reclassified from the Federal State Program Special Revenue fund to the General Fund in fiscal year 2011. The reclassification of the Health Department's program was related to the County's implementation of GASB No. 54, *Fund Balance Reporting and Governmental Fund Type Definitions*. This decrease is offset by increases in property taxes of \$4,329 and business income taxes of \$4,420.

The Federal and State Program Special Revenue Fund has a total fund balance of \$8,172, of which \$439 is unspendable due to balances reported for prepaid items and inventories. The restricted balance of \$8,045 includes grants and other amounts received in advance that are restricted to specific purposes by external parties. In general, Federal revenues are closely matched with Federal expenditures. The remaining deficit balance of \$312 is reported as unassigned because the total unspendable and restricted amounts were greater than the total ending fund balance. Ending fund balance in the Federal and State Program fund increased over the prior year by \$2,230 or 38% primarily due to unspent revenues at year-end related to the State Mental Health Block grant in the Department of County Human Services.

The Library Special Revenue Fund reported a total fund balance of \$16,609, of which \$16,355 is assigned at year-end. This is a decrease of \$2,486 or 13% from the prior year. The decrease is primarily attributable to the Library's local option levy that expires June 30, 2012. Approximately 60% of Library operations are supported by a five year local option levy. The five year levy is designed to operate at a surplus in the early years and at a deficit as the levy nears the end of the five year period.

The PERS Pension Bond Fund is a debt service fund with a total fund balance of \$54,737 which is an increase of \$13,234 or 32% over the prior year's ending fund balance of \$41,503. The total fund balance is committed for future debt service. The increase in fund balance is due to an increase in the internal service rates charged to County departments as a part of personnel costs.

The Capital Improvement Fund is a capital project fund with a total fund balance of \$30,586, of which \$18,621 is restricted by external parties to specific capital projects. The remaining \$11,965 is committed by the Board to other capital projects. Ending fund balance in the Capital Improvement fund increased over the prior year by \$8,378 or 38% due to the issuance of debt for \$15,000 for the construction of a new East County Courthouse, with \$9,418 of these proceeds remaining unspent during fiscal year 2011.

Proprietary funds. The County's proprietary funds provide the same type of information found in the government-wide financial statements, but in more detail.

Unrestricted net assets of the proprietary funds at year end amounted to:

- Dunthorpe-Riverdale Service District Fund, \$765
- Mid County Service District Fund, \$252
- Behavioral Health Managed Care Fund, \$16,425

The total change in net assets for all proprietary funds was an increase of \$3,758. Other factors concerning the finances of these three funds have already been addressed in the discussion of the County's business-type activities.

General Fund Budgetary Highlights

The adjustments necessary to bring the expenditure budget into agreement with the revised revenue budget account for some of the differences between the original General Fund budget and the final adopted budget. Total final adopted budgeted revenues were increased by \$1,932 and total final adopted budgeted expenditures were increased by \$2,824 from the original budgeted numbers. During the year the General Fund contingency was reduced by \$504 or 7% for the following reasons:

- District Attorney and Sheriff \$406 was allocated for an investigation and search effort for a missing
 person. \$196 of this amount was added to the District Attorney's Office budget, and \$210 was added
 to the Sheriff's Office budget.
- Community Justice -\$117 was allocated for increased gang violence intervention programs in response to a significant increase in gang related problems.
- Human Services Approximately \$482 was added to the budget for the Department County Human Services. Of this, \$61 was allocated to domestic violence emergency shelter beds, \$318 for additional homeless family shelter services and capacity through the Rapid Re-Housing Initiative, and \$103 for initiatives to help seniors receiving assistance through the Department's Aging and Disability Services division for assistance with dentures and extractions and support for bed bug treatments.
- Multiple Departments Approximately \$501 increased the General Fund revenues as a result of
 additional grants and awards to various County Departments in restricted funds that allowed for
 indirect costs or an overhead allocation.

The contingency transactions account for increases in budgeted expenditures not related to increased revenues, and may be used only when approved by the Board for a specific purpose and department. There was no effect on the ending General Fund budgetary fund balance as a result of these budget amendments. The following list highlights department expenditures that had significant changes from the original budget to the final adopted budget or variances between the final adopted budget to actual expenditures in the General Fund:

Human Services – The department's final budget exceeded the original budget by \$501. This increase
is explained by the changes in the Human Services General Fund contingency as noted above. The
department's final budget also exceeded actual spending by \$2,738 or 6%. The underspending was
concentrated to contracts in the Aging & Disability Services division and Community Services
division.

- Nondepartmental The final budget exceeded the original budget for nondepartmental offices and
 agencies by \$1,301. This increase was to allow for the distribution of personal income tax collections
 to schools, for delinquent collections that have continued to be received on the expired tax. The final
 budget for nondepartmental offices and agencies exceeded the actual spending by \$1,763 or 8%, of
 which \$706 is related to the budget modification above, as final collections and the related distribution
 of the income tax revenues were not as high as expected.
- County Management The department's final budget exceeded actual spending by \$1,863 or 6%. The under-spending is due to a number of positions in the Division of Assessment, Recording and Taxation that were held open throughout the fiscal year.
- Health Services The final budget in the Health Department exceeded actual spending by \$3,499 or 7%. This underspending is primarily related to increased fee collections in the Federal and State Program fund, which provided alternative resources for the Department's expenditures and reduced spending in the General fund.

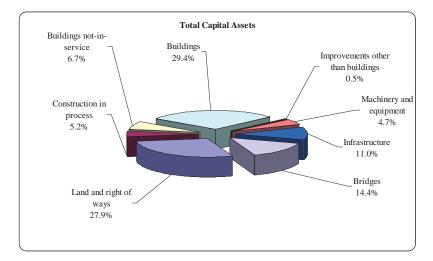
Capital Projects and Debt Administration

Capital assets. The County's investment in capital assets for its governmental and business-type activities as of June 30, 2011, amounts to \$759,170 (net of accumulated depreciation). This investment in capital assets includes land, right of ways, buildings and improvements, machinery and equipment, internally developed software, roads and bridges, sewer and street lighting systems, and motor vehicles. The total overall change in the County's investment in capital assets for the current fiscal year was an increase of \$20,116 or approximately 3%. This increase is primarily related to several projects still under construction at the end of fiscal year 2011, including \$14,218 for the Broadway bridge, \$9,019 for the Sellwood bridge replacement, and \$7,135 for the new East County Courthouse. Additionally, buildings not-in-service, which represents a County jail facility whose construction was completed in fiscal year 2005. However, the County does not have sufficient resources to operate the facility.

Multnomah County's Capital Assets (net of depreciation, where applicable)

	Governmental Activities		Busines	21	Total		
	2011	2010	2011	2010	2011	2010	
Land and right of ways	\$ 212,029	\$ 212,024	\$ -	\$ -	\$ 212,029	\$ 212,024	
Construction in process	39,542	8,401	-	305	39,542	8,706	
Buildings not-in-service	51,164	51,164	-	-	51,164	51,164	
Buildings	223,379	227,121	-	-	223,379	227,121	
Improvements other than							
buildings	433	283	3,612	3,391	4,045	3,674	
Machinery and equipment	36,014	34,979	-	-	36,014	34,979	
Bridges	83,587	85,825	-	-	83,587	85,825	
Infrastructure	109,410	115,561	-		109,410	115,561	
Total capital assets	\$ 755,558	\$ 735,358	\$ 3,612	\$ 3,696	\$ 759,170	\$ 739,054	

The following chart indicates the County's capital assets as of June, 30, 2011. Additional information on the County's capital assets can be found in note 3.C on pages 66 - 67 of this report.



Long-term debt. At the end of the current fiscal year, the County had total debt outstanding of \$268,687. Of this amount, \$42,794 comprises debt backed by the general obligation bonds; \$218,330 represents debt backed by the full faith and credit bonds; \$3,414 comprises long term loan obligations; and the remainder of the County's debt represents bonds secured solely by specified sources (e.g., revenue bonds, capitalized leases). Both general obligation bonds and full faith and credit bonds are direct obligations pledging the full faith and credit to the County.

Multnomah County's Outstanding Debt

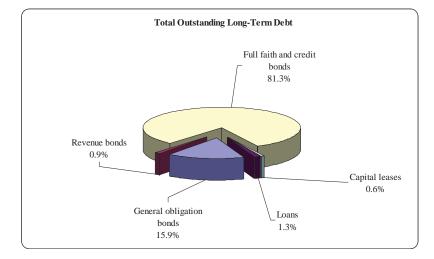
	Governmental Activities		Business- Type Activities			2	Total		
	2011	2010	2011		2011 2010		0	2011	2010
General obligation bonds	\$ 42,794	\$ 50,045	\$	-	\$	-	\$ 42,794	\$ 50,045	
Revenue bonds	2,430	2,845		-		-	2,430	2,845	
Full faith and credit bonds	218,330	220,352		-		-	218,330	220,352	
Capital leases	1,719	1,020		-		-	1,719	1,020	
Loans	3,414	2,132		-		-	3,414	2,132	
Total outstanding debt	\$ 268,687	\$ 276,394	\$	-	\$	-	\$ 268,687	\$ 276,394	

The County's total debt decreased by \$7,707 or approximately 3% during the current fiscal year. In fiscal year 2011 the County issued \$15,000 in Full Faith and Credit bonds to finance the construction of the new East County Courthouse. Other changes to the County's long-term debt during fiscal year 2011 consisted primarily of principal payments.

The County maintains an "Aaa" rating with a stable outlook from Moody's, for general obligation debt.

State statutes limit the amount of general obligation debt a governmental entity may issue to two percent of the real market value of all taxable property within the government's boundaries. The current debt limitation for the County for general obligation debt is \$1,992,567, which is significantly in excess of the County's outstanding general obligation debt. State statutes also limit the amount of full faith and credit obligations to one percent of the real market value of all taxable property within the government's boundaries. The current debt limitation for the County for full faith and credit obligations is \$798,436, which is in excess of the County's outstanding full faith and credit debt. The County is also subject to State statute on revenue bonds used to finance pension liabilities by 5% of the real market value of all taxable property within the County's boundaries. The current debt limitation for pension revenue bonds is \$4,935,745, which is also in excess of the County's outstanding pension revenue bonds.

The following chart indicates the County's long-term liabilities as of June 30, 2011. Additional information on the County's long-term liabilities can be found in note 3.F on pages 68 - 76 of this report.



Key Economic Factors and Budget Information for Next Year

- The unemployment rate for the Portland-Vancouver-Beaverton PMSA (Primary Metropolitan Statistical Area) at the close of the fiscal year was approximately 9.2% which is down one percentage point from 10.2% at the same time last year. The unemployment rate has remained near 10% since the onset of the economic recession in 2008. The consensus forecast has Oregon unemployment gorwing 2.1% in 2011 and 2.7% in 2012.
- Property tax revenues are the single largest source of revenue in the General Fund and it accounts for approximately 63% of ongoing revenues. Property tax revenues are not expected to be significantly different than the original budget estimates. Voter approved Property Tax measures, while they have limited revenue growth, have tended to make tax collections more stable and predictable from year to year.
- The forecast for fiscal year 2012 anticipates business income tax revenues will be slightly higher than
 fiscal year 2011 levels. Actual collections could be higher or they could be lower. Business income

tax (BIT) is highly sensitive to economic conditions and has been volatile since fiscal year 2008. Over the past five years tax collections have grown by as much as 40% and declined by as much as 35% on a year over year basis. The County has established a "BIT Stabilization Reserve" to help balance the difficulty of budgeting for this revenue source.

- Recording fees and the CAFFA grant are expected to increase by 7.3% which is attributable to refinancing activity as mortgage rates remain low.
- State shared revenues, including video lottery, Oregon Liquor Control, cigarette and amusement device taxes, are expected to increase by 16.2% in 2012. The increase is primarily in video lottery as a temporary state reduction expired in 2011 and consumer spending related to these revenues continues to grow.

All of these factors were considered in preparing the County's budget for fiscal year 2011-2012.

During the current fiscal year, unassigned fund balance in the General Fund increased to \$44,576. At this level, the County is able to fully fund the reserve account in the General Fund unappropriated fund balance as described in the Financial and Budget policies. The Finance and Budget policies state it is the goal of the Board to fund and maintain a General Fund budgeted reserve, designated as unappropriated fund balance and funded at approximately 10% of specifically identified revenues, "corporate" revenues, of the General Fund. In fiscal year 2011, reserves are equal to 10% of the "corporate" revenues of the General Fund. The fiscal year 2011-2012 budget fully funds the reserve in the General Fund.

Requests for Information

This financial report is designed to provide a general overview of Multnomah County's finances for all those with an interest in the government's finances. Questions concerning any of the information provided in this report or requests for separately issued component unit reports should be directed to the following address:

Multnomah County Department of County Management 501 SE Hawthorne Blvd. Suite 531 Portland, OR 97214

MULTNOMAH COUNTY, OREGON Statement of Net Assets June 30, 2011 (amounts expressed in thousands)

	Primary (Government		Component Unit
	Governmental	Business-Type		The Library
	Activities	Activities	Total	Foundation
ASSETS				
Current assets:				
Cash and investments	\$ 275,091	\$ 24,857	\$ 299,948	\$ 16,671
Receivables (net of allowance for uncollectibles):				
Taxes	21,077	-	21,077	-
Accounts	81,507	12	81,519	21
Loans	1,069	-	1,069	-
Interest	955	-	955	-
Special assessments	11	55	66	-
Contracts	3,598	-	3,598	-
Contributions	-	-	-	101
Inventories	3,112	-	3,112	-
Prepaid items	2,356	-	2,356	18
Split interest and other agreements	-	-	-	490
Restricted cash and investments	1,355	-	1,355	-
Non-current assets:				
Capital assets:				
Land, right-of-way and construction in progress	251,571	-	251,571	-
Buildings-not in service, not depreciating	51,164	-	51,164	-
Other capital assets (net of accumulated				
depreciation)	452,823	3,612	456,435	12
Other assets, net of amortization	113,865	-	113,865	-
Total assets	1,259,554	28,536	1,288,090	17,313
LIABILITIES				
Accounts payable	67.150	3,426	70,576	318
Claims and judgments payable	11.698	5,420	11.698	510
Accrued salaries and benefits	8,445	8	8,453	
Accrued interest payable	1,946	-	1,946	
Gift annuity payable	1,740	_	1,540	6
Unearned revenue	7,311	4.032	11,343	-
Due within one year:	7,511	4,052	11,545	
Compensated absences	7.010	9	7.019	
Bonds payable	26.652		26.652	
Capital leases payable	122	_	122	
Loans payable	345	_	345	
Pollution remediation obligation	376	_	376	
Noncurrent liabilities:	570		570	
Due in more than one year:				
Compensated absences	18,676	7	18,683	-
Bonds payable	236,902	,	236,902	
Capital leases payable	1,597	_	1,597	
Loans payable	3,069	_	3,069	
Deferred lease obligation	1,622		1,622	
Net other postemployment benefits obligation	97,403		97,403	
Total liabilities	490,324	7,482	497,806	324
NET ASSETS				
Invested in capital assets, net of related debt	637,922	3,612	641,534	12
Restricted	49,806		49,806	7,323
Unrestricted	81,502	17,442	98,944	9,654
Total net assets	\$ 769,230	\$ 21,054	\$ 790,284	\$ 16,989

The notes to the financial statements are an integral part of this statement.

BASIC FINANCIAL STATEMENTS

MULTNOMAH COUNTY, OREGON Statement of Activities For the Year Ended June 30, 2011 (amounts expressed in thousands)

					Progr	am Revenues		 net	<u>`</u>	y Government		hanges in Net Ass		onent Unit
			Fee	es, Fines and	Frogr	ani Kevenues			Friina	y Governmen	L		Comp	onent Unit
	E	xpenses		Charges for Services		ating Grants Contributions	al Grants and ntributions	ernmental ctivities		siness-type Activities		Total		Library Indation
Functions/Programs							 							
Primary government:	_													
Governmental activities:														
General government	\$	58,642	\$	27,789	\$	4,956	\$ 1,485	\$ (24,412)	\$	-	\$	(24,412)	\$	
Health services		151,327		77,276		36,311	4	(37,736)		-		(37,736)		
Social services		222,515		1,321		179,553	-	(41,641)		-		(41,641)		
Public safety and justice		216,403		16,056		44,315	80	(155,952)		-		(155,952)		
Community services		26,683		2,325		3,610	1,249	(19,499)		-		(19,499)		
Library		60,343		1,759		3,189	-	(55,395)		-		(55,395)		
Roads and bridges		51,772		9,131		44,284	13,597	15,240		-		15,240		
Interest on long-term debt		11,774		-		-	-	(11,774)		-		(11,774)		
Total governmental activities		799,459		135,657		316,218	 16,415	 (331,169)		-		(331,169)		
Business-type activities:		,				, .	 -, -	 (,,				(,		
Dunthorpe-Riverdale Sanitary														
Service District No. 1		486		816		-	6	-		336		336		
Mid County Lighting Service														
District No. 14		427		363		-	30	-		(34)		(34)		
Behavioral health managed care		43,640		46,110		-	-	-		2,470		2,470		
Total business-type activities		44,553		47,289			 36	 		2,772		2,772		
Fotal primary government	\$	844,012	\$	182,946	\$	316,218	\$ 16,451	\$ (331,169)	\$	2,772	\$	(328,397)		
Component unit:														
The Library Foundation	\$	2,190	\$	904	\$	-	\$ -	-		-		-		(1,28
	Cono	ral revenues:												
	Tax													
	Pre	operty taxes, le	vied for	general purposes	s			\$ 268,605	\$	-	\$	268,605	\$	
	Pre	operty taxes, le	vied for	debt service				8,246		-		8,246		
		rsonal income						683		-		683		
	Bu	siness income	taxes					48,570		-		48,570		
	Se	lective excise a	ind use t	axes				46,167		-		46,167		
		ments in lieu o						1,500		-		1,500		
	•			nrestricted reven	ues			7,423		-		7,423		
				ot restricted to sp		ograms		1		-		1		83
		rest and invest			r.	- 8		2,946		115		3,061		2,02
		cellaneous						667		871		1,538		2,02
		n on sale of ca	oital asse	ets				175				1,555		
				nd special items				 384,983		986		385,969		2,86
		Change in net						 53,814		3,758		57,572		1,57
	Net a	ssets - beginni	nσ					715,416		17,296		732,712		15,413

_

The notes to the financial statements are an integral part of this statement.

MULTNOMAH COUNTY, OREGON Balance Sheet Governmental Funds June 30, 2011 (amounts expressed in thousands)

		General Fund	Prog	ral and State ram Special renue Fund		Library Special Revenue Fund		PERS Pension Bond Debt Service Fund		Capital Improvement Capital Project Fund		Capital		Other Governmental Funds		Go	Total overnmental Funds	
ASSETS Cash and investments	¢	52.075	<i>.</i>	0	¢	17 502	¢	54 727		¢	22.227	¢	52.021	¢	200 (51			
	\$	52,075	\$	8	\$	17,583	\$	54,737		\$	32,227	\$	53,021	\$	209,651			
Receivables: Taxes		16 704				2,098							2.255		21.077			
		16,724		-		2,098		-			485		2,255		21,077			
Accounts		33,378		31,979		448		-			485		14,343		80,633			
Loans				700		-		-			-		-		700			
Interest		955		-		-		-			-		-		955			
Special assessments		11		-		-		-			-		-		11			
Contracts		1,407		-		-		-			205		1,622		3,234			
Due from other funds		250		-		-		-			-		-		250			
Inventories		515		628		-		-			-		523		1,666			
Prepaid items		390		439		254		-			-		21		1,104			
Restricted cash and investments		-		280		-		-			-		1,075		1,355			
Total assets	\$	105,705	\$	34,034	\$	20,383	\$	54,737		\$	32,917	\$	72,860	\$	320,636			
LIABILITIES																		
Accounts payable	\$	22,476	\$	19,400	\$	1,320	\$	-		\$	2,048	\$	15,634	\$	60,878			
Payroll payable		4,087		2,593		704		-			2		312		7,698			
Due to other funds		-		250		-		-			-		-		250			
Deferred revenue		33,425		3,619		1,750		-			281		2,000		41,075			
Total liabilities		59,988		25,862		3,774		-			2,331		17,946		109,901			
FUND BALANCES																		
Nonspendable		654		439		254		-			_		544		1,891			
Restricted		487		8,045				_			18.621		22,276		49,429			
Committed				-		-		54,737			11,965		27,535		94,237			
Assigned		_		_		16,355		-					4,559		20,914			
Unassigned		44,576		(312)		-					_		-,557		44,264			
Total fund balances		45,717		8,172		16,609		54,737			30,586		54,914		210,735			
Total liabilities and fund balances	\$	105,705	\$	34,034	\$	20,383	\$	54,737		\$	32,917	\$	72,860	\$	320,636			
Total natifices and fund balances	φ	105,705	φ	54,034	φ	20,383	φ	57,757		φ	52,917	φ	72,800	φ	520,030			

MULTNOMAH COUNTY, OREGON Reconciliation of the Balance Sheet to the Statement of Net Assets Governmental Funds As of June 30, 2011 (amounts expressed in thousands)

Fund balances - governmental funds		\$	210,735
Amounts reported for governmental activities in the statement of net assets are different because:			
Capital assets used in governmental activities are not financial resources and therefore are not reported in the governmental funds.			
Governmental capital assets Less accumulated depreciation	1,286,623 (538,074)		748,549
Other long-term assets			
Negative net pension asset Bond issuance costs	113,292 573		113,865
Accrued interest payable			(1,946)
Net amount due from community based health organization for outstanding loan does not represent current financial resources and therefore is not reported in governmental funds			369
Long-term liabilities, including bonds payable are not due and payable in the current period and therefore are not reported in the governmental funds.			
Bonds payable Capital leases payable	(263,554) (1,719)		
Loans payable	(3,414)		(268,687)
Accrued compensated absences are not due and payable in the current period and therefore are not reported in the funds.			(23,066)
Accrued personal income tax distributions are not due and payable in the current period and therefore are not reported in the funds.			(256)
Pollution remediation obligation			(376)
Net other postemployment benefits obligation			(97,403)
Deferred revenue represents amounts that were not available to fund current expenditures and therefore are not reported in the governmental funds.			
Clinic fees Property taxes	21,460 12,050		
Personal income taxes	297		33,807
Internal service funds are used by management to charge the costs of certain activities to individual funds. Net assets of the internal service funds that are reported with governmental activities.			53,639
	-	÷.	,
Net Assets of governmental activities	=	\$	769,230
e notes to the financial statements are an integral part of this statement			

The notes to the financial statements are an integral part of this statement.

(This page intentionally left blank.)

MULTNOMAH COUNTY, OREGON Statement of Revenues, Expenditures, and Changes in Fund Balances Governmental Funds For the Year Ended June 30, 2011 (amounts expressed in thousands)

		General Fund	Progra	l and State am Special nue Fund		ary Special enue Fund	Bo	S Pension nd Debt vice Fund	Ċ	Improvement 'apital ects Fund	Gov	Other ernmental Funds	Gov	Total vernmental Funds
REVENUES														
Taxes	\$	299,124	\$	-	\$	38,475	\$	-	\$	-	\$	37,336	\$	374,935
Intergovernmental		14,751		256,711		507		-		1,211		44,764		317,944
Licenses and permits		9,137		986		144		-		-		13,268		23,535
Charges for services		15,760		46,798		1,615		-		379		4,323		68,875
Interest		727		1		119		258		152		229		1,486
Other		15,292		3,227		2,688		28,178		3,787		11,163		64,335
Total revenues		354,791		307,723		43,548		28,436		5,529		111,083		851,110
EXPENDITURES														
Current:														
General government		57,738		-		-		-		4,371		842		62,951
Health services		76,838		81,082		-		-		-		363		158,283
Social services		45,706		178,109		-		-		-		-		223,815
Public safety and justice		171,165		41,995		-		-		-		7,119		220,279
Community services		-		2,827		-		-		-		23,456		26,283
Library services		-		-		54,223		-		-		-		54,223
Roads and bridges		-		-		-		-		-		40,790		40,790
Capital outlay		1,210		1,480		6,904		-		8,819		14,391		32,804
Debt service:														
Principal		-		-		-		9,150		-		14,797		23,947
Interest		33		-		-		6,052		-		5,674		11,759
Total expenditures		352,690	-	305,493		61,127		15,202		13,190		107,432		855,134
Excess (deficiency) of revenues			-											
over (under) expenditures		2,101		2,230		(17,579)		13,234		(7,661)		3,651		(4,024)
OTHER FINANCING SOURCES (USES)														
Proceeds from issuance of debt		-		-		-		-		15,000		1,282		16,282
Issuance of capital lease		815		_		_		-				-,		815
Proceeds from sale of capital assets		-		_		_		-		_		24		24
Transfers in		3,249		_		15,093		-		1,039		14,140		33,521
Transfers out		(19,863)		-				-		-		(3,249)		(23,112)
Total other financing sources (uses)		(15,799)		-		15,093		-		16,039		12,197		27,530
Net change in fund balances		(13,698)		2,230		(2,486)		13,234		8,378		15,848		23,506
Fund balances - beginning		59,415		5,942		19,095		41,503		22,208		39,066		187,229
Fund balances - ending	\$	45,717	\$	8,172	\$	16,609	\$	54,737	\$	30,586	\$	54,914	\$	210,735
	-		-	.,2	Ŧ		Ψ	51,151	Ŷ	20,200	÷	5.,71.	÷	210,700

The notes to the financial statements are an integral part of this statement.

36

MULTNOMAH COUNTY, OREGON Reconciliation of the Statement of Revenues, Expenditures and Changes in Fund Balances to the Statement of Activities Governmental Funds For the Year Ended June 30, 2011 (amounts expressed in thousands)

Net change in fund balances - total governmental funds		\$	23,506
Amounts reported for governmental activities in the statement of activities are different because:			
Governmental funds report capital outlay as expenditures. However in the statement of activities, the cost of those assets is depreciated over their estimated useful lives.			
Expenditures for capital assets	32,804		
Current year depreciation expense	(28,144)		4,660
Contributed and donated capital assets	15,299		
Issuance of capital lease	(815)		
Proceeds on sale of capital assets	(24)		
Gain on disposal of capital assets	24		
Loss on disposal of capital assets	(464)		14,020
Revenues in the statement of activities that do not provide current financial resources are not reported as revenues in the governmental funds.			
Increase in deferred revenues - clinic fees	21,460		
Decrease in deferred revenues - property taxes	(407)		
Increase in deferred revenues - personal income taxes	26		21,079
Proceeds from the issuance of debt provide current financial resources to governmental funds, but are an increase of long-term liabilities in the statement of net assets.			(16,282)
Premium issued on long-term debt is reported as an other financing source in governmental funds, but an increase of long-term liabilities in the statement of net assets. The premium is amortized to interest income in the statement of activities. Current year premium amortization			1.117
			1,117
Issuance costs and similar items are reported in the governmental funds when the debt is first issued, whereas these amounts are deferred and amortized in the statement of activities.			
Bond issuance costs			120
Current year amortization expense			(62)
The difference between refunding bond proceeds and amount sent to the escrow agent to defease outstanding debt is a deferred charge in the statement of net assets and amortized to interest expense in the statement of activities over the life of the refunded debt.			
Current year interest expense			(259)
Repayment of long-term debt is reported as an expenditure in the governmental funds, but			
a reduction of long-term liabilities in the statement of net assets.			23,947
Activities related to a loan provided to community based health organization. Payments received from community based health organization			(69)
		1.	continued)
		((ontinued)

ontinued)			
Some expenses reported in the statement of activities do not require the use of current			
financial resources and therefore are not reported as expenditures in governmental funds.			
Increase in long-term compensated absences	(1,454)		
Decrease in accrued interest expense	243		
Increase in personal income tax distribution liability	(16)	(1,2	27)
Amortization expense on the net pension asset		(6,1	52)
Activities related to pollution remediation obligations:			
Additions to pollution remediation obligation	(286)		
Pollution remediation activities incurred and paid within the fiscal year	285		(1)
Current year expense for net other post-employment benefits obligation		(7,3	55)
Internal service funds are used by management to charge the costs of certain activities to			
individual funds. The change in net assets of the internal service funds is reported with			
governmental activities.	_	(3,2	28
nge in net assets of governmental activities	\$	53,8	14

MAJOR GOVERNMENTAL FUNDS

Major governmental funds are defined as those funds whose revenues, expenditures/expenses, assets or liabilities (excluding extraordinary items) are at least 10 percent of corresponding totals for all governmental funds for the same item. The general fund is always classified as a major fund. The modified accrual basis of accounting is used to record revenues and expenditures.

- General Fund accounts for the financial operations of the County which are not accounted for in any other fund. The principal sources of revenues are property taxes, personal income taxes, and business income taxes. Primary expenditures in the General Fund are made for general government, public safety, and health and social services.
- Federal and State Program Fund a special revenue fund that accounts for the majority of revenues and expenditures related to Federal and State financial assistance programs.
- Library Fund a special revenue funds that accounts for the public library operations, including the serial property tax levy dedicated to library operations.
- PERS Pension Bond Fund accounts for payment of principal and interest payments on pension obligation bonds that were issued to fund the County's PERS unfunded liability. Revenues consist of charges to departments and interest. The schedule of revenues, expenditures, and changes in fund balances – budget and actual for the PERS Pension Bond debt service fund is on page 108.
- Capital Improvement Fund accounts for the proceeds from the sale of County property and expenditures made to improve County property. The schedule of revenues, expenditures, and changes in fund balances – budget and actual for the Capital Improvement capital project fund is on page 114.

MULTNOMAH COUNTY, OREGON Statement of Revenues, Expenditures, and Changes in Fund Balances - Budget and Actual General Fund For the Year Ended June 30, 2011 (amounts expressed in thousands)

		Budgetee	l Amou	nts		Actual	Fina	ance with Il Budget vorable
		Original		Final	A	mounts	(Unf	avorable)
REVENUES		8					(-	
Taxes:								
Property	\$	228,531	\$	228,531	\$	230,518	\$	1,987
Payments in lieu of taxes		1,275		1,275		1,602		327
Business income		42,263		42,263		48,570		6,307
Personal income		200		1,500		657		(843)
Motor vehicle rental		17,848		17,848		17,777		(71)
Intergovernmental		14,813		15,086		14,751		(335)
Licenses and permits		8,554		8,554		9,137		583
Charges for services		9,859		9,859		10,373		514
Interest		1,659		1,659		727		(932)
Other:								
Service reimbursements		16,074		16,433		14,796		(1,637)
Miscellaneous		1,644		1,644		496		(1, 148)
Total revenues		342,720		344,652		349,404		4,752
EXPENDITURES								
Community justice		54,488		54,801		53,099		1,702
Community services		11,470		11,470		10,539		931
County management		29,576		29,576		27,713		1,863
District attorney		19,054		19,250		18,981		269
Health services		53,525		53,816		50,317		3,499
Human services		47,718		48,219		45,481		2,738
Nondepartmental		20,106		21,407		19,644		1,763
Sheriff		100,330		100,552		99,254		1,298
Total expenditures		336,267		339,091		325,028		14,063
Excess of revenues over expenditures		6,453		5,561		24,376		18,815
OTHER FINANCING SOURCES (USES)								
Transfers in		3,011		3,399		3,249		(150)
Transfers out		(19,863)		(19,863)		(19,863)		-
Total other financing sources (uses)		(16,852)		(16,464)		(16,614)		(150)
Contingency		(7,233)		(6,729)		-		6,729
Net change in fund balances		(17,632)		(17,632)		7,762		25,394
Fund balances - beginning		47,517		47,517		59,415		11,898
Fund balances - ending	\$	29,885	\$	29,885		67,177	\$	37,292
Reconciliation to GAAP Basis:								
Issuance of capital lease						815		
Capital outlay related to capital lease						(815)		
Certain clinic fee revenues and related expe	nditure	s reported in th	he Feder	al		(010)		
and State Program Fund on a budgetary ba								
and are reported in the general fund on a G				-,				
Revenues, available						5.387		
Expenditures						(26,847)		
Fund balance as reported on the Government	al Fund	ls Statement of				(,/)		
Revenues, Expenditures, and Changes in Fu					\$	45,717		

MULTNOMAH COUNTY, OREGON Statement of Revenues, Expenditures, and Changes in Fund Balances - Budget and Actual Federal and State Program Fund For the Year Ended June 30, 2011 (amounts expressed in thousands)

						Fi	riance with nal Budget
		Budgeted Original	i Amou	nts Final	Actual Amounts	-	avorable (favorable)
REVENUES		Original		rmai	 Amounts	(01	navorabic)
Intergovernmental	\$	202,630	\$	206.610	\$ 194.088	\$	(12,522)
Licenses and permits		478		1.123	986		(137)
Charges for services		70,806		72,149	73.645		1,496
Interest		7		7	1		(6)
Other:							(0)
Non-governmental grants		2,640		2,814	2,629		(185)
Miscellaneous		247		293	598		305
Total revenues		276,808		282,996	 271,947		(11,049)
EXPENDITURES							
Community justice		27,272		26,413	25,340		1,073
Community services		128		169	48		121
County management		24		75	54		21
District attorney		6.441		6.626	6,249		377
Health services		105,909		110,715	108,757		1,958
Human services		122,445		126,327	115,745		10,582
Nondepartmental		3,666		4,222	2,961		1,261
Sheriff		11,909		11,576	10,563		1,013
Total expenditures		277,794		286,123	 269,717		16,406
Excess (deficiency) of revenues		,		,	 		-,
over (under) expenditures		(986)		(3,127)	2,230		5,357
Contingency		-		(2,808)	-		2,808
Net change in fund balances		(986)		(5,935)	 2,230		8,165
Fund balances - beginning		986		5,935	5,942		7
Fund balances - ending	\$	-	\$	-	 8,172	\$	8,172
Reconciliation to GAAP Basis:							
Intergovernmental revenues for State	e pavmer	nts to County se	rvice pro	oviders	62,623		
State payments to County service pr	* *		- F		(62,623)		
Certain clinic fee revenues and relate		ditures are cons	idered		(,)		

MULTNOMAH COUNTY, OREGON Statement of Revenues, Expenditures, and Changes in Fund Balances - Budget and Actual Library Fund For the Year Ended June 30, 2011 (amounts expressed in thousands)

		Budgeted	l Amour	nts		Actual	Fin	iance with al Budget avorable
	(Original		Final	1	Amounts	(Un	favorable)
REVENUES			-					
Taxes - property	\$	40,440	\$	40,440	\$	38,461	\$	(1,979)
Payments in lieu of taxes		-		-		14		14
Intergovernmental		497		479		507		28
Licenses and permits		160		160		144		(16)
Charges for services		1,450		1,450		1,615		165
Interest		489		489		119		(370)
Other:								
Non-governmental grants		1,893		1,893		1,694		(199)
Service reimbursements		35		35		1		(34)
Miscellaneous		4		4		4		-
Total revenues		44,968		44,950		42,559		(2,391)
EXPENDITURES								
Library		61,994		61,976		60,138		1,838
Deficiency of revenues	-	. ,	-	. ,		,		,
under expenditures		(17,026)		(17,026)		(17,579)		(553)
OTHER FINANCING SOURCES								
Transfers in		15,093		15,093		15,093		-
Total other financing sources	-	15,093	-	15,093		15,093		-
Contingency		(1,000)		(1,000)		-		1,000
Net change in fund balances		(2,933)		(2,933)		(2,486)		447
Fund balances - beginning		17,342		17,342		19,095		1,753
Fund balances - ending	\$	14,409	\$	14,409		16,609	\$	2,200
Reconciliation to GAAP Basis:								
In kind contributions						989		
Consumption of in kind contributions						(989)		
Fund balance as reported on the Gover		Funds Stateme	nt of			(50)		
Revenues, Expenditures, and Change					\$	16,609		

Revenues, Expenditures, and Changes in Fund Balances, Page 36

Revenues, available

Expenditures

The notes to the financial statements are an integral part of this statement.

unrestricted, and are reported in the general fund on a GAAP basis:

Fund balance as reported on the Governmental Funds Statement of

Revenues, unavailable (reported as deferred revenue in general fund)

(5,387)

(21,460)

26,847

8,172

PROPRIETARY FUNDS

The County utilizes eight Proprietary Funds made up of three Enterprise Funds and five Internal Service Funds. Internal Service Funds' statements begin on page 118.

Enterprise Funds:

These funds are used to finance and account for the acquisition, operation and maintenance of sewage treatment facilities, street lighting facilities and mental health claims administration, which are supported by user charges. The County accounts for certain expenditures of the enterprise funds for budgetary purposes on the modified accrual basis of accounting. For financial reporting purposes the accrual basis of accounting is used. The difference in the accounting basis used relates primarily to the methods of accounting for depreciation and capital outlay. Funds included are:

- Dunthorpe-Riverdale Service District No. 1 Fund accounts for the operation of the sanitary sewer system in southwest unincorporated Multnomah County. (A blended component unit of Multnomah County.)
- Mid County Service District No. 14 Fund accounts for the operation of street lights throughout unincorporated Multnomah County. (A blended component unit of Multnomah County.)
- Behavioral Health Managed Care Fund accounts for all financial activity associated with the State required behavioral health services.

MULTNOMAH COUNTY, OREGON Statement of Net Assets Proprietary Funds June 30, 2011 (amounts expressed in thousands)

		Busin	iess-ty	pe Activit	ies - Ei	nterprise Fu	nds			
	Ri S	nthorpe- verdale ervice District	S	l County ervice Þistrict		ehavioral Health 1aged Care		Total	A	ernmental ctivities - nal Service Funds
ASSETS										
Current assets:										
Cash and investments	\$	808	\$	284	\$	23,765	\$	24,857	\$	65,440
Receivables (net of allowances										
for uncollectibles):										
Accounts		12		-		-		12		874
Special assessments		38		17		-		55		-
Inventories		-		-		-		-		1,446
Prepaid items		-		-		-		-		1,252
Total current assets		858		301		23,765		24,924		69,012
Noncurrent assets:										
Contracts Receivable		-		-		-		-		364
Construction in progress		-		-		-		-		796
Capital assets (net of accumulated										
depreciation)		2,106		1,506		-		3,612		6,213
Total assets		2,964	_	1,807		23,765	_	28,536		76,385
LIABILITIES										
Current liabilities:										
Accounts payable		93		49		3,284		3,426		6,016
Claims and judgments payable		-		-		-		-		11,698
Payroll payable		-		-		8		8		747
Unearned revenue		-		-		4,032		4,032		43
Compensated absences		-		-		9		9		671
Total current liabilities		93	_	49		7,333		7,475		19,175
Noncurrent liabilities:			_							
Compensated absences		-		-		7		7		1,949
Incremental leases payable		-		-		-		-		1,622
Total noncurrent liabilities		-		-		7		7		3,571
Total liabilities		93		49		7,340		7,482		22,746
NET ASSETS										
Invested in capital assets		2,106		1,506		-		3,612		7,009
Unrestricted		765		252		16,425		17,442		46,630
Total net assets	\$	2,871	\$	1,758	\$	16,425	\$	21,054	\$	53,639

MULTNOMAH COUNTY, OREGON Statement of Revenues, Expenses and Changes in Fund Net Assets Proprietary Funds For the Year Ended June 30, 2011 (amounts expressed in thousands)

	Bu							
	Dunthorpe- Riverdale Service District	S	l County ervice District	 ehavioral Health Ianaged Care		Total	A	ernmental ctivities - nternal vice Funds
OPERATING REVENUES				 			_	
Charges for sales and services	\$ 811	\$	363	\$ 46,110	\$	47,284	\$	157,759
Insurance premiums	-		-	-		-		8,440
Experience ratings and other	5		-	 871		876		789
Total operating revenues	816		363	 46,981		48,160		166,988
OPERATING EXPENSES								
Cost of sales and services	382		324	41,191		41,897		153,470
Administration	35		38	2,449		2,522		4,004
Depreciation	68		65	-		133		2,344
Total operating expenses	485		427	 43,640	_	44,552		159,818
Operating income (loss)	331		(64)	 3,341		3,608		7,170
NONOPERATING REVENUES								
(EXPENSES)								
Interest revenue	4		2	109		115		343
Interest expense	(1		-	-		(1)		-
Intergovernmental revenue	6		-	-		6		-
Gain on disposal of capital assets	-		-	-		-		151
Loss on disposal of capital assets	-		-	-		-		(29)
Capital contributions out	-		-	 -		-		(548)
Total nonoperating revenues (expenses)	9		2	 109		120		(83)
Income (loss) before contributions								
and transfers	340		(62)	3,450		3,728		7,087
Capital contributions in	-		30	-		30		94
Transfers in	-		-	-		-		120
Transfers out	-		-	-		-		(10,529)
Change in net assets	340		(32)	 3,450		3,758		(3,228)
Total net assets - beginning	2,531		1,790	12,975		17,296		56,867
Total net assets - ending	\$ 2,871	\$	1,758	\$ 16,425	\$	21,054	\$	53,639

The notes to the financial statements are an integral part of this statement.

MULTNOMAH COUNTY, OREGON Statement of Cash Flows Proprietary Funds For the Year Ended June 30, 2011 (amounts expressed in thousands)

	Business Type Activities - Enterprise Funds									
	Riv Se	thorpe - verdale ervice istrict	Co Se	Mid ounty rvice strict	1	havioral Health Ianaged Care		Total	A	vernmental ctivities - Internal vice Funds
CASH FLOW FROM OPERATING ACTIVITIES	6	905	¢	262	e	51 100	¢	50.075	e	1 (7 220
Receipts from customers Payments to suppliers	\$	(481)	\$	362 (305)	\$	51,108 (39,427)		52,375 (40,213)	\$	167,328 (112,316)
Payments to employees		(481)		(23)		(3,809)		(3,851)		(39,911)
Internal activity - payments to other funds		(19)		(23)		(1,451)		(1,467)		(8,207)
Net cash provided by operating activities		397		26		6,421		6,844		6,894
CASH FLOWS FROM NONCAPITAL						0,122	-			.,
FINANCING ACTIVITIES										
Transfers in		-		-		-		-		120
Transfers out		-		-		-		-		(10,529)
Net cash used by noncapital and related financing activities		-		-		-	_	-		(10,409)
CASH FLOWS FROM CAPITAL AND										
RELATED FINANCING ACTIVITIES										
Purchases of capital assets		(19)		-		-		(19)		(3,537)
Internal loan repayment		(103)		-		-		(103)		103
Interest on debt		(1)		-		-		(1)		-
Capital grant proceeds		6		-		-		6		-
Proceeds on sales of capital assets		-		-		-		-		151
Net cash used by capital and related financing activities		(117)		-		-		(117)		(3,283)
CASH FLOWS FROM INVESTING ACTIVITIES						100				
Interest received		4		2		109		115		343
Net cash provided by investing activities		4		2		109		115		343
Net increase (decrease) in cash and cash equivalents		284 524		28 256		6,530 17,235		6,842 18,015		(6,455) 71,895
Balances at beginning of the year Balances at end of the year	\$	808	\$	230	\$	23,765	\$	24.857	\$	65,440
·	ş	808	ą	204	Ģ	23,703	۰ ب	24,037	ş	05,440
Reconciliation of operating income (loss)										
to net cash provided by operating activities: Operating income (loss)	s	331	\$	(64)	\$	3,341	\$	3,608	\$	7,170
Adjustments to reconcile operating income (loss)	¢	551	۰ ب	(04)	¢	3,341	φ	5,008	¢	7,170
to net cash provided (used) by operating activities:										
Depreciation		68		65		-		133		2,344
Changes in assets and liabilities:										
Receivables, net		89		-		95		184		203
Inventories Prepaid items		-		-		-		-		43 (54)
Contracts receivable				-				-		136
Accounts payable		(91)		25		(1,035)		(1,101)		(2,410)
Claims and judgments payable		-		-		-		-		(491)
Payroll payable		-		-		(3)		(3)		58
Unearned revenue		-		-		4,032		4,032		(2)
Compensated absences		-		-		(9)		(9)		(28)
Incremental leases payable		-		-		-	_	-		(75)
Total adjustments		66		90		3,080	_	3,236		(276)
Net cash provided by operating activities	\$	397	\$	26	\$	6,421	\$	6,844	\$	6,894
Noncash financing activities:										
Contributions of capital assets from government	\$	-	\$	-	\$	-	\$	-	\$	94
Contributions of capital assets to government		-		30		-		30		(548)

FIDUCIARY FUNDS

These funds account for resources received and held by the County in a fiduciary capacity. Disbursements from these funds are made in accordance with the trust agreement or applicable legislative enactment for each particular fund. The modified accrual basis of accounting is used to record transactions in the agency funds. The funds included are:

• Agency Funds – account for resources held by the County in a purely custodial capacity (assets equal liabilities).

MULTNOMAH COUNTY, OREGON Statement of Fiduciary Net Assets Fiduciary Funds June 30, 2011 (amounts expressed in thousands)

	Age	ncy Funds
ASSETS		
Cash and investments	\$	19,727
Taxes receivable		50,290
Restricted cash		26
Total assets		70,043
LIABILITIES		
Accounts payable		11,440
Due to other governmental units		47,697
Amounts held in trust		10,906
Total liabilities		70,043
NET ASSETS		
Total net assets	\$	

Note 1. Summary of Significant Accounting Policies

A. Reporting entity

Multnomah County, Oregon (County) was established in 1854 and is organized under the Oregon Revised Statutes (ORS), chapter 201.260, as a municipal corporation. The County is governed by an elected Board of Commissioners, comprised of a Board Chair and four commissioners. The accompanying financial statements present the County and its component units, entities for which the County is considered to be financially accountable. Financial accountability is defined as the appointment of a voting majority of the organization's governing board and where (1) the County is able to significantly influence the programs or services performed or provided by the organization or (2) the County is legally entitled to or can otherwise access the organization's resources. Blended component units, although legally separate entities, are, in substance, part of the County's operations. Component units may also include organizations which are fiscally dependent on the County in that the County approves the budget, the issuance of debt or levying of taxes. Multnomah County has two blended component units which are included in this report.

Blended component units. The Dunthorpe-Riverdale Sanitary Service District No. 1 and the Mid County Lighting Service District No. 14 serve residents within each district's geographical boundaries and are governed by a board comprised of the County's elected Board. The rates for user charges for both districts are approved by the Board. Each District is reported as an enterprise fund. Complete financial statements for each of the individual component units may be obtained at the County's administrative offices.

The County also maintains a Hospital Facilities Authority (Authority) that issues conduit debt for health care facilities. The Authority is considered to be a blended component unit of the County because the board for the Authority consists of board members from the County. There are no balances or activity of the Authority and therefore the financial statements of the County do not include the Authority. The County is not fiscally accountable for the Authority, nor does there exist any financial benefit or burden relationship between the County and the Authority.

Discretely presented component unit. The Library Foundation (TLF) is a legally separate, tax exempt component unit of the County. TLF's purpose is to support the County's libraries through raising, receiving, administering and disbursing funds, grants, bequests and gifts for the benefit of the County libraries. Although the County does not control the timing or amount of receipts from TLF, the majority of resources, or income thereon that TLF holds and invests are restricted to the County libraries' activities by the donors. TLF is a discretely presented component unit as the nature and relationship with the County is significant and to exclude TLF would cause the County's financial statements to be misleading.

MULTNOMAH COUNTY, OREGON NOTES TO BASIC FINANCIAL STATEMENTS June 30, 2011 (dollar amounts expressed in thousands)

TLF is a private non-profit organization that reports under the Financial Accounting Standards Board (FASB) standards, including FASB Statement No. 117, *Financial Reporting for Not-for-Profit Organizations*. As such, certain revenue recognition criteria and presentation features are different from GASB revenue recognition criteria and presentation features. No modifications have been made to TLF's financial information in the County's financial reporting entity for these differences. TLF is an organization that is tax-exempt under Section 501(c)(3) of the Internal Revenue Code. A complete copy of The Library Foundation, 52 SW Fifth Ave, Suite 1103, Portland, Oregon, 97204.

B. Government-wide and fund financial statements

The government-wide financial statements (i.e., the statement of net assets and the statement of activities) report information on all of the nonfiduciary activities of the County (the primary government) and its component units. For the most part, the effect of interfund activity has been removed from these statements. Governmental activities, which normally are supported by taxes and intergovernmental revenues, are reported separately from *business-type activities*, which rely to a significant extent on fees and charges for support. Likewise, the *primary government* is reported separately from certain legally separate *component units* for which the County is financially accountable. The statement of activities demonstrates the degree to which the direct expenses of a given function or segment is offset by program revenues. Direct expenses are those that are clearly identifiable with a specific function or segment. In addition, functional expenses on the statement of activities include allocated indirect expenses. Program revenues include 1) charges to customers or applicants who purchase, use, or directly benefit from goods, services, or privileges provided by a given function or segment and 2) grants and contributions that are restricted to meeting the operational or capital requirements of a particular function or segment. Taxes and other items not properly included among program revenues are reported instead as general revenues.

Separate financial statements are provided for governmental funds, proprietary funds, and fiduciary funds, even though the latter are excluded from the government-wide financial statements. Major individual governmental funds and major individual enterprise funds are reported as separate columns in the fund financial statements.

C. Measurement focus, basis of accounting, and financial statement preparation

The government-wide financial statements are reported using the *economic resources measurement focus* and the *accrual basis of accounting*, as are the proprietary fund and fiduciary fund financial statements. Revenues are recorded when earned and expenses are recorded when a liability is incurred, regardless of the timing of related cash flows. Property taxes are recognized as revenues in the year for which they are levied. Grants and similar items are recognized as revenue as soon as all eligibility requirements imposed by the provider have been met.

Governmental fund financial statements are reported using the *current financial resources measurement focus* and the *modified accrual basis of accounting*. Revenues are recognized as soon as they are both measurable and available. Revenues are considered to be *available* when they are collectible within the current period or soon enough thereafter to pay liabilities of the current period. For this purpose, the government considers revenues to be available if they are collected within 60 days of the end of the current fiscal period. Expenditures generally are recorded when a liability is incurred, as under accrual accounting. However, debt service expenditures, as well as expenditures related to compensated absences and claims and judgments, are recorded only when payment is due.

Property taxes, excise taxes, personal income taxes, business income taxes, intergovernmental revenue, licenses, and interest associated with the current fiscal period are all considered to be susceptible to accrual and so have been recognized as revenues of the current fiscal period. Only the portion of special assessments receivable due within the current period. All other revenue items are considered to be measurable and available only when cash is received by the County.

The County reports the following major governmental funds:

The *General Fund* is the County's primary operating fund. It accounts for all financial resources of the general government, except those required to be accounted for in another fund.

The *Federal and State Program Fund* accounts for the majority of revenues and expenditures related to federal and state financial assistance programs.

The Library Fund accounts for the public library operations.

The *PERS Pension Bond Fund* accounts for payment of principal and interest on general obligation bonds that were issued to fund the County's PERS unfunded liability. Revenues consist of charges to departments and interest.

The *Capital Improvement Fund* accounts for the proceeds derived from the sale of unrestricted property, interest income, and any service reimbursement or operating revenues from leased facilities. Expenditures are made for capital acquisitions or improvements.

Proprietary Funds account for the operations of predominantly self-supporting activities. Proprietary funds are classified as either enterprise or internal service. *Enterprise Funds* account for services rendered to the public on a user charge basis. The following are the County's major enterprise funds:

MULTNOMAH COUNTY, OREGON NOTES TO BASIC FINANCIAL STATEMENTS June 30, 2011 (dollar amounts expressed in thousands)

The *Dunthorpe-Riverdale Service District No. 1 Fund* accounts for the operation of the sanitary sewer system in southwest unincorporated Multnomah County.

The *Mid County Service District No. 14 Fund* accounts for the operation of the street lighting system throughout unincorporated Multnomah County.

The Behavioral Health Managed Care Fund accounts for all financial activity associated with the State of Oregon required behavioral health capitated services.

Additionally, the County reports the following fund types:

Special revenue funds are primarily operating funds that account for revenue derived from specific taxes or other revenue sources, which are legally restricted to finance particular functions or activities. When a special revenue fund is not an operating fund, transfers are made from the special revenue fund to the operating funds authorized to make expenditures.

Debt service funds account for the resources accumulated and payments made for principal and interest on long-term debt of governmental funds.

Capital projects funds account for expenditures on major construction projects or equipment acquisition. The principal sources of revenues are proceeds from certificates of participation issued to finance capital acquisitions, proceeds from the sale of County-owned property, general obligation bond proceeds, full faith and credit bonds, and revenue bonds.

Internal Service funds account for activities and services performed primarily for other organizational units within the County. The County reports five internal service funds: Risk Management Fund, Fleet Management Fund, Information Technology Fund, Mail/Distribution Fund and the Facilities Management Fund.

Fiduciary Funds reporting focuses on net assets and changes in net assets. The fiduciary fund category is split into four categories: pension trust funds, investment trust funds, private-purpose trust funds and agency funds. Trust funds are used to account for assets held by the County under a trust agreement or applicable legislative enactment for individuals, private organizations or other governments and are therefore, not available to support the County's own programs. Agency funds are custodial in nature (i.e. assets equal liabilities) and do not measure the results of operations. The County's agency funds are primarily established to account for the collection and disbursement of various taxes and to account for receipts and disbursements for individuals who are not capable of handling their own financial affairs.

Private-sector standards of accounting and financial reporting issued prior to December 1, 1989, generally are followed in both the government-wide and proprietary fund financial

statements to the extent that those standards do not conflict with or contradict guidance of the Governmental Accounting Standards Board. Governments also have the *option* of following subsequent private-sector guidance for their business-type activities and enterprise funds, subject to this same limitation. The County has elected not to follow subsequent private-sector guidance.

As a general rule the effect of interfund activity has been eliminated from the governmentwide financial statements. Exceptions to this general rule are payments-in-lieu of taxes and other charges between the government's sewer and lighting functions and various other functions of the County. Elimination of these charges would distort the direct costs and program revenues reported for the various functions concerned.

Amounts reported as *program revenues* include 1) charges to customers or applicants for goods, services, or privileges provided, 2) operating grants and contributions, and 3) capital grants and contributions, including special assessments. Internally dedicated resources are reported as *general revenues* rather than as program revenues. Likewise, general revenues include all taxes.

Proprietary funds distinguish *operating* revenues and expenses from *nonoperating* items. Operating revenues and expenses generally result from providing services and producing and delivering goods in connection with a proprietary fund's principal ongoing operations. The principal operating revenues of the sewer and lighting districts, of the Behavioral Health Managed Care fund, and of the County's internal service funds are charges to customers for sales and services. The sewer district also recognizes as operating revenue the portion of connection fees intended to recover the cost of connecting new customers to the system. Operating expenses for enterprise funds and internal service funds include the cost of sales and services, administrative expenses, and depreciation on capital assets. All revenues and expenses not meeting this definition are reported as nonoperating revenues and expenses.

When both restricted and unrestricted resources are available for use, it is the County's policy to use restricted resources first, then unrestricted resources as they are needed.

D. Assets, liabilities, and net assets or equity

1. Cash and investments

The County's cash and cash equivalents are comprised of cash on hand, demand deposits, and investments with original maturities of three months or less from the date of acquisition. For purposes of the statement of cash flows, each fund's share of pooled cash is treated as cash and equivalents.

State statutes authorize the County to invest in obligations of the U.S. Treasury, commercial paper, corporate bonds, municipal bonds, banker's acceptances, repurchase agreements, and the State Treasurer's Local Government Investment Pool (LGIP).

MULTNOMAH COUNTY, OREGON NOTES TO BASIC FINANCIAL STATEMENTS June 30, 2011 (dollar amounts expressed in thousands)

Investments for the County, as well as for its component units, are reported at fair value. The LGIP operates in accordance with appropriate state laws and regulations.

The County reports cash with fiscal agent and cash and investments with special restrictions imposed by grantors or regulations from other governments as restricted cash and investments.

2. Accounts receivables

Activities between funds that are representative of lending / borrowing arrangements outstanding at the end of the fiscal year are referred to as "due to / from other funds." Any residual balances outstanding between the governmental activities and business-type activities are reported in the government-wide financial statements as "internal balances."

Property tax receivables are deemed to be substantially collectible or recoverable through foreclosure. Accordingly, no allowance for doubtful tax accounts is deemed necessary. All other receivables are shown net of an allowance for uncollectibles.

Property taxes are levied and become a lien on July 1. Property taxes are assessed in October and tax payments are due November 15th of the same year. Under the partial payment schedule, the first one-third of taxes are due November 15th, the second one-third on February 15th, and the remaining one-third on May 15th. A three percent discount is allowed if full payment is made by November 15th and a two percent discount is allowed if two-thirds payment is made by November 15th. Taxes become delinquent if not paid by the due date and interest accrues after each trimester at a rate of one percent per month. Property foreclosure proceedings are initiated four years after the tax due date.

Multnomah County residents approved a personal income tax effective from calendar year 2003 through calendar year 2005. The tax was a 1.25% levy on the Oregon taxable income of Multnomah County residents reduced by an exemption amount. The revenues generated from the tax provided funding for public school districts within Multnomah County in addition to funding for elderly, disabled and mentally ill persons, and programs for public safety and health. As of fiscal year 2011, the County continues to collect delinquent accounts.

3. Inventories and prepaid items

Inventories of materials and supplies in the governmental funds are valued at average cost and is included in non-spendable classification of fund balances. Inventories of materials and supplies in the internal service funds are valued at the lower of average cost or market. All inventories are recorded as expenditures when consumed rather than when purchased.

Payments in excess of \$10 to vendors which reflect costs applicable to future accounting periods are recorded as prepaid items in both government-wide and fund financial statements.

4. Fund balances and net assets

In the financial statements, assets in excess of liabilities are presented in one of two ways depending on the measurement focus used in the reporting fund.

On the *Balance Sheet – Governmental Funds*, assets in excess of liabilities are reported as fund balances and are segregated into separate classifications indicating the extent to which the County is bound to honor constraints on the specific purposes for which those funds can be spent. The Finance and Budget Policies state the County will spend restricted resources first, followed by committed then assigned, with unassigned resources spent last.

Fund balance is reported as *Nonspendable* when the resources cannot be spent because they are either in a nonspendable form or legally or contractually required to be maintained intact. Resources in nonspendable form include inventories and prepaid items.

Fund balance is reported as *Restricted* when the constraints placed on the use of resources are either: (a) externally imposed by creditors (such as through debt covenants), grantors, contributors, or laws or regulations of other governments; or (b) imposed by law through constitutional provisions or enabling legislation.

Fund balance is reported as *Committed* when the Board of County Commissioners (BOCC) passes an ordinance or resolution that places specific constraints on how the resources may be used. The BOCC can modify or rescind the ordinance or resolution at any time through passage of an additional ordinance or resolution.

Resources that are constrained by the County's intent to use them for a specific purpose, but are neither restricted nor committed, are reported as *Assigned* fund balance. The County has not established a policy regarding the assignment of funds, so this category of fund balance represents the residual amounts not otherwise reported as unspendable, restricted or committed in governmental funds outside of the General Fund.

Unassigned fund balance is the residual classification for the General Fund. This classification represents fund balance that is not otherwise reported as unspendable, restricted or committed within the General Fund. This classification is also used to report any negative fund balance amounts in other governmental funds.

On the government-wide *Statement of Net Assets*, the proprietary funds' *Statement of Net Assets*, and the fiduciary funds' *Statement of Fiduciary Net Assets*, net assets are segregated into restricted and unrestricted balances. Restrictions are limitations on how the net assets may be used. Restrictions may be placed on net assets by an external party that provided the resources, by enabling legislation or by the nature of the asset.

MULTNOMAH COUNTY, OREGON NOTES TO BASIC FINANCIAL STATEMENTS June 30, 2011 (dollar amounts expressed in thousands)

Net assets invested in capital assets, net of related debt represents total capital assets less accumulated depreciation less debt directly related to capital assets. This amount is reported on the Statement of Net Assets and in the financial statements for Proprietary Fund types.

Certain revenues derived from specific taxes or other earmarked revenue sources are considered restricted assets. Such revenues include dedicated property taxes, state gas tax, intergovernmental grants, and charges for services which are legally restricted to finance particular functions or activities. In addition, proceeds from general obligation bonds, revenue bonds, and full faith and credit bonds are restricted to support the specific purpose for which the debt was issued. Such net assets are reported as restricted on the *Statement of Net Assets* and are recorded in separate funds supporting the specific function or operation.

5. Capital assets

Capital assets, which includes land, right of ways, property, equipment, infrastructure assets (e.g., roads, bridges, sidewalks, sewers, street lighting, and similar items), and their improvements, are reported in the applicable governmental or business-type activities columns in the government-wide financial statements. Capital assets are defined by the County as assets with an initial, individual cost of more than \$5 for equipment and \$100 for infrastructure and software with an estimated useful life of at least three years. Such assets are recorded at historical cost or estimated historical cost if purchased or constructed. Donated capital assets are recorded at east market value at the date of donation.

The costs of normal maintenance and repairs that do not add to the value of the asset or materially extend assets lives are not capitalized. Major outlays for capital assets and improvements are capitalized as projects are constructed. Interest incurred during construction phases of capital assets of business-type activities is included as part of the capitalized value of the assets constructed. During the year, the County incurred no interest expense for capital assets for business-type activities.

Capital assets are depreciated unless they are inexhaustible in nature, such as land and right of ways. Property, plant, and equipment of the County, as well as the component units, are depreciated using the straight line method over the following estimated useful lives:

Motor vehicles	3 to 10 years
 Sewer systems 	50 years
Street lighting	30 years
 Equipment, including software 	3 to 20 years
 Roads and bridges 	40 years
 Buildings and improvements 	40 years

54

6. Other assets

Included in other assets are unamortized bond issuance costs and the unamortized pension asset. In governmental fund types, bond issuance costs are recognized in the current period. In the government-wide financial statements bond issuance costs are capitalized and amortized over the term of the bond using the straight-line method, which approximates the effective interest method. The net pension asset in the *Statement of Net Assets* has been recognized in connection with the debt issued by the County in 1999 to fund the County's Public Employees Retirement System (PERS) unfunded accrued actuarial liability (UAAL). The pension asset is amortized over the life of the debt or thirty years. Amortization expense on the pension asset and the bond issuance costs are included in the general government line item on the *Statement of Activities*.

7. Unearned / Deferred revenues

Unearned revenues will be recognized as revenue in the fiscal year they are earned in accordance with the accrual basis of accounting. Deferred revenues reported in the governmental fund financial statements represent unearned revenues or revenues which are measurable but not available. In accordance with the modified accrual basis of accounting, these items are reported as deferred revenues.

8. Compensated absences

It is the County's policy to permit employees to accumulate earned but unused vacation, compensatory and sick leave benefits. There is no liability for unpaid accumulated sick leave since the County does not have a policy to pay any amounts when employees separate from service with the County. All vacation pay and compensatory time is accrued when incurred in the government-wide statements and proprietary funds statements. A liability for these amounts is reported in governmental funds only if they have matured, for example, as a result of employee resignations and retirements at June 30. Liabilities for compensated absences are liquidated as employees separate from service and receive payment for accumulated leave benefits. Expenditures for liquidating the liabilities are recorded in the General, Special Revenue, Capital Projects, Enterprise, and Internal Service Funds.

9. Long-term obligations

In the government-wide financial statements and for proprietary fund types in the fund financial statements, long-term debt and other long-term obligations are reported as liabilities in the applicable governmental activities, business-type activities, or proprietary fund type statement of net assets. When incurred, bond premiums and discounts are deferred and amortized over the life of the bonds using a method that approximates the effective interest method. Bonds payable are reported net of the applicable bond premium or discount. The difference between the reacquisition price (funds required to refund the old debt) and the net carrying value of the refunded debt is an economic gain or loss, and

is treated as a deferred charge on refunding. This deferred charge is reported as a reduction to the bonds payable on the *Statement of Net Assets* and is being amortized as a component of interest expense.

In the fund financial statements, governmental fund types recognize bond premiums and discounts, as well as bond issuance costs, during the current period. The face amount of debt issued is reported as other financing sources. Premiums received on debt issuances are reported as other financing sources while discounts on debt issuances are reported as other financing uses.

Certain facility leases contain fluctuating or escalating payments, where the rent expense is recorded on a straight-line basis over the lease term. This liability is recorded on the *Statement of Net Assets* as a deferred lease obligation representing the cumulative difference between rent expense and rent payments.

10. Net other postemployment benefits obligation (net OPEB obligation)

The County implemented Governmental Accounting Standards Board (GASB) Statement No. 45, Accounting and Financial Reporting by Employers for Postemployment Benefits Other Than Pensions for fiscal year ending June 30, 2006. The County used a five year look-back approach to compute its net OPEB obligation. The net OPEB obligation is recognized as a long-term liability in the government-wide financial statements. The liability reflects both the lump sum payments to employees and the present value of expected future payments. The net other post employment benefits liability and expenditure in the governmental fund financial statements are limited to amounts that become due and payable as of the end of the fiscal year.

11. Pollution Remediation Obligations

In fiscal year 2009 the County implemented Governmental Accounting Standards Board (GASB) Statement No. 49, *Accounting and Financial Reporting for Pollution Remediation Obligations*. GASB 49 was retroactive, however the County did not report any obligations that required a restatement of beginning net assets. Under this accounting standard, when the County determines a pollution remediation obligation exists and management is able to make a reasonable and supportable estimation of expected outlays, a long-term liability is recorded.

In the County's Government-wide and Proprietary Fund Financial Statements on a full accrual basis, pollution remediation costs are reported in the *Statement of Revenues, Expenses and Changes in Fund Net Assets* as a program or operating expense (or as revenues for recoveries received after all remediation activities have been completed), special item or extraordinary item.

In the County's Governmental Fund Financial Statements on a modified accrual basis, expenditures and liabilities are recognized upon receipt of goods and services. Estimated

recoveries from insurers and other responsible parties reduce any associated pollution remediation expenditures when the recoveries are measurable and available.

12. Contributions and in-kind donations

Contributions of cash, property or equipment received from other governments are credited to contribution revenue and recorded in the government wide financial statements. The County also receives financial gifts and gifts in-kind from The Library Foundation. These in-kind donations from The Library Foundation are recorded at fair value upon receipt to contribution revenue in the government wide and fund financial statements.

13. Estimates

The preparation of the financial statements in conformity with accounting principles generally accepted in the United States of America require management to make estimates and assumptions that affect the amounts reported in the financial statements and accompanying notes. Actual results may differ from those estimates.

14. Reclassifications

Certain amounts from the financial statements of the discretely presented component units have been reclassified to conform with the presentation requirements of the primary government's financial statements.

E. New accounting pronouncements and accounting standards

The following pronouncements have been issued by the Governmental Accounting Standards Board (GASB):

- 1. GASB Statement No. 54, Fund Balance Reporting and Governmental Fund Type Definitions. This statement establishes new categories for reporting fund balances and revises the definitions for governmental fund types. This statement is effective for Multnomah County for fiscal year ending June 30, 2011. Management began reviewing the requirements of this standard during the fiscal year ended June 30, 2010, and transferred the resources of the General Reserve Fund previously reported as a separate Special Revenue fund back into the General Fund as of June 30, 2010 as it did not meet the criteria to be reported as a separate special revenue fund. Implementing this standard had impacted the reporting of fund balance for governmental funds, with detail for the different classifications of fund balance as defined by the standard provided in note 3.6.
- GASB Statement No. 59, Financial Instruments Omnibus. This statement will improve existing financial reporting and disclosure requirements of certain financial instruments and external investment pools for which significant issues have been identified in practice. This statement is effective for Multnomah County for fiscal

year ending June 30, 2011. Management has reviewed the requirements of this standard and has determined there is no impact as the County does not own or invest in types of financial instruments addressed by the standard.

3. GASB Statement No. 64, Derivative Instruments: Application of Hedge Accounting Termination Provisions – an amendment of GASB Statement No. 53. This statement will be effective for fiscal year ending June 30, 2012, and is intended to clarify whether an effective hedging relationship continues and hedge accounting should continue to be applied in certain circumstances related to interest rate and commodity swap agreements. Management has reviewed the requirements of this standard and has determined there is no impact as the County does not own or invest in the types of agreements addressed by the standard.

Note 2. Stewardship, compliance, and accountability

A. Budgetary information

Annual budgets are adopted on a basis consistent with generally accepted accounting principles for all governmental funds except the trust funds. All annual appropriations lapse at fiscal year end.

During the month of February each year, all agencies of the County submit requests for appropriations to the County Chair so that a budget may be prepared. By May 15, the proposed budget is presented to the County Board of Commissioners for approval. The Board holds public hearings and a final budget must be prepared and adopted no later than June 30.

The adopted budget is prepared by fund and department. The County's department managers may make transfers of appropriations within a department and fund. Transfers and changes (increases) of appropriations between departments or funds require the approval of the Board. The legal level of budgetary control, (i.e., the level at which expenditures may not legally exceed appropriations) is the fund and department level. The Board approved one supplemental budget and several other budgetary appropriations throughout the year.

B. Expenditures in excess of appropriations

Oregon state law requires disclosure of fund expenditures in excess of budgeted appropriations. For the year-ended June 30, 2011, expenditures exceeded appropriations in the Risk fund in the Department of County Management by \$14,708. During fiscal year 2011, the Risk fund provided significant resources to the Willamette River Bridges fund, a special revenue fund, via an internal loan approved by the Board to assist with the Sellwood Bridge construction project. These resources were transferred to the Willamette River Bridges fund, however the Risk fund's budgeted amounts were not

properly adjusted to reflect this transfer. As a result the County incurred a budget violation. This over expenditure was funded by available fund balance.

Note 3. Detailed notes on all funds

A. Cash and investments

Multnomah County pools virtually all funds for investment purposes. All appropriate funds are allocated interest based on the average daily cash balance of the fund and the average monthly yield of the County's investment portfolio. Each fund's portion of this pool is displayed as "Cash and Investments."

Changes to Oregon Revised Statutes, Chapter 295 have resulted in the Office of the State Treasurer being given responsibility for overseeing collateralization of public funds held by depositories in Oregon. The County independently monitors its depository institutions for indications that could potentially cause loss of County funds. Funds deposited with fiscal agents for the purpose of meeting the payment of principal or interest on bonds or like obligations are not required to be collateralized per Oregon Revised Statutes, Chapter 295.005.

Oregon Revised Statutes, Chapter 294, authorizes the County to invest in obligations of the U.S. Treasury, U.S. Government agencies and instrumentalities, bankers' acceptances guaranteed by a qualified financial institution, commercial paper, corporate bonds, repurchase agreements, State of Oregon Local Government Investment Pool (LGIP), and various interest-bearing bonds of Oregon and other municipalities.

The County's investments are governed by a written investment policy that is reviewed annually by the Multnomah County Investment Advisory Board, and is adopted annually by the Board of County Commissioners. The policy specifies the County's investment objectives, benchmarks, required diversification by security type and by maturity, and the reporting requirements.

The County's investment policy requires that a third party be used for safekeeping of investment instruments. Investment securities purchased or sold pursuant to the County's investment policy are delivered via payment by book entry or physical delivery to a third party custodian.

The County's investment policy also requires that the market value plus accrued interest of the securities collateralizing repurchase agreements exceeds the face amount of the repurchase agreement by margins prescribed in writing by the Oregon Short-Term Fund Board, providing the County with a margin against a decline in the market value of the securities. The market value plus accrued interest of the securities purchased under repurchase agreements did not fall below the required level during the year.

MULTNOMAH COUNTY, OREGON NOTES TO BASIC FINANCIAL STATEMENTS June 30, 2011 (dollar amounts expressed in thousands)

The County is authorized to invest in the LGIP, an external investment pool, within prescribed limits. The investments are booked at fair value and are the same as the value of the pool shares. The LGIP investments and all other investments are governed by a written investment policy that is reviewed annually by the Oregon Short-Term Fund Board. The Oregon Short-Term Fund Board is comprised of members of local government and private investment professionals, who are appointed by the Governor of the State of Oregon. The Oregon Short-Term Fund financial statements and its portfolio rules can be obtained at www.ost.state.or.us. LGIP is not rated by any national rating service.

At year-end, the carrying amount of the County's deposits was \$62,952 and the bank balance was \$62,929. The bank balance was covered by federal depository insurance (FDIC) or by collateral held by one or more of the State's authorized collateral pool managers. The remaining balance of \$23 represents petty cash accounts that were uninsured and uncollateralized.

As of June 30, 2011, the County had the following unrestricted cash and investments:

		Weighted		Weighted Average
		Average	Risk	Maturity
Investment Type	Fair Value	Yield	Concentration	(in months)
US Agencies	\$ 176,160	0.53%	55.2%	11.5
Corporate Debt	24,894	0.83%	7.8%	6.6
Bankers' Acceptances	7,486	0.25%	2.3%	< 1
Local Government				
Investment Pool	48,209	0.50%	15.0%	< 1
Cash and Equivalents	62,926	0.14%	19.7%	< 1
Total unrestricted cash and investments	\$ 319,675		100%	

Portfolio weighted average maturity 6.9

As of June 30, 2011, the County had the following restricted cash and investments. Cash with Fiscal Agent and Miscellaneous Restricted Funds had weighted average maturities less than one month. The Pledged Investment had a weighted average maturity less than two months.

		Weighted	
	Fair	Average	Risk
Investment Type	Value	Yield	Concentration
Cash with Fiscal Agent	\$ 1,075	0.00%	77.8%
US Agency	280	0.05%	20.3%
Misc Restricted Funds	26	0.00%	1.9%
	\$ 1,381	0.05%	100.0%
	60		

The County maintains cash with fiscal agent accounts to set aside for debt service requirements per the trustees and bond indentures.

The County's unrestricted and restricted cash and investments are reported in governmental activities, business-type activities, and in fiduciary funds.

	Unrestricted	Restricted	Total
Governmental Activities	\$ 275,091	\$ 1,355	\$ 276,446
Business-type Activities	24,857	-	24,857
Fiduciary Funds	19,727	26	19,753
Total Cash and Investments	\$ 319,675	\$ 1,381	\$ 321,056

At June 30, 2011, the County had the following corporate debt in its investment portfolio with the credit ratings noted by Standard & Poor's and Moody's respectively:

		Credit	
Investment Type / Issuer	Fair Value	Rating	Maturity
Corporate note – Berkshire Hathaway	4,212	AA+/Aa2	09/15/12
Corporate note - General Electric Credit Corp	1,437	AA+/Aa2	08/13/12
Corporate note - Student Loan Marketing Assoc	537	N/A/Aaa	08/01/12
Corporate note - Wachovia Mortgage (WF Corp)			
(Rated by Fitch AA-)	3,033	N/A/AA2	09/28/11
Corporate note FDIC insured – Goldman Sachs	4,561	AAA/Aaa	07/15/11
Corporate note FDIC insured - Oriental Bank &			
Trust (Rated by Fitch AAA)	1,017	AA+/N/A	03/16/12
Corporate note FDIC insured – Regions Bank	4,301	AA+/Aaa	12/09/11
Corporate note FDIC insured - Wells Fargo Corp	5,796	AA+/Aaa	12/09/11
Totals	\$ 24,894		

At June 30, 2011, the County had the following investments in US Government Agencies that were implicitly guaranteed by the US Government:

	Fair	Credit
Investment Type / Issuer	Value	Rating
Agency notes – Federal Home Loan Bank	\$ 69,429	AAA
Agency notes – Federal Farm Credit Bank	18,197	AAA
Agency notes - Federal Home Loan Mortgage Corp	31,363	AAA
Agency notes – Federal National Mortgage Association	42,166	AAA
Agency notes – Federal Agricultural Mortgage	15,005	
Total	\$176,160	

As a means of limiting its exposure to fair value losses resulting from rising interest rates, the County's investment policy limits maturities as follows:

MULTNOMAH COUNTY, OREGON NOTES TO BASIC FINANCIAL STATEMENTS June 30, 2011 (dollar amounts expressed in thousands)

Maturity	Cumulative Constraint
Less than 30 days	10%
Less than 90 days	25%
Less than 270 days	50%
Less than 1 year	70%
Less than 3 years	100%

If the goals of maturity limits are exceeded by 5% or more for ten successive business days, prompt notification to the County's Chief Financial Officer and the County's Investment Advisory Board is required. In addition, to limit its exposure to losses due to asset concentration, the County's investment policy and Oregon Revised Statutes limit asset concentration as follows:

- Corporate indebtedness must be rated on the settlement date A-1 or AA or better by Standard and Poor's Corporation or P-1 or Aa by Moody's Investors Service, or the equivalent rating by any nationally recognized statistical rating organization.
- 2. Notwithstanding item one, corporate indebtedness must be rated A-2 or A by Standard & Poor's and P-2 or A by Moody's, or the equivalent rating by any nationally recognized statistical rating organization when issued by a business enterprise that has its headquarters in Oregon, employs more than 50% of its permanent workforce in Oregon, or has more than 50% of its tangible assets in Oregon.
- Purchase of commercial paper and other corporate debt not insured by an agency of the U.S. Government up to 25% of the total investment portfolio is allowed, but may exceed that limit up to 30% for a period not to exceed ten consecutive business days.
- 4. U.S. Government Agencies are limited to 75% of the investment portfolio.
- Investments guaranteed by an agency of the U.S. Government (e.g., the U.S. Treasury or the Federal Depository Insurance Corporation) may be owned without limit.

Additionally, to limit its exposure to asset concentration risk, the County restricts the total investment that can be made in the corporate indebtedness of a single corporate entity and its affiliates and subsidiaries to 5% of the total investment portfolio. The County did not have any investments that exceeded this limit during the year.

The County manages custodial credit risk for deposits and investments in accordance with Oregon Revised Statutes and the County's investment policy. As of June 30, 2011, the County's bank balance of \$62,929 was not exposed to custodial credit risk.

B. Receivables

Receivables as of year-end for the County's individual major funds, and nonmajor and internal service funds in the aggregate, including the applicable allowances for uncollectible accounts, are noted on the following page. Included in General fund loans receivable balance is a loan from the County to a community based health organization. The loan agreement was executed in fiscal year 2008 in order to sustain operating costs for the health organization. As of June 30, 2011, the total loan receivable balance was \$1,229, netted with a related allowance for uncollectible accounts of \$860.

MULTNOMAH COUNTY, OREGON NOTES TO BASIC FINANCIAL STATEMENTS June 30, 2011 (dollar amounts expressed in thousands)

MULTNOMAH COUNTY Accounts Receivable

				Governmental Ac	tivities				
	General Fund	Federal and State Program Fund	Library Fund	Capital Improvement Fund	Internal Service Funds	Nonmajor Funds	Total Governmental Activities	Business- type Activities	Total
Receivables:									
Taxes: Income Property Other	\$ 12,882 12,271 4,110	\$	\$ 2,098	\$ - - -	\$ - - -	\$- 468 1,787	\$ 12,882 14,837 5,897	\$ - - -	\$ 12,882 14,837 5,897
Accounts	33,642	32,797	448	485	874	14,343	82,589	12	82,601
Loans Interest	955	700	-	-	-	-	700 955	58	700 955
Special assessments Contracts	11 1.407		-	205	364	1,622	11 3,598	58	69 3,598
Gross receivables Less: allowance for	65,278	33,497	2,546	690	1,238	18,220	121,469	70	121,539
discounts/uncollectibles	(12,803)	(818)	-		-	-	(13,621)	(3)	(13,624)
Net total receivables	\$ 52,475	\$ 32,679	\$ 2,546	\$ 690	\$ 1,238	\$ 18,220	\$ 107,848	\$ 67	\$ 107,915

2

Revenues of Dunthorpe-Riverdale and Mid County Service Districts are reported net of uncollectible amounts. Total uncollectible amounts related to revenues are all for prior periods.

Governmental funds report deferred revenue in connection with receivables for revenues that are not considered to be available to liquidate liabilities of the current period. Governmental funds also defer revenue recognition in connection with resources that have been received, but not yet earned. At the end of the current fiscal year, the various components of deferred revenue reported in the governmental funds were as follows:

	Unavailable	Unearned	Total
Personal income tax receivable	\$ 12,836	\$ -	\$ 12,836
Allowance for doubtful accounts - personal income tax	(12,539)	-	(12,539)
Property taxes receivable (General Fund)	9,971	-	9,971
Property taxes receivable (other governmental funds)	2,079	-	2,079
Clinic fee revenues	21,460	-	21,460
Grant draws prior to meeting all eligibility			
Requirements	-	2,368	2,368
Loans receivable	-	700	700
Special assessments receivable	-	11	11
Contracts receivable	-	2,900	2,900
Contract revenue received in advance	-	75	75
Tax title land sales inventory	-	586	586
State vaccine inventory	-	628	628
Total deferred revenue for governmental funds	\$ 33,807	\$ 7,268	\$ 41,075

Amounts reported above as unearned are reported as unearned revenue in governmental activities on the *Statement of Net Assets*. Governmental activities also include Internal Service Funds, which report \$43 in unearned revenue, resulting in total unearned revenue on the *Statement of Net Assets* of \$7,311.

MULTNOMAH COUNTY, OREGON NOTES TO BASIC FINANCIAL STATEMENTS June 30, 2011 (dollar amounts expressed in thousands)

C. Capital assets

Capital asset activity for the year ended June 30, 2011 was as follows:

Primary Government

	Beginning Balance	Increases	Transfers	Decreases	Ending Balance
Governmental activities:					
Capital assets, not being depreciated:					
Land	\$ 15,107	\$ -	\$ -	\$ -	\$ 15,107
Right-of-way	196,917	5	-	-	196,922
Construction in progress	8,401	35,502	(4,334)	(27)	39,542
Buildings-not in service	51,164	-	-	-	51,164
Total capital assets, not being depreciated	271,589	35,507	(4,334)	(27)	302,735
Capital assets, being depreciated:					
Buildings	368,147	2,056	3,543	(846)	372,900
Improvements other than buildings	461	55	111	-	627
Machinery and equipment	112,632	10,286	680	(8,441)	115,157
Bridges	154,855	293	-	(141)	155,007
Infrastructure	363,525	2,988	-	(366,513
Total capital assets being depreciated	999,620	15,678	4,334	(9,428)	1,010,204
Less accumulated depreciation for:					
Buildings	(141,026)	(9,042)	-	547	(149,521)
Improvements other than buildings	(178)	(16)	-	-	(194)
Machinery and equipment	(77,653)	(9,896)	-	8,406	(79,143)
Bridges	(69,030)	(2,394)	-	4	(71,420)
Infrastructure	(247,964)	(9,139)	-	-	(257,103)
Total accumulated depreciation	(535,851)	(30,487)	-	8,957	(557,381)
Total capital assets being depreciated, net	463,769	(14,809)	4,334	(471)	452,823
Governmental activities capital assets, net	\$ 735,358	\$ 20,698	-	\$ (498)	\$ 755,558
Business-type activities:					
Capital assets, not being depreciated:					
Construction in progress	\$ 305	\$ -	\$ (305)	\$ -	\$-
Total capital assets, not being depreciated	305		(305)		-
Capital assets, being depreciated:					
Improvements other than buildings	5,984	49	305	-	6,338
Total capital assets being depreciated	5,984	49	305		6,338
Less accumulated depreciation for:					
Improvements other than buildings	(2,593)	(133)		-	(2,726)
Total accumulated depreciation	(2,593)	(133)			(2,726)
Total capital assets being depreciated, net	3,391	(84)	305		3,612
Business-type activities capital assets, net	\$ 3,696	\$ (84)	\$ -	\$ -	\$ 3,612

During fiscal year 2005 the County finalized the construction of the Wapato Jail. The total cost of the jail was \$51,164 and is included in the above capital asset schedule. Currently the County has not approved an operating budget for the jail and therefore the jail has not been placed into service and is not being depreciated. When the jail becomes operational it will be depreciated over forty years. The County is currently considering various plans to operate the Wapato Jail.

Depreciation expense was charged to functions / programs of the primary government as follows:

Governmental activities:		
General government	\$1	1,883
Health services		94
Social services		118
Public safety & justice		659
Community services		388
Library		6,593
Roads and bridges	1	0,752
Total depreciation expense – governmental activities	\$ 3	30,487
Business-type activities:		
Sewer	\$	68
Lighting		65
Total depreciation expense – business-type activities	\$	133

D. Other assets

Other assets, net of accumulated amortization at June 30, 2011 consist of the following:

Bond issuance costs	\$	573
Negative net pension asset	113,292	
	\$ 1	13,865

Amortization expense in the statement of activities on bond issuance costs and the negative net pension asset were \$62 and \$6,152, respectively for the year ended June 30, 2011.

E. Interfund receivables, payables, and transfers

Due from / to other funds:

The County records "due from" and "due to" transactions in order that individual funds will be able to meet cash flow needs at year end and prevent a fund from reporting a negative cash balance. The amount payable to the General Fund is related to providing interim working capital financing for federal reimbursement grants. This balance is

MULTNOMAH COUNTY, OREGON NOTES TO BASIC FINANCIAL STATEMENTS June 30, 2011 (dollar amounts expressed in thousands)

collected in the subsequent year. The composition of the interfund balance as of June 30, 2011 is as follows:

Receivable Funds	Payable Funds	Amount
General Fund	Federal and State Program Fund	\$ 250

Interfund Transfers:

Following are the County's interfund transfers for the year ended June 30, 2011. Significant transfers include \$15,093 from the General Fund to the Library Fund to supplement the Library's operations and \$9,000 from the Risk Management Internal Service Fund to the Willamette River Bridge Special Revenue Fund for an internal loan to meet the short term cash flow needs for the Sellwood Bridge replacement project.

	Transfers in:					
			Capital			
			Improve-	Other	Internal	Total
	General	Library	ment	Governmental	Service	transfers
Transfers out:	Fund	Fund	Fund	Funds	Funds	out
General Fund	\$ -	\$15,093	\$ 150	\$ 4,500	\$120	\$ 19,863
Other						
Governmental						
Funds	3,249	-	-	-	-	3,249
Internal Service						
Funds	-	-	889	9,640	-	10,529
Total transfers						
in:	\$3,249	\$15,093	\$1,039	\$ 14,140	\$ 120	\$ 33,641

F. Long-term liabilities

General Obligation Bonds

In March 2010, the County issued \$45,175 in General Obligation Refunding bonds, Series 2010 at a premium of \$4,870, with interest rates from 3.00% - 5.00%. These bonds were issued to refund previously issued General Obligation debt. At June 30, 2011 the outstanding balance on the Series 2010 bonds was \$38,620 and the balance on the unamortized premium was \$4,174.

General obligation bonds are direct obligations, pledge the full faith and credit of the County and are backed by the County's authority to levy property taxes. These bonds are generally issued as 20-year serial bonds with equal amounts of principal and interest maturing each year. General obligation bonds currently outstanding are as follows:

Purpose	Interest Rates	Amount
Governmental activities	3.00-5.00%	\$ 38,620

Annual debt service requirements to maturity for general obligation bonds are as follows:

Year Ending June 30	Principal	Interest
2012	\$ 6,825	\$ 1,645
2013	6,860	1,303
2014	7,210	951
2015	6,155	617
2016	5,665	349
2017	5,905	118
Total	\$ 38,620	\$ 4,983
Premium on long-term debt	4,174	
Total	\$ 42,794	

Revenue Bonds

The County also issues bonds where the government pledges specific revenue sources or income derived from the acquired or constructed assets to pay debt service. In November 2000, the County issued \$2,000 of revenue bonds to finance the costs of acquiring land and constructing, renovating, improving and equipping certain facilities to be used as a vocational training center for developmentally disabled residents of Multnomah County. This debt issue is subject to Federal arbitrage regulations. The County entered into a public / private partnership agreement with Port City Development (Port City), a 501(c)(3) non profit agency. The future lease payments from Port City are pledged revenues for the debt service on these bonds. The term of the agreement with Port City for future pledged revenues is through fiscal year 2034, and the outstanding balance on these future lease payments at June 30, 2011 was \$1,616. During fiscal year 2011 Port City paid \$36 towards the outstanding balance on this lease agreement. The total principal and interest paid on the bonds during the fiscal year were \$150 and \$48 respectively. The outstanding balance on the bonds was \$880 at June 30, 2011. The debt matures in fiscal year 2016.

Also in November 2000, the County issued \$3,500 of revenue bonds to re-finance the costs of acquiring real property and constructing facility improvements related to the Oregon Food Bank. In fiscal year 2006 the Oregon Food Bank satisfied their commitment to pledge future lease payments and no longer has any commitment to the County for this debt issue. The total principal and interest paid during the fiscal year were \$265 and \$85 respectively. The outstanding balance on the debt was \$1,550 at June 30, 2011. The debt matures in fiscal year 2016.

MULTNOMAH COUNTY, OREGON NOTES TO BASIC FINANCIAL STATEMENTS June 30, 2011 (dollar amounts expressed in thousands)

Revenue bonds outstanding at year-end are as follows:

Purpose	Interest Rates	Amount
Governmental activities	4.45-5.20%	\$ 2,430

Annual debt service requirements to maturity for revenue bonds are as follows:

Year Ending June 30	Principal	Interest
2012	\$ 435	\$ 113
2013	460	91
2014	485	66
2015	510	41
2016	540	14
Total	\$ 2,430	\$ 325

Full Faith and Credit Bonds

On December 1, 1999, the County issued \$184,548 in taxable Revenue Pension Obligation Bonds with interest rates from 6.49% to 7.74% to fund the County's unfunded accrued actuarial liability (UAAL). The County estimates that by funding the actuarial liability, the County will receive a present value savings of about \$35,776 between the amount calculated by the Oregon Public Employees Retirement System (PERS) to retire the UAAL and the amount of the debt repayment. Payment of principal and interest, except for a term bond, will be guaranteed by MBIA. At June 30, 2011, \$142,223 of these bonds were outstanding.

On May 15, 2003, the County issued \$9,615 in Full Faith and Credit Refunding Obligations, Series 2003 with interest rates from 1.50% to 3.25%. At June 30, 2011, \$3,185 of these bonds were outstanding.

On October 1, 2004, the County issued \$54,235 in Full Faith and Credit Refunding Obligations, Series 2004 at a premium of \$5,089, with interest rates from 3.00% to 5.00%. At June 30, 2011 the unamortized premium on the debt was \$2,884. The 2004 issue refunded \$27,985 of outstanding Full Faith and Credit Bonds, Series 2000 with interest rates from 5.00% to 5.50% and \$22,015 of outstanding Certificates of Participation, Series 1999 with interest rates from 4.00% to 4.75%, and \$4,960 of outstanding Certificates of Participation, Series 1999 with interest rates from 4.00% to 4.75%, and \$4,960 of outstanding Certificates of Participation, Series 1998 with interest rates from 3.75% to 4.90%. The difference between the present value of the old debt service requirements and the present value of the new debt service requirements is a deferred charge of \$3,887, which is amortized as a component of interest expense over the life of the new debt. The Series 2000 and Series 1999 have since been paid off in full. At June 30, 2011 the deferred charge was \$2,203. At June 30, 2011, \$48,260 of these bonds were outstanding. On March 31, 2010, the County issued \$9,800 in Full Faith and Credit Obligations, Series 2010 at a premium of \$573, with interest rates from 2.00%. The obligations

telephone enhancements, deferred facilities maintenance and assist with a project to automate the movement of library materials. At June 30, 2011, the balance on the unamortized premium was \$491 and \$8,490 on the debt was outstanding.

On December 14, 2010, the County issued \$15,000 in Full Faith and Credit Obligations, Series 2010B at a discount of \$30 with interest rates from 4.00% to 4.70%. The proceeds from the sale of the obligations will be used to finance the construction costs for the East County Courthouse. At June 30, 2011 the entire debt issue was outstanding.

Full faith and credit bond obligations outstanding at year-end are as follows:

Purpose	Interest Rates	Amount
Governmental activities	1.50-7.74%	\$ 217,158

Annual debt service requirements to maturity for full faith and credit bonds are as follows:

Year Ending June 30	Principal	Interest
2012	\$ 18,805	\$ 8,630
2013	12,924	15,439
2014	12,932	16,066
2015	12,074	16,756
2016	12,895	15,169
2017 - 2021	91,812	55,802
2022 - 2026	31,628	135,309
2027 - 2030	24,088	142,854
Total, before deferred charge	217,158	\$ 406,025
Deferred charge, net	(2,203)	
Premium on long-term debt, net	3,375	
Total	\$ 218,330	

The full faith and credit bonds are included in the bonds payable line item on the *Statement of Net Assets*.

Full faith and credit bonds	Long-term	Current	Total
Maturities	\$ 198,353	\$ 18,805	\$ 217,158
Deferred charge	(1,944)	(259)	(2,203)
Premium on long-term debt	2,954	421	3,375
Total	\$ 199,363	\$ 18,967	\$ 218,330

MULTNOMAH COUNTY, OREGON NOTES TO BASIC FINANCIAL STATEMENTS June 30, 2011 (dollar amounts expressed in thousands)

Capital Leases

The County has entered into various lease/purchase agreements to acquire property and equipment. These lease agreements qualify as capital leases for accounting purposes and have been capitalized in accordance with accounting principles generally accepted in the United States of America. During fiscal year 2011, the County entered into a seven year capital lease agreement to rent space in a warehouse for the Sheriff's Office. Total assets acquired through capital leases are as follows:

	Governmenta	
Asset	А	ctivities
Buildings	\$	78,765
Less: Accumulated depreciation		(31,569)
Total	\$	41,196

Capital lease obligations outstanding at year-end are as follows:

Purpose	Interest Rates	Amount
Governmental activities	2.50-4.90%	\$ 1,719

Future minimum lease payments are as follows:

	Governmental		
Year Ending June 30	Principal	Interest	
2012	\$ 122	\$ 130	
2013	129	123	
2014	135	118	
2015	142	111	
2016	149	103	
2017 - 2021	287	437	
2022 - 2026	262	329	
2027 - 2031	436	154	
2032	57	2	
Total	\$ 1,719	\$ 1,507	

Loans Payable

In fiscal year 2009, the County entered into a loan with another governmental agency for the purpose of making capital improvements to the County road system. The loan obligation outstanding at year-end are as follows:

Purpose	Interest Rates	Amount
Governmental activities	3.98%	\$ 3,414

72

Annual debt service requirements to maturity for long term loans outstanding at year-end are as follows:

Year Ending June 30	Principal	Interest
2012	\$ 345	\$ 68
2013	291	122
2014	303	111
2015	315	99
2016	327	86
2017 - 2021	1,833	223
Total	\$ 3,414	\$ 709

Pollution Remediation Obligations

Pollution remediation obligations address the current or potential detrimental effects of existing pollution by participating in pollution remediation activities, including precleanup activities, cleanup activities, government oversight and enforcement-related activities, and postremediation monitoring. Included in the current year's additions and reductions are pollution remediation activities related to various properties where the County is responsible for cleanup costs. The year-end liability for pollution remediation includes estimates for site cleanup costs on four County owned properties. In two of the four sites, subsurface contamination was discovered. Contaminated soil is present at both sites, and contaminated ground water is being monitored and treated as necessary at one location. Both sites are subject to DEQ regulation and oversight at this time. At a third site, the County has commenced an investigation of property it owns that is a former landfill site, to assess if potential methane and leachate issues warrant further remedial action under applicable state or other regulations. A fourth site involves concrete tanks containing sludge and traces of hazardous waste and asbestos. In each of the four sites, the County legally obligated itself to commence cleanup or monitoring. The pollution remediation activities were paid by a capital project fund and an internal service fund.

In addition, the County is addressing pollution remediation concerns in connection with the construction of a new County bridge, the Sellwood Bridge project. Any pollution remediation costs incurred with the construction of the Sellwood Bridge project will be capitalized with the bridge. Management estimates any pollution remediation costs for the Sellwood Bridge project to be immaterial to the total construction cost for the bridge.

The calculation for the June 30, 2011 pollution remediation obligation is an estimate determined by management using the expected cash flow techniques and applying probabilities to the pollution remediation activities. The County's pollution remediation obligation is an estimate that is subject to changes resulting from price increases and decreases, changes in technology as well as changes in applicable laws and regulations. The coult reduce the liability. Changes in the County's pollution remediation are noted in the schedule below and the liability is recorded on the *Statement of Net Assets*.

MULTNOMAH COUNTY, OREGON NOTES TO BASIC FINANCIAL STATEMENTS June 30, 2011 (dollar amounts expressed in thousands)

Changes in long-term liabilities

Long-term liability activity for the year ended June 30, 2011 was as follows:

Governmental Activities	Beginning Balance	Additions	Adjustments & Reductions	Ending Balance	Due Within One Year
General Obligation Bonds	\$ 50,045	\$ -	\$ 7,251	\$ 42,794	\$ 7,251
Revenue Bonds	2,845	-	415	2,430	435
Full Faith and Credit Bonds	220,352	15,000	17,022	218,330	18,966
Capital Leases	1,020	815	116	1,719	122
Loans Payable	2,132	1,282	-	3,414	345
Long-term debt before					
Other long-term liabilities	276,394	17,097	24,804	268,687	27,119
Pollution Remediation					
Obligations	375	286	285	376	376
Compensated Absences	24,260	28,866	27,440	25,686	7,010
Governmental activity					
long-term liabilities	\$ 301,029	\$ 46,249	\$ 52,529	\$ 294,749	\$ 34,505
Business-Type Activities Compensated Absences	\$ 25	\$ 3	\$ 12	\$ 16	\$ 9

Conduit Financing

Multnomah County Conduit Financing

On December 1, 1999, the County issued \$9,830 in Higher Education Variable Rate Demand Revenue Bonds. The proceeds of these bonds were used to provide funds to reimburse Concordia University for the costs of acquiring, constructing and improving the educational facilities of the University (the Project), fund a debt service reserve fund and pay the costs of issuing the bonds. The Higher Education Revenue Bonds have not been recognized as a liability of the County because the bonds are secured solely by the provisions of the Bond indenture and payments are made by Concordia University. As the County does not own any of the assets constructed or assume any liabilities associated with the Project, there is no balance sheet disclosure or recognition of revenues and expenditures within the County's financial statements. As of June 30, 2011, \$7,590 of the Higher Education Variable Rate Demand Revenue Bonds were outstanding.

On October 21, 2008, the County issued \$6,400 in Higher Education Revenue Bonds. The proceeds of the bonds were used to provide financing for Pacific Northwest College of Art (PNCA) for costs of acquisition, construction, additions, renovations and improvements to buildings used by the PNCA to accommodate new programs and enrollment growth. The Higher Education Revenue Bonds have not been recognized as a liability of the County because the bonds are secured solely by the provisions of the bond

indenture and payments are made by PNCA. As the County does not own any of the assets constructed or assume any liabilities associated with the project, there is no balance sheet disclosure or recognition of revenues and expenditures within the County's financial statements. As of June 30, 2011, \$6,074 of the Higher Education Revenue Bonds were outstanding.

The County's total conduit debt at June 30, 2011 was \$13,664. The County is not responsible or obligated for the repayment of conduit debt.

Hospital Facilities Authority of Multnomah County Conduit Financing

On December 3, 1998, the County created a component unit, the Hospital Facilities Authority of Multnomah County, Oregon (the Authority). The Authority issues hospital revenue bonds for construction and improvements to health facilities in Multnomah County. The proceeds of these bonds issues were used by health care facilities to finance various capital projects and refund outstanding bonds. The debt has not been recognized as a liability of the County or the Authority because the bonds are secured solely by the provisions of the bond indenture and payments are made by the health care facilities. The obligors have pledged the gross revenues of the health care facilities to secure payment of the bonds. The bonds shall not be payable from a charge upon any fund or asset, nor shall the County or the Authority be subject to any liability. No holder or holders of the bonds shall ever have the right to exercise the taxing power of the County to pay the bonds or the interest, nor to enforce payment against any property of the County. Upon completion of the project, the assets constructed or purchased are owned by respective health care facility. Since neither the County nor the Authority own any assets or assume any liabilities associated with the repayment, there is no balance sheet disclosure or recognition of revenues within the County's financial statements. A summary of the Authority's conduit debt is as follows:

D -1----

	Original	Balance June 30.
Obligor (Health Care Facility), debt issue, terms	Amount	2011
Terwilliger Plaza, Hospital Revenue and Refunding Bonds,		
Series 1999, due serially through December 1, 2029	\$ 26,000	\$ 21,500
Providence Health System, Revenue Bonds, Series 2004, due serially through October 1, 2024	100.000	95,995
Terwilliger Plaza, Revenue Bonds, Series 2006, due serially	,	,
through December 1, 2036 Pacific Mirabella (at South Waterfront Project), Variable	39,765	18,280
Rate Demand Revenue Bonds, Series 2008A and 2008B, due serially through September 30, 2048	221,645	173,985
Oregon Baptist (Retirement Homes Project), Variable Rate Demand Revenue and Refunding Bonds, Series 2009,		
entire principal due November 1, 2034	7,050	6,735

MULTNOMAH COUNTY, OREGON NOTES TO BASIC FINANCIAL STATEMENTS June 30, 2011 (dollar amounts expressed in thousands)

Adventist Health System/West, Revenue Bonds, Series 2009A, due September 1, 2021 and September 1, 2040	66,535	66,535
Holladay Park Plaza, Revenue and Refunding Bonds, Variable Rate Demand Revenue Refunding Bonds, Series		
2010A, due serially through December 1, 2040	14,460	14,460
	\$ 475,455	\$ 397,490

G. Fund balances and net assets

Fund balances, Governmental funds

On the Balance Sheet – Governmental Funds, the fund balances are reported in the aggregate in the classifications defined by GASB Statement No. 54, Fund Balance Reporting and Governmental Fund Type Definitions. Fund balances by classification for the year ended June 30, 2011 were as follows:

	General Fund	Federal and State Program Fund	Library Fund	PERS Bond Fund	Capital Improve- ment Fund	Other Govern- mental Funds	Total Govern- mental Funds
Fund balances							
Nonspendable:							
Inventories	\$ 264	\$ -	\$ -	\$ -	\$ -	\$ 523	\$ 787
Prepaid items	390	439	254	-	-	21	1,104
Restricted:							
Capital projects, buildings	-	-	-	-	18,621	-	18,621
Capital projects, information							
technology	-	-	-	-	-	4,920	4,920
Community support programs	-	8,045		-	-	794	8,839
Debt service	-	-	-	-	-	7,454	7,454
Document storage and retrieval	487	-	-	-	-	-	487
Road, bridge and bike path							
improvements	-	-	-	-	-	9,108	9,108
Committed:							
Capital projects, buildings	-	-	-	-	11,965	3,387	15,352
Capital projects, information							
technology	-	-	-	-	-	3,385	3,385
Community support programs	-	-	-	-	-	425	425
Debt service	-	-	-	54,737	-	11,338	66,075
Road, bridge and bike path							
improvements	-	-	-	-	-	9,000	9.000
Assigned:							
Capital projects, buildings	-	-	-	-	-	1.550	1,550
Capital projects, information						-,	-,
technology	-	-	-	-	-	415	415
Community support programs	-	-	-	-	-	251	251
Debt service	-	-	-	-	-	434	434
Library operations	_	_	16,355	_	-	-	16,355
Road, bridge and bike path			10,000				10,000
improvements	_	-	_	_	_	1,909	1,909
Unassigned	44,576	(312)				1,707	44,264
Total fund balances	\$45,717	\$ 8.172	\$16,609	\$54,737	\$ 30,586	\$ 54,914	\$ 210,735
rotai runu balances	φηυ,/17	φ 0,172	\$10,009	<i>\$34,131</i>	φ 50,580	φ 34,714	φ 210,755

Net assets

On the government-wide *Statement of Net Assets*, the net assets are reported in one of three classifications as *Invested in capital assets*, *net of related debt*, *Restricted*, or *Unrestricted*. Net assets by classification as of June 30, 2011 are:

	Primary Government					Compon	ent Unit
	Governmental Business-Type Activities Activities		Total The Li				
Net assets							
Invested in capital assets, net of related debt	\$	637,922	\$	3,612	\$ 641,534	\$	12
Restricted for:							
Nonexpendable – Library operations		-		-	-		4,042
Expendable:							
Capital projects, buildings		18,621			18,621		-
Capital projects, information technology		4,920		-	4,920		-
Community support programs		8,839		-	8,839		-
Debt service		7,831		-	7,831		-
Document storage and retrieval		487		-	487		-
Library operations		-		-	-		3,281
Road, bridge and bike path							
improvements		9,108		-	9,108		-
Unrestricted		81,502		17,442	98,944		9,654
Total net assets	\$	769,230	\$	21,054	\$ 790,284	\$	16,989

Note 4. Other information

A. Risk management

The County is exposed to various risks of loss related to torts; theft of, damage to, and destruction of assets; errors and omissions; and natural disasters for which the County carries commercial insurance. The County established risk management programs for liability and workers' compensation, whereby premiums are calculated on payroll expenses in all funds and are paid into the risk management fund. The funds are available to pay claims, claim reserves, and reduce administrative costs of the program. These interfund premiums are used to offset the amount of claims expenditure reported in the risk management fund. As of June 30, 2011, interfund premiums exceeded reimbursable expenditures. Liabilities of the fund are reported when it is probable that a loss has occurred and the amount of the loss can be reasonably estimated. Liabilities include an amount for claims that have been incurred but not reported (IBNRs). The result of the process to estimate the claims liability is not an exact amount as it depends on many complex factors, such as inflation, changes in legal doctrines, and damage awards. Accordingly, claims are re-evaluated periodically to consider the effect of inflation, recent claim settlement trends (including frequency and amount of payouts), and other economic and social factors. The estimate of the claims liability also includes amounts for incremental claim adjustment expenses related to specific claims and other

MULTNOMAH COUNTY, OREGON NOTES TO BASIC FINANCIAL STATEMENTS June 30, 2011 (dollar amounts expressed in thousands)

claim adjustment expenses regardless of whether allocated to specific claims. Estimated recoveries, for example from salvage or subrogation, are another component of the claims liability estimate. The County's excess insurance coverage policies cover claims in excess of \$750 for workers' compensation and \$1,000 for all liability claims. Settlements have not exceeded coverages for each of the past three fiscal years. The County anticipates the balance in the claims liability account at year-end will be paid within the next fiscal year.

Changes in the balances of claims liabilities during the past two years are as follows:

	Fiscal Year	Fiscal Year
	Ended 6/30/11	Ended 6/30/10
Unpaid claims, beginning of fiscal year	\$ 12,189	\$ 12,861
Incurred claims (including IBNRs)	27,991	27,325
Actuarial adjustment	(3,117)	(3,765)
Claim payments	(25,365)	(24,232)
Unpaid claims, end of fiscal year	\$ 11,698	\$ 12,189

B. Commitments and contingent liabilities

Amounts received or receivable from grant agencies are subject to audit and adjustment by grantor agencies, principally the federal and state governments. Any disallowed claims, including amounts already collected, may constitute a liability of the applicable funds. The amount, if any, of expenditures that may be disallowed by the grantor cannot be determined at this time, although the County expects such amounts, if any, to be immaterial.

The County is a defendant in various lawsuits. Although the outcome of these lawsuits is not presently determinable, in the opinion of the County's legal counsel the resolution of these matters will not have a material adverse effect on the financial condition of the County.

The following is a schedule by years of future minimum rental payments required under operating leases for certain land, buildings and equipment used in governmental operations that have initial or remaining noncancelable lease terms in excess of one year as of June 30, 2011.

Year ended June 30	
2012	5,154
2013	5,503
2014	4,375
2015	3,665
2016	3,042
2017 - 2021	2,327
2022 - 2026	15
Total minimum payments	\$ 24,081

The County recorded \$4,832 in rent expense for the year ended June 30, 2011.

The County has entered into various construction and non-construction contracts at fiscal year-end. The commitments noted below are evidenced by signed purchase orders or contracts which were entered into prior to June 30, 2011.

	Fiscal Year
Construction Commitment Description	Ended 6/30/11
Buildings	\$ 14,686
Bridges	26,946
Roads	6,903
Sewer	289
Total outstanding contracts	\$ 48,824

C. Postemployment benefits other than pensions

Plan description. The County administers a single-employer defined benefit healthcare plan per the requirements of collective bargaining agreements. The plan provides for postemployment healthcare insurance for eligible retirees and their spouses through the County's group health insurance plans, which covers 50% of the premium cost for retirees who meet certain eligibility requirements. Benefit provisions are established through negotiations between the County and representatives of collective bargaining units. The County's postemployment medical plan does not issue a publicly available financial report.

Funding policy. The County has not established a trust fund to supplement the costs for the net OPEB obligation. Contribution requirements also are negotiated between the County and union representatives. In general, the County offers retirees a health benefit equal to half of their monthly premium and retirees are required to pay the other half. The benefit is generally offered from age 58 to age 65. The County's regular health care benefit providers underwrite the retirees' policies. Retirees may not convert the benefit into an in-lieu payment to secure coverage under independent plans. The County is contractually obligated by collective bargaining agreements to contribute 1.75% of

79

MULTNOMAH COUNTY, OREGON NOTES TO BASIC FINANCIAL STATEMENTS June 30, 2011 (dollar amounts expressed in thousands)

annual covered payroll to fund this retiree benefit. At June 30, 2011, there were 654 retirees that were receiving the postemployment healthcare benefit. The required contribution is based on projected pay-as-you-go financing requirements. For fiscal year 2011, the County contributed \$7,334 to the plan. Of this amount, \$3,554 was explicitly contributed as part of the contractual obligation described above. The remaining \$3,780 represents the implicit subsidy derived from active employee contributions.

Annual OPEB cost and net OPEB obligation. The County's annual other postemployment benefit (OPEB) cost (expense) is calculated based on the annual required contribution of the employer (ARC), an amount actuarially determined in accordance with the guidance of GASB Statement No. 45. The ARC represents a level of funding that, if paid on an ongoing basis, is projected to cover normal costs each year and amortize any unfunded actuarial liabilities (or funding excess) over a period not to exceed thirty years. The following table shows the components of the County's annual OPEB cost for the fiscal year ending June 30, 2011, the amount actually contributed to the plan, and changes in the County's net OPEB obligation:

Annual required contribution (ARC)	\$ 14,193
Interest on net OPEB obligation	3,602
Adjustment to annual required contribution	(3,106)
Annual OPEB cost (expense)	14,689
Contributions made	(7,334)
Increase in net OPEB obligation	7,355
Net OPEB obligation - beginning of year	90,048
Net OPEB obligation - end of year	\$ 97,403

The County's annual OPEB cost, the percentage of annual OPEB cost contributed to the plan, and the net OPEB obligation for 2011 and three preceding years were as follows:

		Percentage of	
Fiscal	Annual	Annual OPEB	Net OPEB
Year Ended	OPEB Cost	Cost Contributed	Obligation
6/30/08	14,902	18%	\$ 70,136
6/30/09	12,232	18%	80,173
6/30/10	12,313	20%	90,048
6/30/11	14,689	50%	97,403

Funded status and funding progress. As of the most recent actuarial report, January 1, 2011, the actuarial accrued liability for benefits was \$154,498 and the actuarial value of assets was \$0, resulting in an unfunded actuarial accrued liability (UAAL) of \$154,498.

The covered payroll (annual payroll of active employees covered by the plan) was \$270,516 for fiscal year 2011 and the ratio of the UAAL to the covered payroll was 57%.

Actuarial valuations of an ongoing plan involve estimates of the value of reported amounts and assumptions about the probability of occurrence of events into the future. Examples include assumptions about future employment, mortality and the healthcare cost trend. Amounts determined regarding the funded status of the plan and the annual required contributions of the employer are subject to continual revisions as actual results are compared with past expectations and new estimates are made about the future. The schedule of funding progress, presented as required supplementary information following the notes to the financial statements, presents multiyear trend information about whether the actuarial value of plan assets is increasing or decreasing over time relative to the actuarial accrued liabilities for benefits.

Actuarial methods and assumptions. Projections of benefits for financial reporting purposes are based on the substantive plan (the plan as understood by the employer and the plan members) and include the types of benefits provided at the time of each valuation and historical pattern of sharing of benefit costs between the employer and the plan members to that point. The actuarial methods and assumptions used include techniques that are designed to reduce the effects of short-term volatility in actuarial accrued liabilities and the actuarial value of assets, consistent with the long-term perspective of the calculations.

In the most recently conducted, actuarial valuation (as of January 1, 2011), the projected unit credit method actuarial cost method was used. This method attempts to track the actual economic pattern of benefit accrual over an employee's working lifetime. The discount rate is selected based on historical and expected returns on the County's shortterm investment portfolio. A discount rate of 4.0% was used in the most recent actuarial valuation for the closed period. The actuarial report incorporates the projected effect of the healthcare reform law. The Patient Protection and Affordable Care Act (PPACA). passed into law in March 2010. A significant item in the law begins in 2018 when the County's plan may be subject to a 40% excise tax on the value of benefits provided above a certain dollar level. Because of some uncertainties in the excise tax component, the calculation of a precise obligation for this tax is impossible at this time. The report also states health care costs rates are trending down from 8.4% in 2011 to 7.1% in 2016 for the major medical component, which is representative for the overall plan. The report includes assumptions for inflation at 2.75%, annual payroll growth of 3.75% and 1.00% real wage growth. The County's unfunded actuarial accrued liability is re-determined each valuation and amortized over a 30 year open period as a level percentage of payroll. The remaining amortization period at June 30, 2011 is 30 years.

MULTNOMAH COUNTY, OREGON NOTES TO BASIC FINANCIAL STATEMENTS June 30, 2011 (dollar amounts expressed in thousands)

D. Employee retirement systems, pension plans and deferred compensation plan

Pension plans

The County participates in the Oregon Public Employees Retirement System, a costsharing multiple-employer defined benefit public employee pension plan that covers substantially all employees and maintains a defined contribution plan for substantially all County employees for the purpose of individual voluntary retirement savings. There are three different tiers of membership based on the individual's original hire date with an Oregon PERS employer.

Oregon Public Employees Retirement System (PERS)

Plan description. The County participates in PERS, a cost-sharing, multiple-employer defined benefit pension plan administered by the PERS Pension board. PERS provides retirement, disability, and death benefits to plan members and their beneficiaries. State statutes authorize the State to establish and amend all plan provisions. PERS issues a publicly available financial report that includes financial statements and required supplementary information. The reports may be obtained by writing:

PERS PO Box 23700 Tigard, OR 97281-3700

Summary of significant accounting policies – basis of accounting and valuation of investments. The financial statements of PERS are prepared using the accrual basis of accounting. Plan member contributions are recognized in the period in which contributions are due. The County's contributions are recognized when due and a formal commitment to provide the contributions has been made. Benefits and refunds are recognized when due and payable in accordance with the terms of the plan. All plan investments are reported at fair market value.

Funding policy. The contribution requirements of the County are established and may be amended by the State. The County is contractually obligated by collective bargaining agreements to pay the required employee contribution of 6.0% of annual covered payroll and represents a blended rate for all three different tiers of membership. The County is also required to contribute at an actuarially determined rate; the current rate is 13.4% of annual covered payroll. In addition to the funding requirements, the County also charges an internal rate of 6.75% of payroll to departments to fund the repayment of the pension obligation bonds issued in 1999.

Annual pension cost. For 2011, the County's annual pension cost of \$34,233 for PERS was equal to the County's required and actual contributions. The required contribution was determined as part of the December 31, 2009 actuarial valuation using the projected

unit credit actuarial cost method. This actuarial valuation is the most recent available at the time of printing this report. The actuarial assumptions included (a) 8.0% investment rate of return (net of administrative expenses), (b) projected salary increases due to inflation of 2.75% per year, (c) projected wage growth, excluding seniority / merit raises, of 3.75% per year and (d) trending healthcare costs from 7.0% in 2010 to 4.5% in 2029. The actuarial value of assets was determined using techniques that smooth the effects of short-term volatility in the market value of investments over a five-year period. The County's unfunded actuarial accrued liability is being amortized using the closed group fixed term method. The remaining amortization period at December 31, 2009, was 20 years.

Three Year Trend Information for PERS:

Fiscal Year Ended	Annual Pension Cost (APC)	Percentage of APC Contributed	Net Pension Obligation
6/30/09	\$ 42,368	100%	\$ -
6/30/10	34,550	100%	-
6/30/11	34,233	100%	-

Deferred Compensation Plan

Plan description. The County offers employees a deferred compensation plan (the Plan) administered by the County. The Plan is a defined contribution plan created in accordance with Internal Revenue Code Section 457. The Plan is available to all represented and non-represented County employees, and permits them to defer a portion of their salary until future years. Contributions are made through salary withholdings from participating employees up to the amounts specified in the Code. No contributions are required from the County. As of June 30, 2011, 3,055 individuals were participating in the 457 plan. Amounts deferred are not available to employees until termination, retirement, death, or unforeseeable emergency. All assets and income of the Plan are held in trust for the exclusive benefit of the participants and their beneficiaries. No Plan assets have been used for purposes other than the payment of benefits.

At June 30, 2011, the amount deferred and investment earnings thereon, adjusted to fair market value, amount to \$207,854. The amounts accumulated under the Plan including investment earnings, are excluded from the financial statements of the County.

REQUIRED SUPPLEMENTARY INFORMATION

MULTNOMAH COUNTY, OREGON REQUIRED SUPPLEMENTARY INFORMATION June 30, 2011 (dollar amounts expressed in thousands)

Other Postemployment Healthcare Benefits Schedule of Funding Progress

		Actuarial Accrued				
		Liability	Unfunded			UAAL as a
	Actuarial	(AAL) –	(Funded)			Percentage
Actuarial	Value of	Unit	AAL	Funded	Covered	of Covered
Valuation	Assets	Credit	(UAAL)	Ratio	Payroll	Payroll
Date	(a)	(b)	(b-a)	(a/b)	(c)	[(b-a)/c)]
01/01/07	\$ -	\$ 122,905	\$ 122,905	0%	\$246,343	50%
01/01/09	\$ -	\$ 122,605	\$ 122,605	0%	\$263,090	47%
$01/01/11^1$	\$ -	\$ 154,498	\$ 154,498	0%	\$270,516	57%

The above table presents the three most recent actuarial valuations for the County's postretirement medical plans and provides information that approximates the funding progress of the plan.

NONMAJOR GOVERNMENTAL FUNDS

Special Revenue Funds

- Strategic Investment Program Fund
- Road Fund
- Emergency Communications Fund
- Bicycle Path Construction Fund
- Recreation Fund
- County School Fund
- Animal Control Fund
- Willamette River Bridges Fund
- Special Excise Tax Fund
- Land Corner Preservation Fund
- Inmate Welfare Fund
- Justice Services Special Operations Fund

Debt Service Funds

- Revenue Bond Fund
- Capital Debt Retirement Fund
- General Obligation Bond Fund

Capital Projects Funds

- Financed Projects Fund
- Capital Acquisition Fund
- Asset Preservation Fund

¹ The January 1, 2011 actuarial valuation included notable changes from the previous valuations. The discount rate used decreased from 4.5% to 4.0%. The 2011 valuation also provided for an excise tax of 40% based on the projected effect of the healthcare reform law. As a result the plan experienced a significant increase in the actuarial accrued liability from the previous valuations.

MULTNOMAH COUNTY, OREGON Combining Balance Sheet Nonmajor Governmental Funds June 30, 2011 (amounts expressed in thousands)

	Spec	l Nonmajor ial Revenue Funds	De	l Nonmajor bt Service Funds	Capi	l Nonmajor tal Projects Funds	Total Nonmajor Governmental Funds				
ASSETS											
Cash and investments	\$	19,562	\$	18,060	\$	15,399	\$	53,021			
Receivables:											
Taxes		1,787		468		-		2,255			
Accounts		14,343		-		-		14,343			
Contracts		6		1,616		-		1,622			
Inventories		523		-		-		523			
Prepaid items		-		-		21		21			
Restricted assets:											
Cash with fiscal agent		-		1,075		-		1,075			
Total assets	\$	36,221	\$	21,219	\$	15,420	\$	72,860			
LIABILITIES											
Accounts payable	\$	13,895	\$	-	\$	1,739	\$	15,634			
Payroll payable		310		-		2		312			
Deferred revenue		6		1,993		1		2,000			
Total liabilities		14,211		1,993		1,742		17,946			
FUND BALANCES											
Nonspendable		523		-		21		544			
Restricted		9,902		7,454		4,920		22,276			
Committed		9,425		11,338		6,772		27,535			
Assigned		2,160		434		1,965		4,559			
Total fund balances	2		19,2			13,678	54,914				
Total liabilities and fund balances	\$	36,221	\$	21,219	\$	15,420	\$ 72,860				

MULTNOMAH COUNTY, OREGON Combining Statement of Revenues, Expenditures, and Changes in Fund Balances Nonmajor Governmental Funds For the Year Ended June 30, 2011 (amounts expressed in thousands)

	Total Nor Special R Fun	evenue	Deb	Nonmajor ot Service Funds	Capit	Nonmajor al Projects Funds	Total Nonma Government Funds		
REVENUES									
Taxes	\$	29,054	\$	8,282	\$	-	\$	37,336	
Intergovernmental		44,764		-		-		44,764	
Licenses and permits		13,268		-		-		13,268	
Charges for services		4,214		36		73		4,323	
Interest		80		85		64		229	
Other		413		8,462		2,288		11,163	
Total revenues		91,793		16,865		2,425		111,083	
EXPENDITURES									
Current:									
General government		136		52		654		842	
Health services		363		-		-		363	
Public safety and justice		7,119		-		-		7,119	
Community services		21,876		-		1,580		23,456	
Roads and bridges		40,790		-		-		40,790	
Capital outlay		13,201		-		1,190		14,391	
Debt service:									
Principal		-		14,797		-		14,797	
Interest		150		5,524		-		5,674	
Total expenditures		83,635		20,373		3,424		107,432	
Excess (deficiency) of revenues						<u> </u>			
over (under) expenditures		8,158		(3,508)		(999)		3,651	
OTHER FINANCING SOURCES (U	USES)								
Proceeds from issuance of debt		1,282		-		-		1,282	
Proceeds from sale of capital assets		24		-		-		24	
Transfers in		9,005		-		5,135		14,140	
Transfers out		(3,249)		-		-		(3,249)	
Total other financing sources (uses)		7,062		-		5,135		12,197	
Net change in fund balances		15,220		(3,508)		4,136		15,848	
Fund balances - beginning		6,790		22,734		9,542		39,066	
Fund balances - ending	\$	22,010	\$	19,226	\$	13,678	\$	54,914	

NONMAJOR SPECIAL REVENUE FUNDS

These funds account for revenue derived from specific taxes or other earmarked revenue sources, including state gas tax, grants, and charges for services which are legally restricted to finance particular functions or activities. When a special revenue fund is not an operating fund, transfers are made from the special revenue fund to the operating funds authorized to make the expenditures. The modified accrual basis of accounting is used to record revenues and expenditures. Funds included are:

- Strategic Investment Program Fund accounts primarily for monies received from corporations receiving property tax abatements and paying fees for specific purposes as a part of the reduced tax agreement to be used for community service.
- **Road Fund** accounts for revenues primarily from State motor vehicle fees and County gasoline taxes. Expenditures consist of construction, repair, maintenance, and operation of County highways and roads.
- Emergency Communications Fund accounts for monies received from the State which are
 designated for an emergency communication network in conjunction with the City of Portland.
- **Bicycle Path Construction Fund** accounts for revenue and expenditures for bicycle paths. Revenue is one percent of State motor vehicle fees.
- Recreation Fund accounts for State revenues and the pass through disbursements to Metro for the operation of parks.
- **County School Fund** accounts for forest reserve yield revenues from the State of Oregon which are apportioned to the County school districts.
- Animal Control Fund accounts for revenues from dog and cat licenses, control fees and transfers to the General Fund which are utilized for animal control activities.
- Willamette River Bridges Fund accounts for capital grants and contributions for County bridges, motor vehicle fees, and gasoline tax proceeds transferred from the Road Fund for bridge inspections and maintenance.
- **Special Excise Tax Fund** accounts for a transient lodging tax and motor vehicle tax collection to be used for convention center expenditures.
- Land Corner Preservation Fund accounts for the collection of fees on all recordings of real property transactions and surveying activity. The fund makes expenditures to maintain public land corners.
- **Inmate Welfare Fund** accounts for the proceeds from the sale of commissary items. Expenditures are made for supplies for inmates in County jails.
- Justice Services Special Operations Fund accounts for revenues and expenditures dedicated to justice services in the community justice department, district attorney's office, and sheriff's office.

(This page intentionally left blank.)

MULTNOMAH COUNTY, OREGON Combining Balance Sheet Nonmajor Special Revenue Funds June 30, 2011 (amounts expressed in thousands)

	Strateg Investme Progra	ent	F	load	mergenc		le Path ruction	Rec	creation		ounty chool	Animal Control		illamette River Bridges	ecial se Tax	Corner ervation	umate elfare	S S	ustice ervices pecial erations	 Total
ASSETS																				
Cash and investments	\$	-	\$	3,651	\$	-	\$ 271	\$	63	\$	1	\$ 814	\$	12,464	\$ 980	\$ 852	\$ 65	\$	401	\$ 19,562
Receivables:																				
Taxes		-		-		-	-		-		-	-		-	1,786	1	-		-	1,787
Accounts		-		4,967		-	-		-		-	6		8,802	-	-	41		527	14,343
Contracts		-		6		-	-		-		-	-		-	-	-	-		-	6
Inventories		-		523		-	 -		-		-	 -		-	 -	 -	 -		-	 523
Total assets	\$		\$	9,147	\$	_	\$ 271	\$	63	\$	1	\$ 820	\$	21,266	\$ 2,766	\$ 853	\$ 106	\$	928	\$ 36,221
LIABILITIES																				
Accounts payable	\$	-	\$	7,211	\$	-	\$ 10	\$	63	\$	-	\$ 9	\$	3,518	\$ 2,456	\$ 14	\$ 65	\$	549	\$ 13,895
Payroll payable		-		140		-	-		-		-	-		86	-	12	12		60	310
Deferred revenue		-		6		-	-		-		-	-		-	-	-	-		-	6
Total liabilities		-		7,357		-	 10		63		-	 9		3,604	 2,456	 26	 77		609	 14,211
FUND BALANCES																				
Nonspendable		-		523		-	-		-		-	-		-	-	-	-		-	523
Restricted		-		-		-	261		-		1	751		8,020	-	827	-		42	9,902
Committed		-		-		-	_		-		-	-		9,000	310	_	29		86	9,425
Assigned		-		1,267		-	-		-		-	60		642	-	-	-		191	2,160
Total fund balances		-		1,790		-	 261		-		1	 811	·	17,662	 310	 827	 29		319	 22,010
Total liabilities and fund balances	\$	-	\$	9,147	\$	-	\$ 271	\$	63	\$	1	\$ 820	\$	21,266	\$ 2,766	\$ 853	\$ 106	\$	928	\$ 36,221

MULTNOMAH COUNTY, OREGON Combining Statement of Revenues, Expenditures, and Changes in Fund Balances Nonmajor Special Revenue Funds For the Year Ended June 30, 2011 (amounts expressed in thousands)

	Strategic Investmen Program	t Roa	ad	Emergency Communications	Bicycle Pa Constructi		Recreation		unty hool		nimal ntrol	Ri	amette ver dges		ecial se Tax		Corner	Inmat Welfa		Ser Spo	stice vices ecial rations		Total
REVENUES	¢			¢	ŝ		· · · ·	<i>.</i>		<i>.</i>		ê		â		<i>•</i>		÷				<i>•</i>	
Taxes	\$ -		,551	\$ -	\$	-	\$ 64	\$	166	\$	-	\$	-	\$	21,273	\$	-	\$	-	\$	-	\$	29,054
Intergovernmental	-	29	,182	181	6	55	-		19		73		15,102		-		-		-		142		44,764
Licenses and permits	-		60	-		-	-		-		1,773		8,224		-				-		3,211		13,268
Charges for services	-		246	-		-	-		1		103		5		-		596	1,2	210		2,053		4,214
Interest	-		62	-		1	-		-		4		-		5		6		-		2		80
Other:																							
Service reimbursements	-		-	-		-	-		-		-		-		-		-		-		119		119
Miscellaneous	-		21	-		-	-		-		188		33		-		-		1		51		294
Total revenues		37	,122	181		56	64		186		2,141		23,364		21,278		602	1,2	11		5,578	—	91,793
EXPENDITURES																							
Current:																							
General government	-		-	-		-	-		-		136		-		-		-		-		-		136
Health services	-		-	-		-	-		-		-		-		-		-		-		363		363
Public safety and justice	-		-	-		-	-		-		-		-		-		-	1,3	59		5,760		7,119
Community services	-		-	181		7	64		187		-		-		21,437		-		-		-		21,876
Roads and bridges	-	35	,542	-		-	-		-		-		4,441		-		807		-		-		40,790
Capital outlay	-	1	,896	-	2	24	-		-		-		11,237		-		-		-		44		13,201
Debt service, interest	-		-	-		-	-		-		-		150		-		-		-		-		150
Total expenditures	-	37	,438	181	3	31	64		187		136		15,828		21,437		807	1,3	59		6,167		83,635
Excess of revenues						_																	
over (under) expenditures			(316)		3	35			(1)		2,005		7,536		(159)		(205)	(1	48)		(589)		8,158
OTHER FINANCING SOURCES (USES)																							
Proceeds from issuance of debt	-	1	,282	-		-	-		-		-		-		-		-		-		-		1,282
Proceeds from sale of capital assets	-		10	-		-	-		-		-		-		-		4		-		10		24
Transfers in	-		_	-		-	-		-		-		9,000		-		5		-		_		9,005
Transfers out	(161)	-	-		-	-		-		(2,238)		(850)		-		-		-		-		(3,249)
Total other financing sources (uses)	(161		,292			-			-		(2,238)		8,150		-		9		-		10		7,062
Net change in fund balances	(161		976			35			(1)		(233)		15,686		(159)		(196)	(1	48)		(579)	—	15,220
Fund balances - beginning	161		814	-	22		-		2		1,044		1,976		469		1,023		.77		898		6,790
Fund balances - ending	\$ -		,790	\$ -	\$ 26		\$ -	\$	1	\$	811	\$	17,662	\$	310	\$	827		29	\$	319	\$	22,010
			,	·		-				-	-		,	-					<u> </u>			<u> </u>	

MULTNOMAH COUNTY, OREGON Schedule of Revenues, Expenditures, and Changes in Fund Balances - Budget and Actual Strategic Investment Program Fund For the Year Ended June 30, 2011 (amounts expressed in thousands)

	Budgeted A	amounts	Actual	Variance with Final Budget Favorable
	Original	Final	Amounts	(Unfavorable)
OTHER FINANCING USES				
Transfers out	(161)	(161)	(161)	-
Fund balances - beginning	161	161	161	-
Fund balances - ending	\$ -	\$ -	\$ -	\$ -

MULTNOMAH COUNTY, OREGON Schedule of Revenues, Expenditures, and Changes in Fund Balances - Budget and Actual Road Fund For the Year Ended June 30, 2011 (amounts expressed in thousands)

		Budgeted	l Amou	nts		Actual	Fin	iance with al Budget worable
	0	riginal		Final	_	Amounts	(Un	favorable)
REVENUES								
Taxes:								
Gasoline	\$	7,200	\$	7,200	\$	7,052	\$	(148)
Forest reserve yield		497		497		499		2
Intergovernmental		33,014		33,014		29,182		(3,832)
Licenses and permits		75		75		60		(15)
Charges for services		785		785		246		(539)
Interest		75		75		62		(13)
Other:								
Service reimbursements		665		665		-		(665)
Miscellaneous		101		101		21		(80)
Total revenues		42,412		42,412		37,122		(5,290)
EXPENDITURES								
Community services		39,429		39,429		37,438		1,991
Excess (deficiency) of revenues					_			
over (under) expenditures		2,983		2,983		(316)		(3,299)
OTHER FINANCING SOURCES (U	SES)							
Proceeds from issuance of debt		1,200		1,200		1,282		82
Proceeds from sale of capital assets		-		-		10		10
Transfers out		(5,668)		(5,668)		-		5,668
Total other financing sources (uses)		(4,468)		(4,468)		1,292		5,760
Net change in fund balances		(1,485)		(1,485)		976		2,461
Fund balances - beginning		1,485		1,485	_	814		(671)
Fund balances - ending	\$	-	\$	-	\$	1,790	\$	1,790

MULTNOMAH COUNTY, OREGON Schedule of Revenues, Expenditures, and Changes in Fund Balances - Budget and Actual Emergency Communications Fund For the Year Ended June 30, 2011 (amounts expressed in thousands)

		Budgetee	l Amounts				Final	nce with Budget orable
	O	riginal	I	inal	Α	ctual	(Unfa	vorable)
REVENUES								
Intergovernmental	\$	250	\$	250	\$	181	\$	(69)
EXPENDITURES								
Sheriff		250		250		181		69
Net change in fund balances		-		-		-		-
Fund balances - beginning		-		-		-		-
Fund balances - ending	\$	-	\$	-	\$	-	\$	-

MULTNOMAH COUNTY, OREGON Schedule of Revenues, Expenditures, and Changes in Fund Balances - Budget and Actual Bicycle Path Construction Fund For the Year Ended June 30, 2011 (amounts expressed in thousands)

	Or	Budgeted	s Final	 ctual 10unts	Variance with Final Budget Favorable (Unfavorable)	
REVENUES						
Intergovernmental	\$	-	\$ -	\$ 65	\$	65
Interest		2	2	1		(1)
Total revenues		2	 2	 66		64
EXPENDITURES						
Community services		90	90	31		59
Excess (deficiency) of revenues				 		
over (under) expenditures		(88)	 (88)	 35		123
OTHER FINANCING SOURCES						
Transfers in		68	68	-		(68)
Total other financing sources		68	 68	 -		(68)
Contingency		(340)	(340)	-		340
Net change in fund balances		(360)	 (360)	 35		395
Fund balances - beginning		360	360	226		(134)
Fund balances - ending	\$	-	\$ -	\$ 261	\$	261

MULTNOMAH COUNTY, OREGON Schedule of Revenues, Expenditures, and Changes in Fund Balances - Budget and Actual Recreation Fund For the Year Ended June 30, 2011 (amounts expressed in thousands)

	Or	Budgetee	l Amounts I	linal	 ctual ounts	Final Fav	nce with Budget orable vorable)
REVENUES		0			 		
Taxes - Gasoline	\$	102	\$	102	\$ 64	\$	(38)
EXPENDITURES							
County management		102		102	64		38
Net change in fund balances		-		-	 -		-
Fund balances - beginning		-		-	-		-
Fund balances - ending	\$	-	\$	-	\$ -	\$	-

MULTNOMAH COUNTY, OREGON Schedule of Revenues, Expenditures, and Changes in Fund Balances - Budget and Actual County School Fund For the Year Ended June 30, 2011 (amounts expressed in thousands)

		Budgeted Amounts Actual Original Final Amounts						Variance with Final Budget Favorable (Unfavorable)	
	Oi	riginal		rinal	An	nounts	(Unfa	vorable)	
REVENUES									
Taxes - Forest reserve yield	\$	170	\$	170	\$	166	\$	(4)	
Intergovernmental		20		20		19		(1)	
Charges for services		-		-		1		1	
Interest		1		1		-		(1)	
Total revenues		191		191		186		(5)	
EXPENDITURES									
Nondepartmental		192		192		187		5	
Net change in fund balances		(1)		(1)		(1)		-	
Fund balances - beginning		1		1		2		1	
Fund balances - ending	\$	-	\$	-	\$	1	\$	1	

MULTNOMAH COUNTY, OREGON Schedule of Revenues, Expenditures, and Changes in Fund Balances - Budget and Actual Animal Control Fund For the Year Ended June 30, 2011 (amounts expressed in thousands)

		Budgeted	Amoun	ts		Actual	Fina	ance with l Budget vorable
	0	riginal		Final	A	Amounts	(Unfa	worable)
REVENUES								
Intergovernmental	\$	65	\$	65	\$	73	\$	8
Licenses and permits		1,720		1,720		1,773		53
Charges for services		140		140		103		(37)
Interest		10		10		4		(6)
Other - Miscellaneous		204		204		188		(16)
Total revenues		2,139		2,139		2,141		2
EXPENDITURES								
Community services		668		668		136		532
Excess of revenues over expenditures		1,471		1,471		2,005		534
OTHER FINANCING USES								
Transfers out		(1,850)		(2,238)		(2,238)		-
Total other financing uses		(1,850)		(2,238)		(2,238)		-
Contingency		(174)		(174)		-		174
Net change in fund balances		(553)		(941)		(233)		708
Fund balances - beginning		553		941		1,044		103
Fund balances - ending	\$	-	\$	-	\$	811	\$	811

MULTNOMAH COUNTY, OREGON Schedule of Revenues, Expenditures, and Changes in Fund Balances - Budget and Actual Willamette River Bridges Fund For the Year Ended June 30, 2011 (amounts expressed in thousands)

		Budgeted	l Amoun		Actual	Fin	iance with al Budget avorable
	(Original		Final	 Amounts	(Un	favorable)
REVENUES							
Intergovernmental	\$	12,932	\$	12,932	\$ 15,102	\$	2,170
Licenses and permits		6,000		6,000	8,224		2,224
Charges for services		-		-	5		5
Interest		424		424	-		(424)
Other:							
Service reimbursements		26		26	-		(26)
Miscellaneous		5		5	33		28
Total revenues		19,387		19,387	 23,364		3,977
EXPENDITURES							
Community services		65,957		65,957	15,828		50,129
Excess (deficiency) of revenues					 		
over (under) expenditures		(46,570)		(46,570)	 7,536		54,106
OTHER FINANCING SOURCES (U	SES)						
Proceeds from issuance of debt		150,000		150,000	-		(150,000)
Transfers in		5,600		30,600	9,000		(21,600)
Transfers out		(1,000)		(1,000)	(850)		150
Total other financing sources (uses)		154,600		179,600	 8,150		(171,450)
Contingency		(8,661)		(8,661)	-		8,661
Net change in fund balances		99,369		124,369	 15,686		(108,683)
Fund balances - beginning		876		876	1,976		1,100
Fund balances - ending	\$	100,245	\$	125,245	\$ 17,662	\$	(107,583)

MULTNOMAH COUNTY, OREGON Schedule of Revenues, Expenditures, and Changes in Fund Balances - Budget and Actual Special Excise Tax Fund For the Year Ended June 30, 2011 (amounts expressed in thousands)

		Budgeted	Amoun	ts		Actual	Final	nce with Budget orable
	0	Driginal		Final	Α	mounts	<u>; </u>	
REVENUES								
Taxes	\$	18,800	\$	21,300	\$	21,273	\$	(27)
Interest		4		4		5		1
Total revenues		18,804		21,304		21,278		(26)
EXPENDITURES								
Nondepartmental		19,014		21,514		21,437		77
Net change in fund balances		(210)	-	(210)		(159)		51
Fund balances - beginning		210		210		469		259
Fund balances - ending	\$	-	\$	-	\$	310	\$	310

MULTNOMAH COUNTY, OREGON Schedule of Revenues, Expenditures, and Changes in Fund Balances - Budget and Actual Land Corner Preservation Fund For the Year Ended June 30, 2011 (amounts expressed in thousands)

		Budgeted	l Amount	s	А	Actual	Fina	ance with l Budget vorable
	0	riginal		Final	Aı	nounts	(Unfa	avorable)
REVENUES								
Charges for services	\$	700	\$	700	\$	596	\$	(104)
Interest		30		30		6		(24)
Other - Service reimbursements		135		135		-		(135)
Total revenues		865		865		602		(263)
EXPENDITURES								
Community services		1,238		1,238		807		431
Deficiency of revenues								
under expenditures		(373)		(373)		(205)		168
OTHER FINANCING SOURCES								
Proceeds from sale of capital assets		-		-		4		4
Transfers in		-		5		5		-
Total other financing sources		-		5		9		4
Contingency		(447)		(452)		-		452
Net change in fund balances		(820)		(820)		(196)		624
Fund balances - beginning		820		820		1,023		203
Fund balances - ending	\$	-	\$	-	\$	827	\$	827

MULTNOMAH COUNTY, OREGON Schedule of Revenues, Expenditures, and Changes in Fund Balances - Budget and Actual Inmate Welfare Fund For the Year Ended June 30, 2011 (amounts expressed in thousands)

		Budgeted	l Amount	s	1	Actual	Fina	nce with l Budget vorable
	Original			Final	Α	mounts	(Unfa	vorable)
REVENUES								
Charges for services	\$	1,272	\$	1,272	\$	1,210	\$	(62)
Interest		10		10		-		(10)
Other - Miscellaneous		2		2		1		(1)
Total revenues		1,284		1,284		1,211		(73)
EXPENDITURES								
Community justice		2		2		1		1
Sheriff		1,382		1,459		1,358		101
Total expenditures		1,384		1,461		1,359		102
Net change in fund balances		(100)		(177)		(148)		29
Fund balances - beginning		100		177		177		-
Fund balances - ending	\$	-	\$	-	\$	29	\$	29

MULTNOMAH COUNTY, OREGON Schedule of Revenues, Expenditures, and Changes in Fund Balances - Budget and Actual Justice Services Special Operations Fund For the Year Ended June 30, 2011 (amounts expressed in thousands)

		Budgeted	l Amount	ts		Actual	Fin	iance with al Budget worable
	0	riginal		Final	A	mounts	(Un	favorable)
REVENUES								
Intergovernmental	\$	67	\$	67	\$	142	\$	75
Licenses and permits		4,253		4,253		3,211		(1,042)
Charges for services		2,842		3,490		2,053		(1,437)
Interest		16		16		2		(14)
Other:								
Service reimbursements		211		211		119		(92)
Miscellaneous		2		37		51		14
Total revenues		7,391		8,074		5,578		(2,496)
EXPENDITURES								
Community justice		2,659		2,659		2,389		270
District attorney		159		159		50		109
Health services		1,893		1,910		363		1,547
Sheriff		3,486		4,246		3,365		881
Total expenditures		8,197		8,974		6,167		2,807
Deficiency of revenues								
under expenditures		(806)		(900)		(589)		311
OTHER FINANCING SOURCES								
Proceeds from sale of capital assets		-		-		10		10
Net change in fund balances		(806)		(900)		(579)		321
Fund balances - beginning		806		900		898		(2)
Fund balances - ending	\$	-	\$	-	\$	319	\$	319

DEBT SERVICE FUNDS

These funds account for the retirement of general obligation bonds, certificates of participation (capitalized leases) and other lease-purchase arrangements. The modified accrual basis of accounting is used. Funds included are:

Major Fund

• PERS Pension Bond Fund – accounts for payment of principal and interest payments on pension obligation bonds that were issued to fund the County's PERS unfunded liability. Revenues consist of charges to departments and interest.

Nonmajor Funds

- Revenue Bond Fund accounts for payment of principal and interest on bonds to be issued to construct various facilities. The revenues are derived from the lease payments on the facilities and interest.
- Capital Debt Retirement Fund accounts for lease-purchase and full faith and credit
 principal and interest payments for buildings and major pieces of equipment acquired by the
 issuance of certificates of participation, lease-purchase arrangements and full faith and credit
 bonds. Revenues consist of certificates of participation proceeds, bond proceeds, service
 reimbursements and cash transfers from other County funds.
- General Obligation Bond Fund accounts for payment of principal and interest on general obligation bonds. Revenue is derived from property taxes and interest.

MULTNOMAH COUNTY, OREGON Combining Balance Sheet Nonmajor Debt Service Funds June 30, 2011 (amounts expressed in thousands)

		evenue Bond		Capital Debt tirement	General Obligation Bond		Total
ASSETS							
Cash and investments	\$	1,112	\$	9,585	\$	7,363	\$ 18,060
Receivables:							
Taxes		-		-		468	468
Contracts		1,616		-		-	1,616
Restricted assets:							
Cash with fiscal agent		-		1,075		-	1,075
Total assets	\$	2,728	\$	10,660	\$	7,831	\$ 21,219
LIABILITIES							
Deferred revenue	\$	1,616	\$	-	\$	377	\$ 1,993
Total liabilities		1,616		-		377	 1,993
FUND BALANCES							
Restricted		-		-		7,454	7,454
Committed		678		10,660		-	11,338
Assigned		434		-		-	434
Total fund balances	-	1,112	-	10,660		7,454	 19,226
Total liabilities and fund balances	\$	2,728	\$	10,660	\$	7,831	\$ 21,219

MULTNOMAH COUNTY, OREGON Combining Statement of Revenues, Expenditures, and Changes in Fund Balances Nonmajor Debt Service Funds For the Year Ended June 30, 2011 (amounts expressed in thousands)

	 evenue Bond	Capital Debt tirement	O	General bligation Bond		Total
REVENUES						
Taxes	\$ -	\$ -	\$	8,279	\$	8,279
Payments in lieu of taxes	-	-		3		3
Charges for services	36	-		-		36
Interest	7	43		35		85
Other - service reimbursements	-	8,462		-		8,462
Total revenues	 43	 8,505		8,317		16,865
EXPENDITURES						
Current:						
General government	5	47		-		52
Debt service:						
Principal	415	7,827		6,555		14,797
Interest	133	3,472		1,919		5,524
Total expenditures	553	 11,346		8,474	-	20,373
Net change in fund balances	(510)	 (2,841)		(157)		(3,508)
Fund balances - beginning	1,622	13,501		7,611		22,734
Fund balances - ending	\$ 1,112	\$ 10,660	\$	7,454	\$	19,226

MULTNOMAH COUNTY, OREGON Schedule of Revenues, Expenditures, and Changes in Fund Balances - Budget and Actual Revenue Bond Fund For the Year Ended June 30, 2011 (amounts expressed in thousands)

	0	Budgeted	s Final	Variance with Final Budget Favorable (Unfavorable)		
REVENUES				 		
Charges for services	\$	35	\$ 35	\$ 36	\$	1
Interest		33	33	7		(26)
Total revenues		68	 68	 43		(25)
EXPENDITURES						
Nondepartmental		556	556	553		3
Net change in fund balances		(488)	 (488)	 (510)		(22)
Fund balances - beginning		1,625	1,625	1,622		(3)
Fund balances - ending	\$	1,137	\$ 1,137	\$ 1,112	\$	(25)

MULTNOMAH COUNTY, OREGON Schedule of Revenues, Expenditures, and Changes in Fund Balances - Budget and Actual Capital Debt Retirement Fund For the Year Ended June 30, 2011 (amounts expressed in thousands)

	0	Amoun	ts	Fina Actual Fa			nce with l Budget vorable	
0	riginal	Final Amounts			mounts	(Unf	'avorable)	
\$	289	\$	289	\$	43	\$	(246)	
	16,063		16,063		8,462		(7,601)	
	16,352		16,352		8,505		(7,847)	
	19,193		19,193		11,346		7,847	
	(2,841)		(2,841)		(2,841)		-	
	14,430		14,430		13,501		(929)	
\$	11,589	\$	11,589	\$	10,660	\$	(929)	
	\$	16,063 16,352 19,193 (2,841) 14,430	16,063 16,352 19,193 (2,841) 14,430	16,063 16,063 16,352 16,352 19,193 19,193 (2,841) (2,841) 14,430 14,430	16,063 16,063 16,352 16,352 19,193 19,193 (2,841) (2,841) 14,430 14,430	16,063 16,063 8,462 16,352 16,352 8,505 19,193 19,193 11,346 (2,841) (2,841) (2,841) 14,430 14,430 13,501	16,063 16,063 8,462 16,352 16,352 8,505 19,193 19,193 11,346 (2,841) (2,841) (2,841) 14,430 14,430 13,501	

MULTNOMAH COUNTY, OREGON Schedule of Revenues, Expenditures, and Changes in Fund Balances - Budget and Actual General Obligation Bond Fund For the Year Ended June 30, 2011 (amounts expressed in thousands)

	0	Budgeted	ed Amounts Actual Final Amounts				Fina Fav	Variance with Final Budget Favorable (Unfavorable)		
REVENUES		0						,		
Taxes - property	\$	8,190	\$	8,190	\$	8,279	\$	89		
Payments in lieu of taxes		-		-		3		3		
Interest		149		149		35		(114)		
Total revenues		8,339		8,339		8,317		(22)		
EXPENDITURES										
Nondepartmental		9,253		9,253		8,474		779		
Net change in fund balances		(914)		(914)		(157)		757		
Fund balances - beginning		7,456		7,456		7,611		155		
Fund balances - ending	\$	6,542	\$	6,542	\$	7,454	\$	912		

MULTNOMAH COUNTY, OREGON Schedule of Revenues, Expenditures, and Changes in Fund Balances - Budget and Actual PERS Pension Bond Fund For the Year Ended June 30, 2011 (amounts expressed in thousands)

		Budgetee	l Amoun	ts		iance with al Budget avorable		
	(Original	Final			mounts	(Un	favorable)
REVENUES								
Interest	\$	840	\$	840	\$	258	\$	(582)
Other - service reimbursements		18,000		18,000		28,178		10,178
Total revenues		18,840		18,840		28,436		9,596
EXPENDITURES								
Nondepartmental		15,227		15,227		15,202		25
Net change in fund balances		3,613		3,613		13,234		9,621
Fund balances - beginning		42,000		42,000		41,503		(497)
Fund balances - ending	\$	45,613	\$	45,613	\$	54,737	\$	9,124

CAPITAL PROJECTS FUNDS

These funds account for expenditures on major construction projects, proceeds from certificates of participation issued to finance capital acquisitions, proceeds from the sale of County property, revenue bond proceeds and library and public safety general obligation bond proceeds. The modified accrual basis of accounting is used to record revenues and expenditures. Funds included are:

Major Fund

Capital Improvement Fund - accounts for the proceeds from the sale of County property and
expenditures made to improve County property.

Nonmajor Funds

- Financed Projects Fund accounts for purchases and construction of capital acquisition by entering into lease/purchase agreements.
- **Capital Acquisition Fund** accounts for purchase of personal computers and capital purchases with economic payoffs of less than five years.
- Asset Preservation Fund accounts for the expenditures for building scheduled maintenance
 projects such as boiler replacement, carpet replacement, roof replacement, etc. Resources are
 derived from an asset preservation fee that is part of the facilities charges assessed to building
 tenants.

MULTNOMAH COUNTY, OREGON Combining Balance Sheet Nonmajor Capital Projects Funds June 30, 2011 (amounts expressed in thousands)

	Finan	ced Projects		Capital quisition	Asset servation	Total
ASSETS						
Cash and investments	\$	4,257	\$	6,003	\$ 5,139	\$ 15,399
Prepaid items		21		-	-	21
Total assets	\$	4,278	\$	6,003	\$ 5,139	\$ 15,420
LIABILITIES						
Accounts payable	\$	521	\$	1,016	\$ 202	\$ 1,739
Payroll payable		2		-	-	2
Deferred revenue		-		1	-	1
Total liabilities		523		1,017	 202	 1,742
FUND BALANCES						
Nonspendable		21		-	-	21
Restricted		-		4,920	-	4,920
Committed		3,385		-	3,387	6,772
Assigned		349		66	1,550	1,965
Total fund balances	-	3,755	-	4,986	4,937	 13,678
Total liabilities and fund balances	\$	4,278	\$	6,003	\$ 5,139	\$ 15,420

MULTNOMAH COUNTY, OREGON Combining Statement of Revenues, Expenditures, and Changes in Fund Balances Nonmajor Capital Projects Funds For the Year Ended June 30, 2011 (amounts expressed in thousands)

	Financed	Projects	'apital juisition	Asset servation	Total
REVENUES			 	 	
Charges for services	\$	-	\$ 26	\$ 47	\$ 73
Interest		11	32	21	64
Other:					
Service reimbursements		-	-	2,286	2,286
Miscellaneous		-	-	2	2
Total revenues		11	 58	 2,356	 2,425
EXPENDITURES					
Current:					
General government		-	654	-	654
Community services		576	-	1,004	1,580
Capital outlay		539	426	225	1,190
Total expenditures		1,115	 1,080	 1,229	 3,424
Excess (deficiency) of revenues			 	 	
over (under) expenditures		(1,104)	 (1,022)	 1,127	 (999)
OTHER FINANCING SOURCES					
Transfers in		4,500	-	635	5,135
Net change in fund balances		3,396	 (1,022)	 1,762	 4,136
Fund balances - beginning		359	6,008	3,175	9,542
Fund balances - ending	\$	3,755	\$ 4,986	\$ 4,937	\$ 13,678

MULTNOMAH COUNTY, OREGON Schedule of Revenues, Expenditures, and Changes in Fund Balances - Budget and Actual Financed Projects Fund For the Year Ended June 30, 2011 (amounts expressed in thousands)

	 Budgeted Driginal	s Final	Actual	Variance with Final Budget Favorable (Unfavorable)		
REVENUES	 	 		(011		
Interest	\$ 6	\$ 6	\$ 11	\$	5	
EXPENDITURES						
County management	5,100	5,100	1,115		3,985	
Deficiency of revenues						
under expenditures	 (5,094)	 (5,094)	 (1,104)		3,990	
OTHER FINANCING SOURCES						
Transfers in	4,500	4,500	4,500		-	
Total other financing sources	4,500	 4,500	 4,500		-	
Contingency	(6)	(6)	-		6	
Net change in fund balances	 (600)	 (600)	 3,396		3,996	
Fund balances - beginning	 600	 600	 359		(241	
Fund balances - ending	\$ -	\$ -	\$ 3,755	\$	3,755	

MULTNOMAH COUNTY, OREGON Schedule of Revenues, Expenditures, and Changes in Fund Balances - Budget and Actual Capital Acquisition Fund For the Year Ended June 30, 2011 (amounts expressed in thousands)

		Budgeted	l Amount	ts		Actual	Variance with Final Budget Favorable		
	0	riginal		Final	Α	mounts	(Unf	25	
REVENUES									
Charges for services	\$	-	\$	-	\$	26	\$	26	
Interest		7		7		32		25	
Total revenues		7		7		58		51	
EXPENDITURES									
Nondepartmental		6,000		6,000		1,080		4,920	
Deficiency of revenues		<u> </u>							
under expenditures		(5,993)		(5,993)		(1,022)		4,971	
Contingency		(7)		(7)		-		7	
Net change in fund balances		(6,000)		(6,000)		(1,022)		4,978	
Fund balances - beginning		6,000		6,000		6,008		8	
Fund balances - ending	\$	-	\$	-	\$	4,986	\$	4,986	

MULTNOMAH COUNTY, OREGON Schedule of Revenues, Expenditures, and Changes in Fund Balances - Budget and Actual Asset Preservation Fund For the Year Ended June 30, 2011 (amounts expressed in thousands)

		Budgeted	l Amoun	ts		Actual	Fina	ance with d Budget vorable	
	0	riginal		Final	А	mounts	(Unfavorable)		
REVENUES									
Charges for services	\$	-	\$	-	\$	47	\$	47	
Interest		25		25		21		(4)	
Other:									
Service reimbursements		-		2,257		2,286		29	
Miscellaneous		-		-		2		2	
Total revenues		25		2,282		2,356		74	
EXPENDITURES									
County management		4,928		5,331		1,229		4,102	
Excess (deficiency) of revenues									
over (under) expenditures		(4,903)		(3,049)		1,127		4,176	
OTHER FINANCING SOURCES									
Transfers in		2,489		635		635		-	
Net change in fund balances		(2,414)		(2,414)		1,762		4,176	
Fund balances - beginning		2,914		2,914		3,175		261	
Fund balances - ending	\$	500	\$	500	\$	4,937	\$	4,437	

MULTNOMAH COUNTY, OREGON Schedule of Revenues, Expenditures, and Changes in Fund Balances - Budget and Actual Capital Improvement Fund For the Year Ended June 30, 2011 (amounts expressed in thousands)

		Budgeted	Amour	nts		Actual	Fin	iance with al Budget avorable
	(Original		Final	A	Amounts	(Un	favorable)
REVENUES								
Intergovernmental	\$	1,700	\$	1,850	\$	1,211	\$	(639)
Charges for services		2,281		2,281		379		(1,902)
Interest		260		260		152		(108)
Other:								
Non-governmental grants		-		-		343		343
Service reimbursements		-		3,574		3,413		(161)
Miscellaneous		-		-		31		31
Total revenues		4,241		7,965		5,529		(2,436)
EXPENDITURES								
County management		47,333		48,580		13,190		35,390
Deficiency of revenues								
under expenditures		(43,092)		(40,615)		(7,661)		32,954
OTHER FINANCING SOURCES								
Proceeds from issuance of debt		15,000		15,000		15,000		-
Transfers in		3,516		1,039		1,039		-
Total other financing sources		18,516		16,039	-	16,039		-
Net change in fund balances		(24,576)		(24,576)		8,378		32,954
Fund balances - beginning		24,576		24,576		22,208		(2,368)
Fund balances - ending	\$	-	\$	-	\$	30,586	\$	30,586

ENTERPRISE FUNDS

The County's Enterprise Funds are listed below.

- Dunthorpe-Riverdale Service District No. 1 Fund accounts for the operation of the sanitary sewer system in southwest unincorporated Multnomah County. (A blended component unit of Multnomah County.)
- Mid County Service District No. 14 Fund accounts for the operation of street lights throughout unincorporated Multnomah County. (A blended component unit of Multnomah County.)
- Behavioral Health Managed Care Fund accounts for all financial activity associated with
 the State required behavioral health capitated services.

MULTNOMAH COUNTY, OREGON Schedule of Revenues, Expenditures, and Changes in Fund Balances - Budget and Actual Dunthorpe-Riverdale Service District No. 1 Fund For the Year Ended June 30, 2011 (amounts expressed in thousands)

		Budgeted				ctual	Final Fav	nce with Budget orable
D FX/FNILIFC	Or	iginal		inal	An	nounts	(Unia	vorable)
REVENUES								
Assessments - sewer:	¢	702	¢	702	¢	701	¢	(11)
Current	\$	792	\$	792	\$	781	\$	(11)
Prior		10		10		18		8
Charges for services		3		3		16		13
Intergovernmental		-		-		6		6
Interest		8		8		4		(4)
Total revenues		813	·	813		825		12
EXPENDITURES								
Community services		758		758		540		218
Excess of revenues over expenditures		55		55		285		230
Contingency		(50)		(50)		-		50
Net change in fund balances		5		5		285		280
Fund balances - beginning		345		345		449		104
Fund balances - ending	\$	350	\$	350		734	\$	384
Reconciliation to GAAP basis:								
Invested in capital assets						2,106		
Deferred revenue on assessments						33		
Allowance for uncollectible accounts, asse	essments					(2)		
Net assets as reported on the Statement of F						(2)		
Expenses and Changes in Fund Net Assets					\$	2,871		

MULTNOMAH COUNTY, OREGON Schedule of Revenues, Expenditures, and Changes in Fund Balances - Budget and Actual Mid County Service District No. 14 Fund For the Year Ended June 30, 2011 (amounts expressed in thousands)

		Budgeted Amounts Original Final \$ 358 \$ 358		А	ctual	Final	nce with Budget orable	
	0	riginal	F	inal	An	nounts		vorable)
REVENUES								
Assessments - street lighting:								
Current	\$	358	\$	358	\$	354	\$	(4)
Prior		6		6		8		2
Interest		3		3		2		(1)
Total revenues		367		367		364		(3)
EXPENDITURES								
Community services		425		425		362		63
Excess (deficiency) of revenues								
over (under) expenditures		(58)		(58)		2		60
Contingency		(25)		(25)		-		25
Net change in fund balances		(83)		(83)		2		85
Fund balances - beginning		221		221		236		15
Fund balances - ending	\$	138	\$	138		238	\$	100
Reconciliation to GAAP basis:								
Invested in capital assets						1,506		
Deferred revenue on assessments						15		
Allowance for uncollectible accounts, a	ssessments					(1)		
Net assets as reported on the Statement of		,			-			
Expenses and Changes in Fund Net Ass	sets, page 44	ļ.			\$	1,758		

MULTNOMAH COUNTY, OREGON Schedule of Revenues, Expenditures, and Changes in Fund Balances - Budget and Actual Behavioral Health Managed Care Fund For the Year Ended June 30, 2011 (amounts expressed in thousands)

		Budgeted	l Amour	ıts		Actual	Fina	ance with l Budget vorable	
	Original			Final	A	mounts	(Unfavorable)		
REVENUES									
Intergovernmental:									
Federal, state and local	\$	42,742	\$	45,931	\$	46,110	\$	179	
Interest		148		148		109		(39)	
Other - miscellaneous		-		-		871		871	
Total revenues		42,890		46,079		47,090		1,011	
EXPENDITURES									
Human services		42,742		45,931		43,640		2,291	
Excess of revenues over									
expenditures		148		148		3,450		3,302	
Contingency		(5,000)		(5,000)		-		5,000	
Net change in fund balances		(4,852)		(4,852)		3,450		8,302	
Fund balances - beginning		14,825		14,825		12,975		(1,850)	
Fund balances - ending	\$	9,973	\$	9,973	\$	16,425	\$	6,452	

INTERNAL SERVICE FUNDS

These funds account for activities and services performed primarily for other organizational units within the County. Charges to the County agencies are calculated to recover costs and maintain capital. The County accounts for certain expenditures of the Internal Service Funds for budgetary purposes on the modified accrual basis of accounting. For financial reporting purposes the accrual basis of accounting is used. Such differences relate primarily to the methods of accounting for depreciation and capital outlay. Funds included are:

- Risk Management Fund accounts for the County's risk management activities including insurance coverage.
- Fleet Management Fund accounts for the County's motor vehicle fleet operations and electronics.
- Information Technology Fund accounts for the County's data processing and telephone service operations.
- Mail / Distribution Fund accounts for the County's mail / distribution, central stores and records management operations.
- Facilities Management Fund accounts for the management of all County owned and leased property.

MULTNOMAH COUNTY, OREGON Combining Statement of Net Assets Internal Service Funds June 30, 2011 (amounts expressed in thousands)

												Total
		Risk		Fleet	Inf	ormation	1	Mail /	E	acilities	-	nternal Service
	Ma	nagement				Management			Funds			
ASSETS												
Current assets:												
Cash and investments	\$	38,024	\$	3,752	\$	15,921	\$	1,599	\$	6,144	\$	65,440
Accounts receivable		1		294		73		253		253		874
Inventories		-		516		114		644		172		1,446
Prepaid items		528		-		689		-		35		1,252
Total current assets	_	38,553		4,562		16,797	_	2,496		6,604	_	69,012
Noncurrent assets:	_						_				_	
Contracts receivable		-		-		-		-		364		364
Construction in progress		-		-		796		-		-		796
Capital assets (net of												
accumulated depreciation)		1		2,738		3,448		6		20		6,213
Total assets	\$	38,554	\$	7,300	\$	21,041	\$	2,502	\$	6,988	\$	76,385
LIABILITIES												
Current liabilities:												
Accounts payable	\$	1,548	\$	335	\$	1,897	\$	383	\$	1,853	\$	6,016
Claims and judgments payable		11,698		-		-		-		-		11,698
Payroll payable		81		48		378		34		206		747
Unearned revenue		40		-		3		-		-		43
Compensated absences		74		47		377		28		145		671
Total current liabilities		13,441		430		2,655	-	445		2,204		19,175
Noncurrent liabilities:												
Compensated absences		288		126		1,020		77		438		1,949
Incremental leases payable		-		-		-		-		1,622		1,622
Total noncurrrent liabilities		288		126		1,020		77		2,060		3,571
Total liabilities		13,729		556		3,675		522		4,264	_	22,746
NET ASSETS												
Invested in capital assets		1		2,738		4,244		6		20		7,009
Unrestricted		24,824		4,006		13,122		1,974		2,704		46,630
Total net assets	\$	24.825	\$	6,744	\$	17,366	\$	1.980	\$	2,724	\$	53,639

MULTNOMAH COUNTY, OREGON Combining Statement of Revenues, Expenses and Changes in Fund Net Assets Internal Service Funds For the Year Ended June 30, 2011 (amounts expressed in thousands)

		Governm	ent Activities -	Internal Servic	e Funds	
	Risk Management	Fleet	Information Technology	Mail / Distribution	Facilities Management	Total Internal Service Funds
OPERATING REVENUES						
Charges for services	\$ 80,603	\$ 6,511	\$ 33,076	\$ 5,954	\$ 31,615	\$ 157,759
Insurance premiums	8,440	-	-	-	-	8,440
Experience ratings and other	699	39	2	4	45	789
Total operating revenues	89,742	6,550	33,078	5,958	31,660	166,988
OPERATING EXPENSES						
Cost of sales and services	79,907	5,921	31,520	5,454	30,668	153,470
Administration	882	441	1,279	506	896	4,004
Depreciation	5	1,206	1,115	12	6	2,344
Total operating expenses	80,794	7,568	33,914	5,972	31,570	159,818
Operating income (loss)	8,948	(1,018)	(836)	(14)	90	7,170
NONOPERATING REVENUES (EXPENSES)						
Interest revenue	187	19	96	8	33	343
Gain on disposal of capital assets	-	130	21	-	-	151
Loss on disposal of capital assets	(27)	(2)	-	-	-	(29)
Capital contributions out	-	-	(548)	-	-	(548)
Total nonoperating revenues						
(expenses)	160	147	(431)	8	33	(83)
Income (loss) before contributions						
and transfers	9,108	(871)	(1,267)	(6)	123	7,087
Capital contributions in	-	94		-		94
Transfers in	-	-	-	-	120	120
Transfers out	(9,000)	(6)	-	-	(1,523)	(10,529)
Change in net assets	108	(783)	(1,267)	(6)	(1,280)	(3,228)
Total net assets - beginning	24,717	7,527	18,633	1,986	4,004	56,867
Total net assets - ending	\$ 24,825	\$ 6,744	\$ 17,366	\$ 1,980	\$ 2,724	\$ 53,639

MULTNOMAH COUNTY, OREGON Combining Statement of Cash Flows Internal Service Funds For the Year Ended June 30, 2011 (amounts expressed in thousands)

	Governmental Activities - Internal Service Funds											
		Risk		Fleet	Inf	ormation	I	Mail /	F	acilities	Ir	Total nternal ervice
	Ma	nagement	Mai	nagement	Те	chnology	Dist	ribution	Ma	nagement	I	Funds
CASH FLOW FROM OPERATING					-	00						
ACTIVITIES							~					=
Receipts from customers	\$	89,792	\$	6,521	\$	33,101	\$	5,955	\$	31,959		167,328
Payments to suppliers Payments to employees		(76,199)		(2,790) (2,541)		(9,321)		(3,065)		(20,941)		112,316)
Internal activity - payments to other funds		(6,373) (798)		(2,541) (1,007)		(20,919)		(1,856)		(8,222) (3,183)		(39,911)
Net cash provided by (used in) operating activities		6,422		183	_	(2,301)		(918) 116		(3,185)		(8,207)
		0,422		185		300		110		(387)		6,894
CASH FLOWS FROM NONCAPITAL FINANCING ACTIVITIES Transfers in				-						120		120
Transfers out		(9,000)		(6)		-		-		(1,523)		120 (10,529)
Net cash used in noncapital and		(9,000)		(0)						(1,525)		(10,529)
related financing activities		(9,000)		(6)		-		-		(1,403)		(10,409)
CASH FLOWS FROM CAPITAL AND RELATED FINANCING ACTIVITIES												
Purchases of capital assets		-		(532)		(3,005)		-		-		(3,537)
Internal loan repayment		103		120				-		-		103
Proceeds on sales of capital assets Net cash provided by (used in) capital and		-		130		21		-		-		151
related financing activities		103		(402)		(2,984)		-		-		(3,283)
CASH FLOWS FROM INVESTING ACTIVITIES		105		(102)		(2,501)						(3,203)
Interest received		187		19		96		8		33		343
Net cash provided by investing activities		187		19		96		8		33		343
Net increase (decrease) in cash and												
cash equivalents		(2,288)		(206)		(2,328)		124		(1,757)		(6,455)
Balances at beginning of the year	- c	40,312	¢	3,958	¢	18,249	¢	1,475	¢	7,901	¢	71,895
Balances at the end of the year	\$	38,024	\$	3,752	\$	15,921	\$	1,599	\$	6,144	\$	65,440
Reconciliation of operating income (loss) to												
net cash provided by operating activities:	¢	0.040	¢	(1.010)	¢	(020)	¢	(1.0)	¢	00	¢	7.1.00
Operating income (loss) Adjustments to reconcile operating income	\$	8,948	\$	(1,019)	\$	(836)	\$	(14)	\$	90	\$	7,169
(loss) to net cash provided by operating activities:												
Depreciation		5		1,206		1,115		12		6		2,344
Changes in assets and liabilities:												
Receivables		51		(30)		22		(3)		163		203
Inventories		- (15)		(25)		94		(15)		(11)		43
Prepaid items Contracts receivable		(15)		-		(38)		-		(1) 136		(54) 136
Accounts payable		(2,037)		51		116		135		(675)		(2,410)
Claims and judgments payable		(491)		-						(075)		(491)
Payroll payable		(4)		(3)		26		2		37		58
Unearned revenue		(2)		-		-		-		-		(2)
Compensated absences		(33)		2		61		(1)		(57)		(28)
Incremental leases payable		-		-		-		-		(75)		(75)
Total adjustments	_	(2,526)		1,201	_	1,396		130		(477)		(276)
Net cash provided by (used in) operating activities	\$	6,422	\$	182	\$	560	\$	116	\$	(387)	\$	6,893
Noncash financing activities:												
Contributions of capital assets from			~				~					
government funds	\$	-	\$	94	\$	-	\$	-	\$	-	\$	94
Contributions of capital assets to governmental												
funds						(548)						(548)

120

MULTNOMAH COUNTY, OREGON Schedule of Revenues, Expenditures, and Changes in Fund Balances - Budget and Actual Risk Management Fund For the Year Ended June 30, 2011 (amounts expressed in thousands)

		Budgetee	l Amor	ints		Actual	Fin	iance with al Budget avorable
		Original		Final	Amounts		(Unfavorable	
REVENUES								
Charges for services	\$	6,935	\$	6,935	\$	9,252	\$	2,317
Interest		468		468		187		(281)
Other:								
Service reimbursements		83,483		83,916		79,854		(4,062)
Experience ratings and other		454		454		739		285
Total revenues		91,340		91,773		90,032		(1,741)
EXPENDITURES								
County management		87,299		62,732		77,440		(14,708)
Nondepartmental		3,681		3,681		3,349		332
Total expenditures		90,980		66,413		80,789		(14,376)
Excess (deficiency) of revenues								
over (under) expenditures		360		25,360		9,243		(16,117)
OTHER FINANCING SOURCES (USES)							-	
Cash transfers out		-		(25,000)		(9,000)		16,000
Total other financing uses		-		(25,000)		(9,000)		16,000
Contingency		(2,000)		(2,000)		-		2,000
Net change in fund balances		(1,640)		(1,640)		243		1,883
Fund balances - beginning		23,508		23,508		24,581		1,073
Fund balances - ending	\$	21,868	\$	21,868		24,824	\$	2,956
Reconciliation to GAAP basis:								
Invested in capital assets						1		
Net Assets as reported on the Statement of Rev	enues,							
Expenses and Changes in Fund Net Assets, pa	ige 119				\$	24,825		

MULTNOMAH COUNTY, OREGON Schedule of Revenues, Expenditures, and Changes in Fund Balances - Budget and Actual Fleet Management Fund For the Year Ended June 30, 2011 (amounts expressed in thousands)

		Budgeted	l Amour	nts	ł	Actual	Fina	ance with l Budget vorable
	(Driginal		Final	A	mounts	(Unf	avorable)
REVENUES								
Charges for services	\$	1,021	\$	1,021	\$	873	\$	(148)
Interest		50		50		19		(31)
Other:								
Miscellaneous		55		55		39		(16)
Service reimbursements		5,669		5,672		5,638		(34)
Total revenues		6,795		6,798		6,569		(229)
EXPENDITURES								
County management		10,565		10,562		6,893		3,669
Deficiency of revenues								
under expenditures		(3,770)		(3,764)		(324)		3,440
OTHER FINANCING SOURCES (USES)			-	<u> </u>				
Proceeds from sale of assets		130		130		130		-
Transfers out		-		(6)		(6)		-
Total other financing sources (uses)		130		124		124		-
Contingency		(752)		(752)		-		752
Net change in fund balances		(4,392)		(4,392)		(200)		4,192
Fund balances - beginning		4,392		4,392		4,206		(186)
Fund balances - ending	\$	-	\$	-		4,006	\$	4,006
Reconciliation to GAAP basis:								
Invested in capital assets						2,738		
Net Assets as reported on the Statement of Rev	venues,							
Expenses and Changes in Fund Net Assets, p					\$	6,744		

MULTNOMAH COUNTY, OREGON Schedule of Revenues, Expenditures, and Changes in Fund Balances - Budget and Actual Information Technology Fund For the Year Ended June 30, 2011 (amounts expressed in thousands)

	в	udgeted A	mounts		А	ctual	Fina	ance with l Budget vorable
	Origin	0		nal		nounts		avorable)
REVENUES	0							· · · · ·
Charges for services	\$	533	\$	533	\$	515	\$	(18)
Interest		125		125		96		(29)
Other:								
Miscellaneous		-		-		2		2
Service reimbursements	32	2,734		32,743		32,560		(183)
Total revenues	33	3,392		33,401		33,173		(228)
EXPENDITURES								
Nondepartmental	45	5,901		45,910		35,803		10,107
Deficiency of revenues					-			
under expenditures	(12	2,509)		(12,509)		(2,630)		9,879
OTHER FINANCING SOURCES								
Proceeds from sale of capital assets		-		-		21		21
Total other financing sources	-	-		-		21		21
Contingency	(1	,811)		(1,811)		-		1,811
Net changes in fund balances	(14	,320)		(14,320)		(2,609)		11,711
Fund balances - beginning	14	,320		14,320		15,731		1,411
Fund balances - ending	\$	-	\$	-		13,122	\$	13,122
Reconciliation to GAAP basis:								
Invested in capital assets						4,244		
Net Assets as reported on the Statement of	Revenues,							
Expenses and Changes in Fund Net Asset	s, page 119				\$	17,366		

MULTNOMAH COUNTY, OREGON Schedule of Revenues, Expenditures, and Changes in Fund Balances - Budget and Actual Mail/Distribution Fund For the Year Ended June 30, 2011 (amounts expressed in thousands)

		Budgeted	Amou		-	Actual	Fina Fa	ance with l Budget vorable
	0	riginal		Final	A	mounts	(Unf	avorable)
REVENUES								
Charges for services	\$	3,386	\$	3,386	\$	2,741	\$	(645)
Interest		15		15		8		(7)
Other:								
Miscellaneous		35		35		4		(31)
Service reimbursements		3,273		3,272		3,213		(59)
Total revenues		6,709		6,708		5,966		(742)
EXPENDITURES								
County management		7,354		7,353		5,960		1,393
Excess (deficiency) of revenues								
over (under) expenditures		(645)		(645)		6		651
Contingency		(772)		(772)		-		772
Net changes in fund balances		(1,417)		(1,417)		6		1,423
Fund balances - beginning		1,417		1,417		1,968		551
Fund balances - ending	\$	-	\$	-		1,974	\$	1,974
Reconciliation to GAAP basis:								
Invested in capital assets						6		
Net Assets as reported on the Statement of	Revenues.							
Expenses and Changes in Fund Net Assets					\$	1,980		

MULTNOMAH COUNTY, OREGON Schedule of Revenues, Expenditures, and Changes in Fund Balances - Budget and Actual Facilities Management Fund For the Year Ended June 30, 2011 (amounts expressed in thousands)

		Budgeted	l Amour	nts		Actual	Fina	ance with al Budget vorable
	0	Driginal		Final	Amounts		(unfavorable)	
REVENUES								
Charges for services	\$	2,966	\$	2,966	\$	2,952	\$	(14)
Interest		60		60		33		(27)
Other:								
Miscellaneous		1,229		1,229		53		(1,176)
Service reimbursements		38,280		32,470		28,791		(3,679)
Total revenues		42,535		36,725		31,829		(4,896)
EXPENDITURES								
County management		37,766		36,288		31,564		4,724
Excess of revenues over expenditures		4,769		437		265		(172)
OTHER FINANCING SOURCES (USES)								
Transfers in		120		120		120		-
Transfers out		(5,855)		(1,523)		(1,523)		-
Total other financing sources (uses)		(5,735)		(1,403)		(1,403)		-
Contingency		(534)		(534)		-		534
Net change in fund balances		(1,500)		(1,500)		(1,138)		362
Fund balances - beginning		1,500		1,500		3,478		1,978
Fund balances - ending	\$	-	\$	-		2,340	\$	2,340
Reconciliation to GAAP basis:								
Long-term contracts receivable						364		
Invested in capital assets						20		
Net Assets as reported on the Statement of Rev	venues,							
Expenses and Changes in Fund Net Assets, p					\$	2,724		

AGENCY FUNDS

These funds account for resources received and held by the County in a purely custodial capacity. Disbursements from these funds are made in accordance with the trust agreement or applicable legislative enactment for each particular fund. The modified accrual basis of accounting is used to record transactions in the agency funds. The funds included are:

- Sundry Taxing Bodies Fund accounts for the collection of property taxes for all governmental entities located in Multnomah County and the disbursement of the collections to such entities.
- **Department and Offices Agency Fund** accounts for the collection and disbursement of various monies held by Multnomah County in a fiduciary capacity.
- **Public Guardian Fund** accounts for receipts and disbursements for individuals who are not capable of handling their own financial affairs.
- Visitors' Facilities Trust Fund accounts for collection and disbursement of Motor Vehicle Rental Tax and Transient Lodging Tax used for visitor facilities.

MULTNOMAH COUNTY, OREGON Combining Balance Sheet Agency Funds June 30, 2011 (amounts expressed in thousands)

	dry Taxing Bodies	an	oartment 1 Offices Agency	-	ublic ardian	/isitors lities Trust	Total
ASSETS							
Cash and Investments	\$ 6,227	\$	9,736	\$	730	\$ 3,034	\$ 19,727
Taxes receivable	48,026		127		-	2,137	50,290
Restricted cash	-		26		-	-	26
Total assets	\$ 54,253	\$	9,889	\$	730	\$ 5,171	\$ 70,043
LIABILITIES							
Accounts payable	\$ 6,221	\$	2,220	\$	62	\$ 2,937	\$ 11,440
Due to other governmental units	47,697		-		-	-	47,697
Amounts held in trust	335		7,669		668	2,234	10,906
Total liabilities	\$ 54,253	\$	9,889	\$	730	\$ 5,171	\$ 70,043

MULTNOMAH COUNTY, OREGON Statement of Changes in Assets and Liabilities Agency Funds For the Year Ended June 30, 2011 (amounts expressed in thousands)

		Balance					Balance		
	Jur	ie 30, 2010		Additions		Deletions	Jun	e 30, 2011	
SUNDRY TAXING BODIES									
Assets:	<u>_</u>					005.475	<i>•</i>		
Cash and investments Taxes receivable	\$	5,927	\$	905,767	\$	905,467	\$	6,227	
	-	49,768	-	1,723,583	-	1,725,325	.	48,026	
Total assets	\$	55,695	\$	2,629,350	\$	2,630,792	\$	54,253	
Liabilities:	<i>.</i>		<u>_</u>				<i>•</i>		
Accounts payable	\$	5,921	\$	912,438	\$	912,138	\$	6,221 47,697	
Due to other governmental units Amounts held in trust		49,625 149		935,481		937,409		47,697	
Total liabilities	\$	55,695	\$	907,651	\$	907,465	¢	54.253	
	\$	55,695	\$	2,755,570	\$	2,757,012	\$	54,255	
DEPARTMENT AND OFFICES AGENCY									
Assets:									
Cash and investments	\$	6,290	\$	1,261,353	\$	1,257,907	\$	9,736	
Taxes receivable		311		1,325,487		1,325,671		127	
Restricted cash	_	7	-	827	_	808	-	26	
Total assets	\$	6,608	\$	2,587,667	\$	2,584,386	\$	9,889	
Liabilities:									
Accounts payable	\$	2,475	\$	41,395	\$	41,650	\$	2,220	
Amounts held in trust		4,133		1,282,730		1,279,194		7,669	
Total liabilities	\$	6,608	\$	1,324,125	\$	1,320,844	\$	9,889	
PUBLIC GUARDIAN									
Assets:									
Cash and investments	\$	629	\$	3,178	\$	3,077	\$	730	
Accounts receivable		-		1,573		1,573		-	
Total assets	\$	629	\$	4,751	\$	4,650	\$	730	
Liabilities:									
Accounts payable	\$	30	\$	2,734	\$	2,702	\$	62	
Amounts held in trust		599		1,485		1,416		668	
Total liabilities	\$	629	\$	4,219	\$	4,118	\$	730	
VISITORS FACILITIES TRUST	-		-						
Assets:									
Cash and investments	\$	2,957	\$	14,342	\$	14,265	\$	3,034	
Taxes receivable		1,624		12,878		12,365		2,137	
Total assets	\$	4,581	\$	27,220	\$	26,630	\$	5,171	
Liabilities:							-		
Accounts payable	\$	2,611	\$	11,613	\$	11,287	\$	2,937	
Amounts held in trust		1,970		11,365		11,101		2,234	
Total liabilities	\$	4,581	\$	22,978	\$	22,388	\$	5,171	
TOTAL - ALL AGENCY FUNDS			_		_				
Assets:									
Cash and investments	\$	15.803	\$	2,184,640	\$	2,180,716	\$	19,727	
Taxes receivable	Ψ	51.703	Ψ	3,061,948	Ψ	3.063.361	Ψ	50,290	
Accounts receivable		-		1,573		1,573			
Restricted cash		7		827		808		26	
Total assets	\$	67.513	\$	5.248.988	\$	5,246,458	\$	70.043	
Liabilities:	φ	01,010	Ψ	5,210,200		5,210,150	Ψ	70,015	
Accounts payable	\$	11,037	\$	968,180	\$	967,777	\$	11,440	
Due to other governmental units	Ψ	49.625	Ψ	935.481	Ψ	937.409	Ψ	47.697	
Amounts held in trust		6,851		2,203,231		2,199,176		10,906	
Total liabilities	\$	67,513	\$	4,106,892	\$	4,104,362	\$	70.043	

CAPITAL ASSETS USED IN THE OPERATION OF GOVERNMENTAL FUNDS

- Schedule by Source
- Schedule by Function and Activity
- Schedule of Changes by Function and Activity

MULTNOMAH COUNTY, OREGON Capital Assets Used in the Operation of Governmental Funds Schedule by Source June 30, 2011 (amounts expressed in thousands)

	Ju	ne 30, 2011	Ju	ne 30, 2010
GOVERNMENTAL FUNDS CAPITAL ASSETS				
Land	\$	15,107	\$	15,107
Right-of-way		196,922		196,917
Construction in progress		39,542		8,401
Buildings-not in service		51,164		51,164
Buildings		372,900		368,147
Improvements other than buildings		627		461
Machinery and equipment		115,157		112,632
Bridges		155,007		154,855
Infrastructure		366,513		363,525
Total governmental funds capital assets	\$	1,312,939	\$	1,271,209

INVESTMENTS IN GOVERNMENTAL FUNDS

CAPITAL ASSETS BY SOURCE		
Beginning balance	\$ 1,271,209	\$ 1,263,210
General fund	209	(4,227)
Road fund	1,692	2,941
Bicycle path construction fund	1,131	1,082
Federal and state program fund	1,646	947
Willamette river bridges fund	24,691	1,646
Library fund	129	2,596
Land corner preservation fund	(34)	-
Justice services special operations	22	(231)
Financed projects fund	539	1,441
Capital improvement fund	8,805	3,447
Capital acquisition Fund	974	-
Asset preservation fund	203	85
Risk management fund	(81)	-
Fleet management fund	(546)	(1,704)
Information technology fund	2,364	(1)
Mail distribution fund	-	19
Facilities management fund	(14)	(42)
Total governmental funds capital assets, ending balance	\$ 1,312,939	\$ 1,271,209

MULTNOMAH COUNTY, OREGON Capital Assets Used in the Operation of Governmental Funds Schedule by Function and Activity June 30, 2011 (amounts expressed in thousands)

	Land	Right of Way	Work in Progress	Buildings	Improvements Other than Buildings	Machinery and Equipment	Bridges	Infrastructure	Total
FUNCTION AND ACTIVITY									
General government:	¢ 252	¢	0 17	¢ 7.724	¢	¢ 2/7	¢	¢	¢ 0.071
Legislative Administrative	\$ 253	\$ -	\$ 15 12,765	\$ 7,736 89,558	\$ - 272	\$ 267 30,132	\$ -	\$ -	\$ 8,271 138,827
Administrative	6,100		12,765	97,294	272	30,399			138,827
	0,555	-	12,780	97,294	212	50,599	-	-	147,098
Health and social services:									
Health	1,373	-	215	33,095	1	1,077	-	-	35,761
Social	91	-	6	9,229	-	1,028	-	-	10,354
	1,464	-	221	42,324	1	2,105	-	-	46,115
Public safety:									
Law enforcement	957	-	1,641	93,718	99	8,119	-	-	104,534
Justice services	446	-	95	52,711	3	2,501	-	-	55,756
	1,403	-	1,736	146,429	102	10,620	-	-	160,290
Community services:									
Community service									
development	-	-	-	-	108	14	-	-	122
Recreation	-	-	-	-	-	25	-	-	25
Library	4,146	-	167	63,497	140	69,447	-	-	137,397
	4,146	-	167	63,497	248	69,486	-	-	137,544
Roads and bridges:									
Roads and bridges	992	196,922	24,540	-	-	2,547	155,007	366,513	746,521
-	992	196,922	24,540	-	-	2,547	155,007	366,513	746,521
External organizations:									
External use	749	-	98	74,520	4	-	-	-	75,371
	\$ 15,107	\$ 196,922	\$ 39,542	\$ 424,064	\$ 627	\$ 115,157	\$ 155,007	\$ 366,513	\$ 1,312,939

129

MULTNOMAH COUNTY, OREGON Capital Assets Used in the Operation of Governmental Funds Schedule of Changes by Function and Activity For the Year Ended June 30, 2011 (amounts expressed in thousands)

	Fun	ernmental ds Capital Assets e 30, 2010	A	dditions	 uctions & ssifications	Fu	vernmental nds Capital Assets ne 30, 2011
FUNCTION AND ACTIVITY		<u> </u>			 		
General government:							
Legislative	\$	7,254	\$	181	\$ 836	\$	8,271
Administrative		128,218		11,060	(451)		138,827
		135,472		11,241	385		147,098
Health and social services:							
Health		35,989		1,156	(1,384)		35,761
Social		9,674		155	525		10,354
		45,663		1,311	 (859)		46,115
Public safety:							
Law enforcement		102,668		2,616	(750)		104,534
Justice services		56,330		1,001	(1,575)		55,756
		158,998		3,617	 (2,325)		160,290
Community services:							
Community service development		122		-	-		122
Recreation		468		-	(443)		25
Library		137,259		7,072	(6,934)		137,397
		137,849		7,072	(7,377)		137,544
Roads and bridges:							
Roads and bridges		718,836		27,852	(167)		746,521
<u>e</u>		718,836		27,852	(167)		746,521
External organizations:							
External use		74,391		92	888		75,371
	\$	1,271,209	\$	51,185	\$ (9,455)	\$	1,312,939

OTHER SCHEDULES

- Schedule of Property Tax Collections and Outstanding Balances
- Schedule of General Obligation Bonds and Bond Interest Coupon Transactions
- Schedule of General Obligation Bonds Outstanding
- Schedule of General Capitalized Lease Purchases Outstanding
- Schedule of Revenue Bonds Outstanding
- Schedule of Full Faith and Credit Bonds Outstanding
- Schedule of Loans Outstanding

MULTNOMAH COUNTY, OREGON Schedule of Property Tax Collections and Outstanding Balances For the Year Ended June 30, 2011 (amounts expressed in thousands)

Taxes Receivable Tax June 30, Year 2010		Current Levy	Co	l (Deduct) rrections and ustments	Int Del	Add erest on linquent Faxes	D	Deduct iscounts Allowed]	Deduct Collections Including Interest on Delinquent Taxes	Re	Taxes eceivable une 30, 2011
2010-11	\$ -	\$ 1,216,562	\$	(4,124)	\$	472	\$	(30,252)	\$	(1,148,895)	\$	33,763
2009-10	37,669	-		(2,636)		1,225		43		(20,604)		15,697
2008-09	16,102	-		(723)		1,228		13		(8,251)		8,369
2007-08												
and prior	11,588	-		(311)		2,117		1		(8,635)		4,760
	\$ 65,359	\$ 1,216,562	\$	(7,794)	\$	5,042	\$	(30, 195)	\$	(1,186,385)	\$	62,589

MULTNOMAH COUNTY, OREGON Schedule of General Obligation Bonds and Bond Interest Coupon Transactions For the Year Ended June 30, 2011 (amounts expressed in thousands)

GENERAL OBLIGATION BONDS

		anding 60, 2010	_	2010-11 Transactions		Outstanding June 30, 2011			
	Matured	Unmatured	Issued	Matured	Refunded or Paid	Matured	Unmatured		
Dated March 31, 2010	\$ - -	\$ 45,175 45,175	\$ - -	\$ -	\$ 6,555 6,555	\$ - -	\$ 38,620 38,620		

GENERAL OBLIGATION BOND INTEREST COUPONS

Dated March 31,2010

\$ 1,919

SUMMARY OF TAXES RECEIVABLE AT JUNE 30, 2011

	Current Years' Levy					Total Property Taxes		Other Taxes*		Total
General fund	\$	6,594	\$	5,677	\$	12,271	\$	4,453	\$	16,724
Special revenue funds:										
Library fund		1,097		1,001		2,098		-		2,098
Land corner preservation fund		-		-		-		1		1
Special excise tax fund		-		-		-		1,786		1,786
Total special revenue funds		1,097		1,001		2,098		1,787		3,885
General obligation bond fund		236		229		465		3		468
Agency funds		25,804		21,893		47,697		2,593		50,290
Sub-total taxes receivable		33,731		28,800		62,531		8,836		71,367
Special assessments collected through taxes		32		26		58		-		58
Total receivables	\$	33,763	\$	28,826	\$	62,589	\$	8,836	\$	71,425

*Note - Other taxes includes personal income, transient lodging, motor vehicle and other tax related transactions.

MULTNOMAH COUNTY, OREGON Schedule of General Obligation Bonds Outstanding June 30, 2011 (amounts expressed in thousands)

GENERAL OBLIGATION BONDS

Fiscal Year of		Dated	s 2010 3/31/10 5.00%			То	otal	
Maturity	P	rincipal	Ir	nterest	Pı	rincipal	Iı	nterest
2012	\$	6,825	\$	1,645	\$	6,825	\$	1,645
2013		6,860		1,303		6,860		1,303
2014		7,210		951		7,210		951
2015		6,155		617		6,155		617
2016		5,665		349		5,665		349
2017		5,905		118		5,905		118
	\$	38,620	\$	4,983	\$	38,620	\$	4,983

MULTNOMAH COUNTY, OREGON Schedule of Capitalized Lease Oligations June 30, 2011 (amounts expressed in thousands)

CAPITALIZED LEASE OBLIGATIONS

Fiscal Year of		llwood La ited 01/01 10.31%	/02			Varehou 07/01/10 0%			То	otal	
Maturity	Principa	1	Interest	Pri	ncipal	Int	terest	Pri	ncipal	In	terest
2012	\$	15 \$	103	\$	107	\$	27	\$	122	\$	130
2013		17	101		112		22		129		123
2014		19	100		116		18		135		118
2015		21	98		121		13		142		111
2016		23	95		126		8		149		103
2017		25	93		131		3		156		96
2018		28	90		-		-		28		90
2019		31	87		-		-		31		87
2020		34	84		-		-		34		84
2021		38	80		-		-		38		80
2022		42	76		-		-		42		76
2023		47	71		-		-		47		71
2024		52	66		-		-		52		66
2025		57	61		-		-		57		61
2026		64	55		-		-		64		55
2027		70	48		-		-		70		48
2028		78	40		-		-		78		40
2029		86	32		-		-		86		32
2030		96	22		-		-		96		22
2031	1	06	12		-		-		106		12
2032		57	2		-		-		57		2
	\$ 1,0	06 \$	1,416	\$	713	\$	91	\$	1,719	\$	1,507

MULTNOMAH COUNTY, OREGON Schedule of Revenue Bonds Outstanding June 30, 2011 (amounts expressed in thousands)

REVENUE BONDS

Fiscal Year of		Dated	5 2000A 11/01/00 5 5.20%			Dated	2000B 11/01/00 5.20%	1		Т	otal	
Maturity	Pri	ncipal	Intere	st	Pr	incipal	Intere	est	Pr	incipal	Intere	est
2012	\$	160	\$	41	\$	275	\$	72	\$	435	\$	113
2013		165		33		295		58		460		91
2014		175		24		310		42		485		66
2015		185		15		325		26		510		41
2016		195		5		345		9		540		14
	\$	880	\$	118	\$	1,550	\$	207	\$	2,430	\$	325

(This page intentionally left blank.)

MULTNOMAH COUNTY, OREGON Schedule of Full Faith and Credit Bonds Outstanding June 30, 2011 (amounts expressed in thousands)

FULL FAITH AND CREDIT BONDS

Fiscal		Serie Dated 1	s 1999 12/01/9			Series Dated (s 2003)5/15/03	3		Series Dated 1	s 2004 10/01/0	4
Year of		6.49 to	7.74%	6		1.50 to	3.25%			3.00 to	5.00%)
Maturity	P	rincipal	I	nterest	Pr	incipal	In	terest	Pı	rincipal	Ir	terest
2012	\$	10,710	\$	5,388	\$	1,025	\$	84	\$	5,705	\$	2,190
2013		4,479		12,563		1,060		52		6,010		1,897
2014		4,472		13,565		1,100		19		5,965		1,597
2015		4,469		14,618		-		-		6,185		1,294
2016		6,845		13,341		-		-		4,600		1,027
2017		16,985		4,358		-		-		4,810		794
2018		19,470		3,096		-		-		5,055		560
2019		22,200		1,649		-		-		4,845		338
2020		5,319		19,876		-		-		5,085		114
2021		5,208		21,407		-		-		-		-
2022		5,098		23,012		-		-		-		-
2023		4,989		24,686		-		-		-		-
2024		4,881		26,444		-		-		-		-
2025		4,775		28,285		-		-		-		-
2026		4,670		30,215		-		-		-		-
2027		4,566		32,234		-		-		-		-
2028		4,463		34,347		-		-		-		-
2029		4,362		36,563		-		-		-		-
2030		4,262		38,887		-		-		-		-
	\$	142,223	\$	384,534	\$	3,185	\$	155	\$	48,260	\$	9,811

Total	To		0	2010B 2/14/10 4.70%	Dated 1			2010A 3/31/10 3.00%	Dated (
al Interest	Principal	Р	nterest	In	incipal	P	erest	Int	incipal	Pr
\$,805 \$ 8,630	18,805	\$	713	\$	-	\$	255	\$	1,365	\$
.,924 15,439	12,924		713		-		214		1,375	
,932 16,066	12,932		713		-		172		1,395	
,074 16,756	12,074		713		-		131		1,420	
,895 15,169	12,895		713		-		88		1,450	
,280 5,910	23,280		713		-		45		1,485	
,525 4,369	24,525		713		-		-		-	
,045 2,700	27,045		713		-		-		-	
,404 20,703	10,404		713		-		-		-	
,558 22,120	6,558		713		1,350		-		-	
,478 23,671	6,478		659		1,380		-		-	
,399 25,286	6,399		600		1,410		-		-	
,321 26,981	6,321		537		1,440		-		-	
,250 28,755	6,250		470		1,475		-		-	
,180 30,616	6,180		401		1,510		-		-	
32,559	6,111		325		1,545		-		-	
,048 34,594	6,048		247		1,585		-		-	
,992 36,730	5,992		167		1,630		-		-	
	5,937		84		1,675		-		-	
	217,158	\$	10,620	\$	15,000	\$	905	\$	8,490	\$

MULTNOMAH COUNTY, OREGON Schedule of Loans Outstanding June 30, 2011 (amounts expressed in thousands)

GENERAL LONG TERM LOANS

		01	ГIB							
Fiscal		Dated ()9/04/08							
Year of		3.9	8%		Total					
Maturity	Pr	incipal	In	terest	Pri	incipal	Interest			
2012	\$	250	\$	69	\$	250	\$	69		
2013		287		126		287		126		
2014		299		114		299		114		
2015		311		103		311		103		
2016		323		90		323		90		
2017		336		77		336		77		
2018		349		64		349		64		
2019		363		50		363		50		
2020		377		36		377		36		
2021		393		21		393		21		
2022		126		5		126		5		
	\$	3,414	\$	755	\$	3,414	\$	755		

STATISTICAL INFORMATION SECTION (UNAUDITED)

This part of Multnomah County's comprehensive annual financial report presents detailed information as a context for understanding what the information in the financial statements, note disclosures, and required supplementary information says about the County's overall financial health. This section contains the following tables and information:

- **Financial Trends** These schedules contain trend information to help the reader understand how the county's financial performance and well-being have changed over time.
- **Revenue Capacity** These schedules contain information to help the reader assess the County's most significant local revenue sources: personal income tax, property tax, and business income tax.
- Debt Capacity These schedules present information to help the reader assess the affordability
 of the County's current levels of outstanding debt and the County's ability to issue additional
 debt in the future.
- Economic and Demographic Information These schedules offer economic and demographic indicators to help the reader understand the environment within which the County's financial activities take place.
- Operating Information These schedules contain service and infrastructure data to help the reader understand how the information in the County's financial report relates to the services the County provides and the activities it performs.

Sources: Unless otherwise noted, the information in these schedules is derived from the comprehensive annual financial report for the relevant year.

MULTNOMAH COUNTY, OREGON Net Assets by Component Last Ten Fiscal Years (dollar amounts expressed in thousands) (accrual basis of accounting) (unaudited)

Governmental Activities:	 2011		2010		2009		2008		2007		2006		Restated 2005		2004		2003		2002
Invested in capital assets, net of related debt Restricted Unrestricted	\$ 637,922 49,806 81,502	\$	620,544 103,600 (8,728)	\$	470,426 98,542 (10,907)	\$	465,079 77,979 27,954	\$	456,502 76,266 17,731	\$	434,866 71,388 32,205	\$	523,606 100,156 18,912	\$	511,277 62,954 (12,431)	\$	475,949 62,535 (26,225)	\$	472,133 74,973 (139,086)
Total governmental activities net assets	\$ 769,230	\$	715,416	\$	558,061	\$	571,012	\$	550,499	\$	538,459	\$	642,674	\$	561,800	\$	512,259	\$	408,020
Business-Type Activities: Invested in capital assets, net of related debt Unrestricted Total business-type activities net assets	\$ 3,612 17,442 21,054	\$ \$	3,696 13,600 17,296	\$ \$	3,442 9,631 13,073	\$ \$	3,424 2,928 6,352	\$ \$	3,020 4,612 7,632	\$ \$	2,985 2,830 5,815	\$ \$	2,577 2,012 4,589	\$ \$	2,480 1,915 4,395	\$ \$	2,474 2,095 4,569	\$ \$	2,405 3,136 5,541
Primary Government: Invested in capital assets, net of related debt Restricted Unrestricted Total primary government net assets	\$ 641,534 49,806 98,944 790,284	\$ \$	624,240 103,600 4,872 732,712	\$ \$	473,868 98,542 (1,276) 571,134	\$	468,503 77,979 30,882 577,364	\$ \$	459,522 76,266 22,343 558,131	\$	437,851 71,388 35,035 544,274	\$	526,183 100,156 20,924 647,263	\$ \$	513,757 62,954 (10,516) 566,195	\$	478,423 62,535 (24,130) 516,828	\$ \$	474,538 74,973 (135,950) 413,561

Source: Current and prior years' financial statements

MULTNOMAH COUNTY, OREGON Changes in Net Assets Last Ten Fiscal Years (dollar amounts expressed in thousands) (accrual basis of accounting) (unaudited)

Program Revenues Governmental activities: Fees, fines and charges for services: General government \$ Health services Social services Public safety and justice Community services Library Roads and bridges Operating grants and contributions Cotal governmental activities program revenues Business-type activities: Charges for services: Dunthorpe Mid County Behavioral Health Operating grants and contributions Charges for services: Dunthorpe Mid County Behavioral Health Operating grants and contributions Capital grants and contributions Capital grants and contributions Total business-type activities program revenues Total business-type activities program revenues Total primary government program revenues	27,789 77,276 1,321 16,056 2,325 1,759 9,131 316,218 16,415 468,290	\$ 22,843 70,455 1,902 17,490 - 1,757 1,107 299,735 2,885 418,174	\$ 21,936 60,340 1,125 17,597 10 1,754 1,227 291,018 3,831	\$ 21,721 52,241 1,615 17,765 10 1,855 2,141	\$ 23,703 45,765 1,309 17,904 31 1,745	\$ 25,531 44,406 1,210 16,600 8 8 1,641	\$ 20,486 44,145 1,175 16,394 1	\$ 16,394 44,006 1,805 15,901 4	\$ 15,976 40,901 759 23,216	\$ 12,712 13,762 543 14,224 6
Fees, fines and charges for services: § General government \$ Health services Social services Social services Public safety and justice Community services Library Roads and bridges Operating grants and contributions Capital grants and contributions	77,276 1,321 16,056 2,325 1,759 9,131 316,218 16,415 468,290	70,455 1,902 17,490 1,757 1,107 299,735 2,885	60,340 1,125 17,597 10 1,754 1,227 291,018	52,241 1,615 17,765 10 1,855 2,141	45,765 1,309 17,904 31	44,406 1,210 16,600 8	44,145 1,175 16,394 1	44,006 1,805 15,901 4	40,901 759	13,762 543 14,224
General government \$ Health services Social services Public safety and justice Community services Library Roads and bridges Operating grants and contributions Capital grants and contributions Total governmental activities program revenues	77,276 1,321 16,056 2,325 1,759 9,131 316,218 16,415 468,290	70,455 1,902 17,490 1,757 1,107 299,735 2,885	60,340 1,125 17,597 10 1,754 1,227 291,018	52,241 1,615 17,765 10 1,855 2,141	45,765 1,309 17,904 31	44,406 1,210 16,600 8	44,145 1,175 16,394 1	44,006 1,805 15,901 4	40,901 759	13,762 543 14,224
Health services Social services Public safety and justice Community services Library Roads and bridges Operating grants and contributions Capital grants and contributions Total governmental activities program revenues Business-type activities: Charges for services: Dunthorpe Mid County Behavioral Health Operating grants and contributions Capital grants and contributions Capital grants and contributions Total business-type activities program revenues	77,276 1,321 16,056 2,325 1,759 9,131 316,218 16,415 468,290	70,455 1,902 17,490 1,757 1,107 299,735 2,885	60,340 1,125 17,597 10 1,754 1,227 291,018	52,241 1,615 17,765 10 1,855 2,141	45,765 1,309 17,904 31	44,406 1,210 16,600 8	44,145 1,175 16,394 1	44,006 1,805 15,901 4	40,901 759	13,762 543 14,224
Social services Public safety and justice Community services Library Roads and bridges Operating grants and contributions Capital grants and contributions Total governmental activities program revenues Business-type activities: Charges for services: Dunthorpe Mid County Behavioral Health Operating grants and contributions Capital grants and contributions Capital grants and contributions Total business-type activities program revenues	1,321 16,056 2,325 1,759 9,131 316,218 16,415 468,290	1,902 17,490 1,757 1,107 299,735 2,885	1,125 17,597 10 1,754 1,227 291,018	1,615 17,765 10 1,855 2,141	1,309 17,904 31	1,210 16,600 8	1,175 16,394 1	1,805 15,901 4	759	543 14,224
Public safety and justice Community services Library Roads and bridges Operating grants and contributions Capital grants and contributions Total governmental activities program revenues Business-type activities: Charges for services: Dunthorpe Mid County Behavioral Health Operating grants and contributions Capital grants and contributions Total business-type activities program revenues	16,056 2,325 1,759 9,131 316,218 16,415 468,290	17,490 1,757 1,107 299,735 2,885	17,597 10 1,754 1,227 291,018	17,765 10 1,855 2,141	17,904 31	16,600 8	16,394 1	15,901 4		14,224
Community services Library Roads and bridges Operating grants and contributions Capital grants and contributions Total governmental activities program revenues Business-type activities: Charges for services: Dunthorpe Mid County Behavioral Health Operating grants and contributions Capital grants and contributions Total business-type activities program revenues	2,325 1,759 9,131 316,218 16,415 468,290	1,757 1,107 299,735 2,885	10 1,754 1,227 291,018	10 1,855 2,141	31	8	1	4	23,216	
Library Roads and bridges Operating grants and contributions Capital grants and contributions Total governmental activities program revenues Business-type activities: Charges for services: Dunthorpe Mid County Behavioral Health Operating grants and contributions Capital grants and contributions Total business-type activities program revenues	1,759 9,131 316,218 16,415 468,290	1,757 1,107 299,735 2,885	1,754 1,227 291,018	1,855 2,141			1		-	6
Roads and bridges Operating grants and contributions Capital grants and contributions Total governmental activities program revenues Business-type activities: Charges for services: Dunthorpe Mid County Behavioral Health Operating grants and contributions Capital grants and contributions Total business-type activities program revenues	9,131 316,218 16,415 468,290	1,107 299,735 2,885	1,227 291,018	2,141	1 745	1.6/1				
Operating grants and contributions Capital grants and contributions Total governmental activities program revenues Business-type activities: Charges for services: Dunthorpe Mid County Behavioral Health Operating grants and contributions Capital grants and contributions Total business-type activities program revenues	316,218 16,415 468,290	299,735 2,885	291,018				1,887	2,042	2,537	1,745
Capital grants and contributions Total governmental activities program revenues Business-type activities: Charges for services: Dunthorpe Mid County Behavioral Health Operating grants and contributions Capital grants and contributions Total business-type activities program revenues	16,415 468,290	2,885			1,962	1,784	1,867	1,880	1,250	910
Total governmental activities program revenues Business-type activities: Charges for services: Dunthorpe Mid County Behavioral Health Operating grants and contributions Capital grants and contributions Total business-type activities program revenues	468,290		3 8 3 1	265,271	257,810	247,933	256,489	249,079	256,659	277,418
Business-type activities: Charges for services: Dunthorpe Mid County Behavioral Health Operating grants and contributions Capital grants and contributions Total business-type activities program revenues		418,174		10,505	5,594	5,272	34,149	9,809	4,461	86
Charges for services: Dunthorpe Mid County Behavioral Health Operating grants and contributions Capital grants and contributions Total business-type activities program revenues			398,838	373,124	355,823	344,385	376,593	340,920	345,759	321,406
Charges for services: Dunthorpe Mid County Behavioral Health Operating grants and contributions Capital grants and contributions Total business-type activities program revenues										
Dunthorpe Mid County Behavioral Health Operating grants and contributions Capital grants and contributions Total business-type activities program revenues										
Mid County Behavioral Health Operating grants and contributions Capital grants and contributions Total business-type activities program revenues	816	809	713	627	574	455	423	344	248	249
Behavioral Health Operating grants and contributions Capital grants and contributions Total business-type activities program revenues	363	341	264	268	306	294	289	235	233	235
Operating grants and contributions Capital grants and contributions Total business-type activities program revenues	46,110	42,931	39,027	36,072	34,879	34,519	29,472	25,603	32,486	32,781
Capital grants and contributions Total business-type activities program revenues	-	-						435	897	337
Total business-type activities program revenues	36	133	80	10	76	82	238	-	-	-
··· · · · · · · · · · · · · · · · · ·	47,325	44,214	40,084	36,977	35,835	35,350	30,422	26,617	33,864	33,602
	515,615	462,388	438,922	410,101	391,658	379,735	407,015	367,537	379,623	355,008
Expenses										
Governmental activities:										
General government	58,642	59,572	64,660	75,547	87,472	114,378	128,871	154,646	36,374	17,673
Health services	151,327	137,615	133,751	125,355	118,380	112,201	106,551	110.968	110,322	92.109
Social services	222,515	224,928	210,590	196,537	185,672	177,891	181,194	167,746	169,218	188,043
Public safety and justice	216,403	210,079	210,590	208,253	199,850	196,167	192,005	182,941	180,503	184,213
Community services	26,683	22,796	24,320	26,069	24,136	23,336	21,795	18,391	17.925	23,877
Library	60,343	56,548	55,181	52,087	47,872	43,530	41,357	40,843	43,934	39,529
Roads and bridges	51,772	49,571	53,462	56,716	53,701	54,256	56,781	57,374	58,354	57,478
Interest on long-term debt	11,774	12,800	14,041	16,443	16,954	21,822	18,058	19,543	20,127	21,139
	799,459	773,909	773,220	757,007	734,037	743,581	746,612	752,452	636,757	624,061
Total governmental activities expenses	799,459	//3,909	113,220	/5/,00/	/34,037	/43,581	/40,012	152,452	030,/5/	624,061
Business-type activities:										
Dunthorpe	486	516	458	476	405	407	487	355	344	306
Mid County	427	403	420	377	354	328	495	723	468	419
Behavioral Health	43,640	39,207	32,720	37,803	34,221	33,640	29,480	25,787	33,739	34,951
Total business-type activities expenses		40,126	33,598	38,656	34,980	34,375	30,462	26,865	34,551	35,676
Total primary government expenses	44,553	814,035	806,818	795,663	769,017	777,956	777,074	779,317	671,308	659,737

(continued)

143

MULTNOMAH COUNTY, OREGON Changes in Net Assets Last Ten Fiscal Years (dollar amounts expressed in thousands) (accrual basis of accounting) (unaudited)

(continued)											
Net Expense	2011	2010	2009	2008		2007	2006	2005	2004	2003	2002
Governmental activities	\$ (331,16	(355,735) \$ (374,382)	\$ (383,883)	\$	(378,214)	\$ (399,196)	\$ (370,019)	\$ (411,532)	\$ (290,998)	\$ (302,655
Business-type activities	2,77			(1,679)	φ	855	\$ (<i>377</i> ,170) 975	(40)	(248)	(250,558)	(2,074
Total primary government net expense	(328,39			(385,562)		(377,359)	(398,221)	(370,059)	(411,780)	(291,685)	(304,729
Total printary government net expense	(320,37	(351,047) (307,870)	(385,382)		(377,337)	(3)0,221)	(370,037)	(411,700)	(2)1,000)	(304,72)
General Revenues and Other Changes in Net	Assets										
Governmental activities:											
Taxes:											
Property and other local taxes levied for:											
General purposes	268,60	5 266,294	258,200	249,446		231,073	219,854	209,056	201,278	193,912	195,130
Debt service	8,24	6 9,001	8,227	9,077		9,249	9,373	7,815	7,326	9,699	11,114
Personal income taxes	68	- 33	(5,341)	2,748		21,237	59,764	124,577	175,325	-	
Business income taxes	48,57	0 44,150	42,900	65,650		57,399	50,980	36,463	30,286	26,491	26,935
Selective excise and use taxes	46,16	42,692	39,161	42,812		39,582	36,914	33,646	32,404	33,199	32,799
Payments in lieu of taxes	1,50	0 1,305	1,516	1,537		1,738	2,249	3,012	2,184	2,899	1,810
State government shared revenues	7,42	3 7,768	8,562	9,613		9,517	8,692	6,741	7,584	6,206	-
Grants and contributions not restricted to speci	ific										
programs		1 27	14	10		6	2	1,150	166	70	60
Interest and investment earnings	2,94	6 2,589	5,767	11,887		13,454	10,094	4,943	2,443	4,226	7,982
Miscellaneous	66	67 1,665	1,797	1,410		6,771	4,007	2,233	1,877	2,917	4,496
Gain on sale of capital assets	17	5 228	628	10,206		228	1,607	166	200	1,711	-
Transfers				-		-	-	-	-	440	(3
Special items:											
Loss on transfer of County roads				-		-	(108,555)	-	-	-	-
Total governmental activities	384,98	3 375,719	361,431	404,396		390,254	294,981	429,802	461,073	281,770	280,323
Business-type activities:											
Interest and investment earnings	11		235	398		495	251	121	74	131	339
Miscellaneous	87	'1 7	-	1		467	-	113	-	24	6
Transfers				-		-	-	-	-	(440)	3
Total business-type activities	98			399		962	251	234	74	(285)	348
Total primary government	385,96	375,854	361,666	404,795		391,216	295,232	430,036	461,147	281,485	280,671
Change in Net Assets											
Governmental activities	53,81	4 19,984	(12,951)	20,513		12,040	(104,215)	59,783	49,541	(9,228)	(22,332
Cumulative effect of change in accounting											
principle						-		21,091		-	
Total governmental activities	53,81			20,513		12,040	(104,215)	80,874	49,541	(9,228)	(22,332
Business-type activities	3,75			(1,280)		1,817	1,226	194	(174)	(972)	(1,726
Total primary government change in net assets	\$ 57,57	\$ 24,207	\$ (6,230)	\$ 19,233	\$	13,857	\$ (102,989)	\$ 81,068	\$ 49,367	\$ (10,200)	\$ (24,058

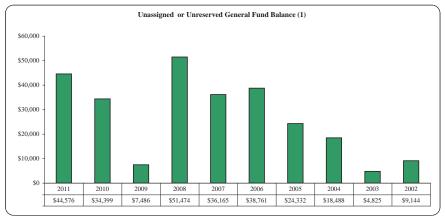
Source: Current and prior years' financial statements

MULTNOMAH COUNTY, OREGON Fund Balances, Governmental Funds (1) Last Ten Fiscal Years (dollar amounts expressed in thousands) (modified accrual basis of accounting) (unaudited)

	2011	2010	2009	2008
General Fund (2)				
Reserved	\$ -	\$ 25,016	\$ 23,891	\$ 20,139
Unreserved	-	34,399	7,486	51,474
Nonspendable	654	-	-	-
Restricted	487	-	-	-
Unassigned	44,576	-	-	-
Total general fund	 45,717	59,415	31,377	71,613
All Other Governmental Funds				
Reserved	-	97,220	91,256	70,605
Unreserved, reported in:				
Special revenue funds	-	30,594	49,718	46,863
Nonspendable	1,237			
Restricted	48,942			
Committed	94,237			
Assigned	20,914			
Unassigned	(312)			
Total all other governmental funds	 165,018	127,814	140,974	117,468
Total governmental funds	\$ 210,735	\$ 187,229	\$ 172,351	\$ 189,081

 2007	 2006	 2005	 2004	 2003	 2002
\$ 24,053 36,165 - - -	\$ 16,203 38,761 - - - 54.964	\$ 18,084 24,332 - - - - -	\$ 1,004 18,488 - - - - - - -	\$ 961 4,825 - - - - -	\$ 9,144
 51,317 49,135	 53,964 57,257	 37,292 55,890	 39,224 27,375	 63,810 23,601	 75,627 24,563

 100,452	 111,221	 93,182	 66,599	 87,411	 100,190
\$ 160,670	\$ 166,185	\$ 135,598	\$ 86,091	\$ 93,197	\$ 109,334




(1) This schedule was modified with the implementation of GASB Statement #54, effective fiscal year 2011, which affected the categories used to report fund balances.

(2) Reclassifications were made to amounts reported as Reserved and Unreserved in the General Fund for fiscal years 2000 - 2007 reported above in order to be consistent with the current reporting of amounts reserved for interfund receivables.

Source: Current and prior years' financial statements

MULTNOMAH COUNTY, OREGON Changes in Fund Balances, Governmental Funds Last Ten Fiscal Years (dollar amounts expressed in thousands) (modified accrual basis of accounting) (unaudited)

		2011		2010	2009	2008
Revenues					 	
Taxes	\$	374,935	\$	365,385	\$ 350,296	\$ 375,044
Intergovernmental		317,944		300,963	292,689	277,099
Licenses and permits		23,535		14,722	14,806	15,441
Charges for services		68,875		85,603	74,827	67,750
Interest		1,486		1,796	4,391	9,557
Miscellaneous		64,335	_	54,118	 43,916	 50,342
Total revenues		851,110		822,587	 780,925	 795,233
Expenditures						
Current:						
General government		62,951		58,971	59,960	69,224
Health services		158,283		145,555	138,941	128,914
Social services		223,815		227,257	211,832	197,210
Public safety and justice		220,279		215,442	219,797	209,119
Community services		26,283		22,458	24,080	25,904
Library		54,223		52,118	50,872	48,051
Roads and bridges		40,790		37,540	38,148	40,723
Capital Outlay		32,804		21,481	20,783	27,367
Debt service:						
Principal		23,947		30,762	23,424	21,522
Interest		11,759		12,997	13,989	16,394
Total expenditures	-	855,134		824,581	 801,826	 784,428
Excess (deficiency) of revenues over (under) expenditures		(4,024)		(1,994)	 (20,901)	 10,805
Other Financing Sources (Uses)	_					
Proceeds from issuance of debt		16,282		11,309	623	-
Proceeds from issuance of refunding bonds		-		45,175	-	-
Premium on short-term debt		-		-	-	-
Premium on long-term debt		-		5,443	-	-
Issuance of capital lease		815		-	-	-
Proceeds from sale of capital assets		24		10	-	14,219
Payment to escrow agent - refunded debt		-		(49,710)	-	-
Transfers in		33,521		47,360	61,978	29,266
Transfers out		(23,112)		(42,715)	(58,430)	(25,879)
Total other financing sources (uses)	-	27,530		16,872	 4,171	 17,606
Net change in fund balances	\$	23,506	\$	14,878	\$ (16,730)	\$ 28,411
Debt service as a percentage of noncapital expenditures		4.3%		5.4%	 4.8%	 5.0%



	2007		2006		2005	 2004	 2003		2002
\$	356,682	\$	441,579	\$	422,212	\$ 375,204	\$ 268,225	\$	267,641
	260,549		250,855		284,527	252,978	261,020		290,077
	15,934		16,025		14,743	14,760	14,496		8,134
	62,791		62,245		61,399	55,180	66,325		18,586
	10,837		8,347		4,134	1,960	3,499		6,972
	46,880		46,090		51,926	50,385	37,495		58,415
	753,673		825,141		838,941	 750,467	 651,060		649,825
	73,559		136,726		146,626	124,459	52,375		53,134
	122,029		115,778		112,562	111.745	106,408		95,847
	187,256		178,736		184,335	168,648	168,329		186,280
	202,477		198,774		198,608	197,251	200,114		190,122
	24,040		23,468		22,266	19,318	19,398		21,552
	44,411		46,228		44,546	42,753	40,741		42,706
	39,875		42,283		39,844	40,454	39,497		36,829
	31,589		22,150		9,288	11,968	17,770		31,822
	19,861		18,256		16,929	25,179	15,186		18,711
	16,958		18,235		17,928	 19,543	 20,082	_	21,050
	762,055		800,634		792,932	 761,318	 679,900	_	698,053
	(8,382)		24,507		46,009	 (10,851)	 (28,840)		(48,228)
	-		-		54,235	-	9,615		-
	-		-		-	-	-		-
	157		-			-	-		-
					5,089	-	-		-
	33		1,093		-	-	-		-
	35		1,988		5	425	-		-
	-		-		(58,847)	-	-		-
	26,996		47,004		29,907	32,641	39,819		128,682
	(24,354)		(44,005)		(26,891)	 (29,321)	 (36,731)		(130,174)
	2,867	.	6,080	-	3,498	3,745	12,703	-	(1,492)
\$	(5,515)	\$	30,587	\$	49,507	\$ (7,106)	\$ (16,137)	\$	(49,720)
	5.0%		4.7%		4.4%	6.0%	5.3%		6.0%

MULTNOMAH COUNTY, OREGON Program Revenues by Function/Program Last Ten Fiscal Years (dollar amounts expressed in thousands) (accrual basis of accounting) (unaudited)

	2011	2010	2009	2008
Function/Program	 <u> </u>	 		
Governmental activities:				
General government	\$ 34,230	\$ 27,142	\$ 26,142	\$ 35,044
Health services	113,591	104,070	91,457	81,507
Social services	180,874	180,656	171,782	152,905
Public safety and justice	60,451	60,818	61,855	57,364
Community services	7,184	3,636	3,943	3,196
Library	4,948	5,178	5,306	5,359
Roads and bridges	67,012	36,674	38,353	37,749
Total governmental activities	 468,290	 418,174	 398,838	 373,124
Business-type activities:				
Dunthorpe-Riverdale	822	877	713	627
Mid County	393	406	344	278
Behavioral Health	46,110	42,931	39,027	36,072
Total business-type activities	 47,325	 44,214	 40,084	 36,977
Total primary government	\$ 515,615	\$ 462,388	\$ 438,922	\$ 410,101

 2007	 2006	 2005	 2004	 2003	 2002
\$ 28,530	\$ 32,587	\$ 33,367	\$ 31,429	\$ 23,463	\$ 24,644
74,024	74,003	71,924	77,315	72,730	63,191
142,100	134,894	139,569	126,534	136,045	140,391
58,188	54,278	62,497	63,534	71,518	57,336
3,278	4,712	4,387	1,830	2,730	2,530
5,302	4,106	4,079	4,018	4,572	3,502
44,401	39,805	60,770	36,260	34,701	29,812
 355,823	 344,385	 376,593	 340,920	 345,759	 321,406
574	455	423	344	256	251
382	376	527	235	484	570
34,879	34,519	29,472	26,038	33,124	32,781
 35,835	 35,350	 30,422	 26,617	 33,864	 33,602
\$ 391,658	\$ 379,735	\$ 407,015	\$ 367,537	\$ 379,623	\$ 355,008

Source: Current and prior years' financial statements

MULTNOMAH COUNTY, OREGON Tax Revenues by Source, Governmental Funds Last Ten Fiscal Years (dollar amounts expressed in thousands) (modified accrual basis of accounting) (unaudited)

Year	Property Taxes	Business Income Taxes	Transient Lodging Taxes	Motor Vehicle Rental Taxes	County Gasoline Taxes	Personal Income Taxes	Other Taxes	Total
2002	\$ 206,097	\$ 26,935	\$ 11,131	\$ 13,717	\$ 7,832	\$ -	\$ 1,929	\$ 267,641
2003	204,447	26,491	12,227	13,429	7,432	-	4,199	268,225
2004	209,018	30,286	12,352	12,930	7,011	100,114	3,493	375,204
2005	217,750	36,463	13,467	13,321	6,744	130,187	4,280	422,212
2006	229,312	50,980	14,794	14,886	7,115	120,919	3,573	441,579
2007	240,710	57,399	16,726	15,644	7,110	16,038	3,055	356,682
2008	257,225	65,650	18,491	16,852	7,356	6,611	2,859	375,044
2009	263,630	42,900	16,115	16,101	6,878	2,122	2,550	350,296
2010	275,462	44,150	15,441	20,105	7,063	905	2,259	365,385
2011	277,258	48,570	18,208	20,842	7,052	657	2,348	374,935

MULTNOMAH COUNTY, OREGON Assessed Valuation and Actual Values of Taxable Property Last Ten Fiscal Years (dollar amounts expressed in thousands, except total direct tax rate)

Year	Residential Property	Commercial Property	Public Utility Property	Personal Property	Total Taxable Assessed Value	Total Direct Tax Rate (1)	Estimated Real Market Value
2002	\$ 23,115,866	\$ 13,273,892	\$ 2,799,601	\$ 2,549,782	\$ 41,739,141	\$ 5.09	\$ 61,345,077
2003	24,165,517	13,294,395	2,558,357	2,330,850	42,349,119	4.97	63,391,339
2004	25,057,728	13,606,043	2,392,404	2,352,588	43,408,763	4.96	66,491,001
2005	26,264,819	14,003,443	2,484,887	2,158,073	44,911,222	5.01	70,457,625
2006	27,361,638	14,456,811	2,262,162	2,269,165	46,349,776	5.10	78,109,995
2007	28,695,852	14,825,459	2,376,350	2,328,560	48,226,221	5.12	87,070,081
2008	30,569,475	15,426,621	2,355,692	2,319,890	50,671,678	5.25	100,302,763
2009	32,075,253	15,987,533	2,390,005	2,362,074	52,814,865	5.21	107,381,958
2010	33,268,838	16,437,414	2,545,964	2,297,087	54,549,303	5.20	105,010,710
2011	34,269,351	16,954,346	2,569,318	2,194,393	55,987,408	5.10	101,559,353

(1) See Property Tax Rates - Total Direct on page 155

Source: Current and prior years' financial statements

153

MULTNOMAH COUNTY, OREGON Property Tax Levies And Collections Last Ten Fiscal Years (dollar amounts expressed in thousands) (modified accrual basis of accounting)

Fiscal	Taxes Levied				within the of the Levy		Total Collections to Date	
Year Ended June 30	for the Fiscal Year (Original Levy)	Adjustments	Total Adjusted Levy	Amount	Percentage of Levy	Collections in Subsequent Years	Amount	Percentage of Levy
2002	\$ 212,329	\$ (7,786)	\$ 204,543	\$ 198,884	93.67 %	\$ 5,630	\$204,514	96.32 %
2003	210,411	(7,164)	203,247	197,233	93.74	5,981	203,214	96.58
2004	215,031	(7,217)	207,814	202,692	94.26	5,445	208,137	96.79
2005	224,978	(8,121)	216,857	211,480	94.00	5,329	216,809	96.37
2006	236,631	(7,476)	229,155	223,312	94.37	5,776	229,088	96.81
2007	246,944	(7,315)	239,629	233,608	94.60	5,908	239,516	96.99
2008	265,938	(8,372)	257,566	250,542	94.21	6,328	256,870	96.59
2009	275,133	(8,495)	266,638	257,497	93.59	7,097	264,594	96.17
2010	283,349	(8,738)	274,611	266,292	93.98	4,596	270,888	95.60
2011	285,605	(8,070)	277,535	269,609	94.40	-	269,609	94.40

MULTNOMAH COUNTY, OREGON Property Tax Rates - Direct and Overlapping Governments (1) (Per \$1,000 of Assessed Valuation) Last Ten Fiscal Years

	Multnomah County Direct Rates					Overlapping Rates					
Year	General	Special Revenue	Debt Service	Total	Cities	Special Purpose Districts	Education Districts	Water Districts	Rural Fire Districts	Urban Renewal Districts	Total
2002	\$ 4.32	\$ 0.50	\$0.27	\$ 5.09	\$ 5.91	\$ 0.60	\$ 7.58	\$ 0.01	\$ 0.07	\$ 1.15	\$ 20.41
2003	4.25	0.48	0.24	4.97	6.04	0.55	7.77	0.01	0.08	1.26	20.68
2004	4.22	0.55	0.19	4.96	6.74	0.55	7.73	0.01	0.08	1.32	21.39
2005	4.25	0.58	0.18	5.01	6.68	0.55	7.75	0.01	0.08	1.40	21.48
2006	4.27	0.62	0.21	5.10	6.66	0.58	6.25	0.01	0.08	1.44	20.12
2007	4.28	0.64	0.20	5.12	6.61	0.55	6.56	0.01	0.08	1.55	20.48
2008	4.29	0.78	0.18	5.25	6.70	0.72	7.25	-	0.08	1.72	21.72
2009	4.27	0.78	0.16	5.21	6.35	0.70	7.18	0.01	0.08	1.81	21.34
2010	4.27	0.76	0.17	5.20	6.62	0.75	7.25	0.01	0.07	2.00	21.90
2011	4.24	0.71	0.15	5.10	6.56	0.73	7.23	0.01	0.07	2.02	21.72

(1) These are average rates and are stated in dollars and cents.

Source: Current and prior years' financial statements Multnomah County Division of Assessment and Taxation

MULTNOMAH COUNTY, OREGON Principal Taxpayers December 31, 2010 and December 31, 2001 (dollar amounts expressed in thousands)

Tax \$ 9,929 6,352	Real PropertyAssessedValuation (1)\$ 474,287	Rank	Percentage of Total Assessed Valuation
\$ 9,929		Rank	Valuation
+ ,,,=,	\$ 474,287		
6 252		1	0.85 %
0,552	395,740	2	0.71
5,406	338,520	3	0.60
5,076	315,637	4	0.56
4,937	236,682	5	0.42
3,516	217,505	6	0.39
3,479	181,524	7	0.32
2,810	175,714	8	0.31
3,666	168,334	9	0.30
2,682	165,440	10	0.30
\$ 47,853	\$ 2,669,383		4.77 %
	5,076 4,937 3,516 3,479 2,810 3,666 2,682	5,076 315,637 4,937 236,682 3,516 217,505 3,479 181,524 2,810 175,714 3,666 168,334 2,682 165,440	$\begin{array}{c ccccccccccccccccccccccccccccccccccc$

		December 31, 2001						
Taxpayer	Tax	Real Property Assessed Valuation (1)	Rank	Percentage of Total Assessed Valuation				
QWEST Communications	N/A	\$ 424,689	1	1.02 %				
Portland General Electric	N/A	322,106	2	0.77				
Fujitsu Microelectronics Inc.	N/A	314,477	3	0.75				
Pacificorp (PP&L)	N/A	245,345	4	0.59				
Wacker Siltronic Corp	N/A	219,400	5	0.53				
Alaska Airlines	N/A	178,411	6	0.43				
Boeing Co	N/A	177,583	7	0.43				
United Airlines	N/A	144,243	8	0.35				
Northwest Natural Gas Co	N/A	142,913	9	0.34				
I C X Corporation	N/A	131,200	10	0.31				
		\$ 2,300,367		5.51 %				

(1) Assessed valuation based on the valuation of property for tax collection years 2010-11 and 2001-02 respectively. Note: Tax amounts not available for year ended December 31, 2001

MULTNOMAH COUNTY, OREGON Ratios of Outstanding Debt by Type Last Ten Fiscal Years (dollar amounts expressed in thousands, except per capita)

		00.00	nmental Activ	rities				
Fiscal Year	General Obligation Bonds	Capitalized Lease Obligations	Full Faith and Credit Bonds	Revenue Bonds	Loans Payable	Total Primary Government	Percentage of Personal Income (1)	Per Capita
2002	\$ 96,535	\$ 46,613	\$ 272,833	\$ 8,335	\$ 797	\$ 425,113	1.81 %	\$ 634
2003	91,610	41,501	276,763	7,890	718	418,482	1.75	617
2004	86,445	28,596	270,203	7,425	634	393,303	1.60	573
2005	81,025	27,971	266,063	6,935	542	382,536	1.53	552
2006	75,340	19,444	256,833	6,420	449	358,486	1.32	511
2007	69,380	16,620	246,413	5,880	362	338,655	1.19	477
2008	63,125	13,604	234,688	5,320	242	316,979	1.08	442
2009	56,570	10,757	222,988	3,240	623	294,178	1.00	406
2010	45,175	1,020	219,018	2,845	2,132	270,190	0.92	367
2011	38,620	1,719	217,158	2,430	3,414	263,341	0.89	357

Note: 2010 and 2011 percentages calculated using 2009 personal income data, which is the most recent available. (1) See population and personal income data on page 163

Source: Multnomah County Division of Assessment & Taxation

Source: Current and prior year financial statements and US Departement of Commerce-Bureau of Economic Anaysis

MULTNOMAH COUNTY, OREGON Ratios of General Bonded Debt Outstanding Last Ten Fiscal Years (dollar amounts expressed in thousands, except per capita)

Fiscal Year	Ol	General Digation Bonds	Res R	Less: mounts stricted to epaying rincipal	 Total		entago rsona ome (ıl	Act	rcenta ual Ta Value operty	xable of	Per pita (2)
2002	\$	96,535	\$	(9,484)	\$ 87,051	(0.37	%		0.21	%	\$ 130
2003		91,610		(10,335)	81,275	(0.34			0.19		120
2004		86,445		(8,716)	77,729	(0.32			0.18		113
2005		81,025		(7,557)	73,468	(0.29			0.16		106
2006		75,340		(7,993)	67,347	(0.25			0.15		96
2007		69,380		(8,433)	60,947	(0.22			0.13		86
2008		63,125		(8,569)	54,556	(0.18			0.11		76
2009		56,570		(7,643)	48,927	(0.17			0.09		68
2010		45,175		(7,611)	37,564	(0.13			0.07		51
2011		38,620		(7,454)	31,166	(0.11			0.06		42

Note: 2010 and 2011 percentages calculated using 2009 personal income data, which is the most recent available.

(1) See taxable assessed value schedule on page 153

(2) See population and personal income data on page 163

MULTNOMAH COUNTY, OREGON Pledged-Revenue Coverage Last Ten Fiscal Years (dollar amounts expressed in thousands)

				Loga			ie Bonds	5				
Fiscal	Char	ges		Less: Net erating Available			Debt S	Service				
Year	for Ser	vices	Expe	enses	Rev	/enue	Pri	ncipal	Int	erest	Cover	age
2002	\$	420	\$	5	\$	415	\$	165	\$	389	0.75	%
2003		2,389		7		2,382		445		376	2.90	
2004		464		5		459		465		357	0.56	
2005		450		247		203		490		336	0.25	
2006		1,152		5		1,147		515		315	1.38	
2007		335		12		323		540		292	0.39	
2008		80		-		80		560		268	0.10	
2009		33		8		25		2,080		208	0.01	
2010		35		-		35		395		152	0.06	
2011		36		5		31		415		133	0.06	

Note: Details regarding the County's outstanding debt can be found in the notes to the financial statements. Operating expenses do not include interest, depreciation or amortization expenses.

Source: Current Prior year financial statements, Multnomah County division of Assessment and Taxation, Center for Population Research and Census at Portland State University and US Department of Commerce-Bureau of Economic Analysis

Source: Current and prior year financial statements

MULTNOMAH COUNTY, OREGON Legal Debt Margin Information Last Ten Fiscal Years (dollar amounts expressed in thousands) (unaudited)

ORS 287A.100 provides a debt limit on general obligation bonds of 2% of the real market value of all taxable property within the County's boundaries. This became effective January 1, 2008 superseding ORS 287.054.

	2011	2010	2009	2008	2007
Real market value	\$ 101,559,353	\$ 105,010,710	\$ 107,381,958	\$ 100,302,763	\$ 87,070,081
Debt limit rate	2.00%	2.00%	2.00%	2.00%	2.00%
Debt limit	2,031,187	2,100,214	2,147,639	2,006,055	1,741,402
Less bonded debt at June 30	38,620	45,175	56,570	63,125	69,380
Legal debt margin	\$ 1,992,567	\$ 2,055,039	\$ 2,091,069	\$ 1,942,930	\$ 1,672,022
Total net debt applicable to the limit as a percentage of debt limit.	1.90%	2.15%	2.63%	3.15%	3.98%

ORS 287A.105 provides a debt limit on full faith and credit bonds of 1% of the real market value of all taxable property within the County's boundaries. This became effective January 1, 2008 superseding ORS 287.053.

Real market value Debt limit rate Debt limit	\$ 101,559,353 1.00% 1,015,594	\$ 105,010,710 1.00% 1,050,107	\$ 107,381,958 1.00% 1,073,820	\$ 100,302,763 <u>1.00%</u> 1,003,028		081 \$ 78,109,995 00% 1.00% 701 781,100	\$ 70,457,625 1.00% 704,576	\$ 66,491,001 1.00% 664,910	\$ 63,391,339 1.00% 633,913	\$ 61,345,077 <u>1.00%</u> 613,451
Less bonded debt at June 30 Legal debt margin	1,015,594 217,158 \$ 798,436	1,050,107 219,018 \$ 831,089	1,073,820 222,988 \$ 850,832	234,688 \$ 768,340	24	,101 781,100 ,413 256,833 ,288 \$ 524,267	266,063 \$ 438,513	\$ 394,707	\$ 357,150	\$ 340,618
Total net debt applicable to the limit as a percentage of debt limit.	21.38%	20.86%	20.77%	23.40%	28.309	32.88%	37.76%	40.64%	43.66%	44.48%

2006

78,109,995

1,562,200

1,486,860

4.82%

2.00%

75,340

\$

¢

2005

70,457,625

1,409,153

1,328,128

5.75%

2.00%

81,025

\$

\$

2004

\$ 66,491,001

6.50%

\$

2.00%

86,445

1,329,820

1,243,375

2003

63,391,339

1,267,827

1,176,217

7.23%

2.00%

91,610

\$

S

2002

\$ 61,345,077

7.87%

\$

2.00%

1,226,902

1,130,367

96,535

ORS 238.694 provides a debt limit on revenue bonds to finance pension liabilities of 5% of the real market value of all taxable property within the County's boundaries.

Real market value Debt limit rate Debt limit Less bonded debt at June 30 Legal debt margin	\$ 101,559,353 5.00% 5,077,968 142,223 \$ 4,935,745	\$ 105,010,710 5.00% 5,250,536 151,373 \$ 5,099,163	\$ 107,381,958 5.00% 5,369,098 159,113 \$ 5,209,985	\$ 100,302,763 5.00% 5,015,138 165,583 \$ 4,849,555	\$ 87,070,081 5.00% 4,353,504 170,908 4,182,596	\$ 78,109,995 5.00% 3,905,500 175,203 \$ 3,730,297	\$ 70,457,625 5.00% 3,522,881 178,568 \$ 3,344,313	\$ 66,491,001 5.00% 3,324,550 181,103 \$ 3,143,447	\$ 63,391,339 5.00% 3,169,567 182,893 \$ 2,986,674	\$ 61,345,077 5.00% 3,067,254 184,018 \$ 2,883,236
Total net debt applicable to the limit as a percentage of debt limit.	2.80%	2.88%	2.96%	3.30%	3.93%	4.49%	5.07%	5.45%	5.77%	6.00%

Source: Current and prior years' financial statements, Multnomah County Division of Assessment and Taxation

MULTNOMAH COUNTY, OREGON Computation of Direct and Overlapping Debt June 30, 2011 (dollar amounts expressed in thousands) (unaudited)

Overlapping District (1)	Gross (2) Property-tax Backed Debt	Net (3) Property-tax Backed Debt	Percent (4) Overlapping	Total Direct and Overlapping
City of Fairview	\$ 485	\$ -	100.00 %	\$ -
City of Gresham	63,847	21,824	100.00	21,824
City of Lake Oswego	113,580	18,580	5.46	1.014
City of Milwaukie	4,195	-	0.73	-
City of Portland	709,648	142,065	99.64	141,551
City of Troutdale	15,185	15,185	100.00	15,185
Metro	209,140	158,020	50.96	80,533
Port of Portland	70,416	-	47.05	-
Tri-Metropolitan Transport District	9,800	9,800	51.18	5,016
Clackamas County ESD	26,075	-	0.06	-
Multnomah ESD	35,560	-	98.23	-
Northwest Regional ESD	6,180	-	0.57	-
Multnomah County SD 1 (Portland)	476,917	476,917	99.37	473,894
Multnomah County SD 3 (Parkrose)	2,885	2,885	100.00	2,885
Multnomah County SD 7 (Reynolds)	150,970	150,970	100.00	150,970
Multnomah County SD 10J (Gresham-Barlow)	99,825	99,825	84.54	84,393
Multnomah County SD 28J (Centennial)	31,788	31,788	93.45	29,706
Multnomah County SD 39 (Corbett)	2,250	2,250	100.00	2,250
Multnomah County SD 40 (David Douglas)	64,670	64,670	100.00	64,670
Multnomah County SD 51J (Riverdale)	28,833	28,833	95.45	27,522
Mt Hood Community College	71,286	22,615	83.17	18,809
Portland Community College	385,255	199,390	47.92	95,538
Clackamas County SD 7J (Lake Oswego)	114,094	114,094	0.32	370
Columbia County SD 1J (Scappoose)	32,825	32,825	19.49	6,398
Washington County SD 48J (Beaverton)	539,485	539,485	0.47	2,542
Washington County SD 1J (Hillsboro)	341,403	341,403	0.00	13
Clackamas County RFPD #1	23,410	3,500	0.11	4
Sauvie Island RFPD 30	110	110	95.87	105
Sunrise Water Authority	250	250	100.00	250
Tualatin Valley Fire & Rescue Dist	65,865	49,865	1.71	853
East Multnomah Soil & Water Conservation	870	870	100.00	870
Lusted Water District	895	895	100.00	895
Multnomah County Drainage Dist No 1	3,710	140	100.00	140
Subtotal, overlapping debt	3,701,707	2,529,054		\$ 1,228,200
Multnomah County direct debt	297,303	104,660	100.00	104,660
Total direct and overlapping debt				\$ 1,332,860

(1) The overlapping debt calculation was performed by Municipal Debt Advisory Commission as of June 30, 2011

(2) Gross Property-tax Backed Debt includes all General Obligation (GO) bonds and Full Faith & Credit bonds.

(3) Net Property-tax Backed Debt is Gross Property-tax Backed Debt less Self-supporting Unlimited Tax GO and less Selfsupporting Full Faith & Credit debt.

(4) Percent overlapping equals the RMV of the overlapping area of the overlapping district divided by the RMV of the County.

Source: Municipal Debt Advisory Commission, Oregon State Treasury

MULTNOMAH COUNTY, OREGON
Demographic and Economic Statistics
Last Ten Calendar Years

Year	Population (1)	Personal Income (2) Per Capita Population (1) (thousands) Income (2)			-	PMSA* Unemployment Rate (3)		
2002	670,250	\$	23,499,244	\$	34,741	7.8 %	ó	
2003	677,850		23,890,048		35,208	8.3		
2004	685,950		24,484,971		36,452	7.0		
2005	692,825		25,011,925		37,119	5.8		
2006	701,545		27,043,127		39,610	5.0		
2007	710,025		28,234,192		40,505	4.8		
2008	717,880		29,654,879		41,619	6.0		
2009	724,680		29,430,654		40,490	10.8		
2010	736,785	(1)	N/A		N/A	10.6		
2011	736,785	(4)	N/A		N/A	9.2	(5)	

N/A: Data was not available for this calendar year. (1) Population Research Center, PSU

(2) US BEA, Dept of Commerce, Bureau of Economic Analysis(3) OLMIS, Oregom Labor Market Information System

(4) Population data for July 1, 2011 is not available at this time.

(5) As of June 30, 2011

* Portland Metropolitan Statistical Area

Source: US Department of Commerce-Bureau of Economic Analysis, US Department of Labor-Bureau of Labor Statistics

MULTNOMAH COUNTY, OREGON Principal Employers Current Year and Nine Years Ago

Employer	Employees	Rank	Percentage of Total PMSA* Employment
State of Oregon	22,600	1	1.90 %
U.S. Government	17,500	2	1.47
Intel Corporation	15.636	3	1.31
Providence Health System	14,089	4	1.18
Oregon Health and Science University	13,636	5	1.14
Fred Meyer Stores	9,858	6	0.83
Legacy Health System	9,732	7	0.82
Kaiser Foundation Health Plan	9,039	8	0.76
City of Portland	8,876	9	0.74
Nike, Inc.	7,000	10	0.59
	127,966		10.74 %

	2001-2002	
Employees	Rank	Percentage of Total PMSA* Employment
18,700	1	1.71 %
15,000	2	1.37
12,800	3	1.17
11,000	4	1.01
10,744	5	0.98
8,656	6	0.79
8,302	7	0.76
7,158	8	0.65
6,883	9	0.63
6,725	10	0.61
105,968		9.68 %
	18,700 15,000 12,800 11,000 10,744 8,656 8,302 7,158 6,883 6,725	$\begin{array}{c ccccccccccccccccccccccccccccccccccc$

* Portland Metropolitan Statistical Area (1) As of June 30, 2011

Source: State of Oregon Employment Department, Portland Business Journal and Chamber of Commerce

(This page intentionally left blank.)

MULTNOMAH COUNTY, OREGON Full Time Equivalent County Employees by Function/Program and Bargaining Unit Last Ten Fiscal Years

	2011	2010	2009	2008		2007	2006	2005	2004	2003	2002
Function/Program					-						
Governmental activities:											
General government	637.0	613.5	622.5	614.5		603.5	665.5	676.0	695.0	657.5	658.5
Health services	966.5	916.0	914.0	874.5		864.5	841.5	802.5	832.5	892.5	884.5
Social services	650.0	661.5	677.0	621.0		582.5	573.0	596.0	538.5	565.5	754.0
Public safety and justice	1,476.0	1,503.5	1,531.0	1,561.5		1,538.5	1,559.0	1,585.0	1,584.5	1,596.0	1,740.5
Community services	62.5	61.0	60.5	69.5		75.0	81.0	73.0	73.0	72.0	96.0
Library	480.0	477.0	467.5	440.5		423.0	411.0	413.5	487.5	465.5	462.0
Roads and bridges	146.0	138.0	143.0	149.0		150.0	139.0	159.5	164.0	176.0	184.0
Total governmental activities	4,418.0	4,370.5	4,415.5	4,330.5	-	4,237.0	4,270.0	4,305.5	4,375.0	4,425.0	4,779.5
Business-type activities:											
Behavioral Health	6.0	6.0	7.0	8.0		7.0	11.0	17.0	45.5	34.5	38.0
Total business-type activities	6.0	6.0	7.0	8.0	-	7.0	11.0	17.0	45.5	34.5	38.0
Total primary government budgeted FTE	4,424.0	4,376.5	4,422.5	4,338.5	=	4,244.0	4,281.0	4,322.5	4,420.5	4,459.5	4,817.5
MULTNOMAH COUNTY EMPLOYEES											
Management and exempt	764	716	716	704		659	668	669	654	668	735
Bargaining units:					-						
General employees (Local 88)	2,771	2,740	2,724	2,664		2,602	2,623	2,648	2,785	2,792	3,012
Electricians (Local 48)	19	18	19	18		19	17	21	21	22	22
Operating engineers (Local 701)	13	13	13	10		11	12	14	13	12	13
Paint makers (Local 1094)	1	1	2	2		2	2	2	2	3	3
Corrections (Teamsters 223)	411	420	429	437		432	449	450	454	467	497
Deputy sheriffs association	87	92	88	88		91	98	96	97	93	89
Oregon nurses association	199	216	220	221		228	238	239	256	269	263
Juvenile group workers (Local 86)	52	52	56	59		60	58	56	58	65	69
Prosecuting attorneys association	68	78	81	88		83	85	86	86	79	85
Parole and Probation Officers	121	123	131	134		133	133	133	0	0	0
Total bargaining units	3,742	3,753	3,763	3,721	-	3,661	3,715	3,745	3,772	3,802	4,053
Temporary County employees	128	100	72	103		114	91	109	92	100	481
Total actual County employees	4,634	4,569	4,551	4,528	_	4,434	4,474	4,523	4,518	4,570	5,269

N/A: Data was not available for this fiscal year.

MULTNOMAH COUNTY, OREGON **Operating Indicators by Function/Program** Last Ten Fiscal Years

FUNCTION/PROGRAM	2011	2010	2009		2008	2007	2006	2005	2004	2003	2002
Governmental Activities:											
General Government											
Number of property tax accounts - residential	242,210	241,771	240,212	-	234,567	225,597	225,445	224,367	219,682	218,911	217,041
Number of property tax accounts - personal	62,125	63,075	63,086		63,279	64,126	58,082	63,497	62,171	60,999	60,140
Number of property tax accounts - commercial	34,063	34,161	34,226		34,210	34,152	34,199	33,173	33,182	33,410	33,683
Number of marriage licenses issued	6,201	6,276	6,257		6,383	6,542	6,203	9,037	6,297	5,878	6,270
Health Services											
Total clinic visits	362,546	384,762	358,692	-	330,105	312,661	301,263	277,736	288,201	348,619	340,639
County residents who rate their health good or better	85%	90%	89%		89%	87%	86%	85%	82%	84%	869
Environmental health inspections	13,371	12,572	11,873		11,672	10,130	9,126	9,039	9,978	9,204	10,245
Women, infants, and children (WIC) served in the WIC program	32,107	31,542	31,179		30,850	30,339	30,672	31,144	31,471	24,810	25,158
Flu vaccinations at health clinics	20,982	15,597	13,140		9,600	6,148	5,084	3,283	3,629	3,666	2,640
Social Services											
Households that have received assistance with energy bills	17,383	19,292	22,129	-	14,606	13,676	12,482	12,450	10,868	11,787	15,81
Clients with developmental disabilities served	4,336	4,465	4,270		3,950	3,780	3,613	3,477	3,417	3,300	3,33
Senior and physically disabled clients served	39,136	37,470	N/A		N/A	N/A	44,664	45,241	41,454	44,055	47,67
Alcohol and drug treatment clients / episodes (e)	N/A	6,824	4,617		10,503	10,829	9,391	8,478	8,284	7,508	22,38
Early childhood mental health clients	4,025	4,511	4,869		4,726	7,700	7,737	7,708	7,899	7,053	7,226
Families served in early childhood programs	505	615	693		718	768	887	848	687	956	1,004
Students enrolled in extended day school activities	19,127	17,669	14,773		15,041	17,052	16,315	14,384	9,721	3,863	3,798
Public Safety and Justice											
Sheriff											
Responses to calls for services	40,655	40,835	36,848		N/A	41,601	43,327	41,260	35,500	36,972	36,063
Number of arrests (parts 1, 2 and 3 crimes)	2,776	2,850	3,037		2,938	2,708	3,204	3,548	3,383	3,714	3,165
Corrections											
Number of inmates booked	36,557	38,634	32,992		35,533	37,113	38,726	37,577	36,260	35,532	37,658
Average daily jail population	1,187	1,274	1,378		1,559	1,641	1,612	1,577	1,654	1,682	1,87
Average length of jail stay in days	13	13	17		18	18	17	17	18	19	20
Inmates held for court at Courthouse	17,536	16,748	10,898		11,737	11,632	13,905	12,506	14,144	13,545	13,55
Juvenile											
Youth admitted to detention center	1,638	1,758	2,112		2,021	1,992	2,161	2,161	2,207	2,357	2,61
Average length of stay in days in youth detention center	8.7	7.8	7.9		8.3	11.7	9.0	9.0	10.0	10.3	11
Community service hours completed	3,277	4,353	6,521		6,623	10,894	5,531	5,531	6,733	7,672	10,11
Average number of youth on probation per month (continued)	378	478	567		533	523	582	582	573	606	704

N/A: Data was not available for this fiscal year. Sources: Multnomah County Departments, Service Efforts and Accomplishments Social and Health Services, Service Efforts and

Accomplishments Public Safety, Current and prior year financial statements

(e) Prior to 2003, number of Alcohol and Drug Treatment episodes reported

MULTNOMAH COUNTY, OREGON Operating Indicators by Function/Program

Last Ten Fiscal Years

FUNCTION/PROGRAM	2011	2010	2009	2008	2007	2006	2005	2004	2003	2002
Public Safety and Justice (continued)										
Adult										
Community service hours completed	101,392	141,732	123,442	82,429	80,131	84,818	91,886	109,349	122,391	127,439
Adults participating in educational classes	710	705	639	588	481	584	630	554	596	567
Clients receiving GED's	78	79	60	38	62	67	99	50	73	95
Average no. adults on probation & post-prison supervision/month	8,278	7,896	8,793	9,261	9,619	9,763	9,118	9,347	9,171	9,042
District Attorney										
Cases of adult criminal activity prosecuted	24,241	25,932	27,149	27,377	21,415	22,563	21,936	22,008	22,530	20,436
Juvenile delinquency cases prosecuted	476	651	869	1,064	817	946	944	1,013	947	1,127
Hours of Community Court community service completed	13,869	17,552	17,004	16,742	15,477	16,984	18,123	4,668	8,464	11,403
Community Services										
Number of registered voters	409,872	407,541	426,567	380,298	380,298	430,693	430,693	363,589	363,843	383,915
Number of votes cast in last general election (a)	284,104	367,540	367,540	262,628	262,628	365,530	365,530	245,238	245,238	300,065
Percent of registered voters who voted in last general election	70%	86%	86%	69%	69%	85%	85%	*67%	67%	*82%
Animal Control - Total Intake - Dogs and Cats	8,606	8,320	8,096	8,886	9,879	9,808	9,597	8,939	8,448	7,739
Library										
New library cards issued annually	73,566	71,809	74,677	71,843	67,379	69,973	74,805	76,161	73,012	70,219
Books circulated	23,939,091	22,715,292	21,513,255	20,394,496	19,900,816	19,589,530	19,462,344	18,762,556	17,854,110	16,133,945
Borrowers who used their cards in last three years	436,949	425,749	421,199	440,311	431,429	455,296	474,292	465,223	436,104	509,949
Library satisfaction (b)	91.5%	90.1%	90.4%	91.3%	92.4%	92.5%	92.5%	86.5%	96.8%	96.1%
Web site visits/hits (c)	N/A	7,858,192	6,810,872	6,695,693	6,647,087	6,410,053	111,433,518	93,764,392	66,650,158	44,568,574
External website & catalog visits	7,158,805	6,710,594	5,709,967	5,366,879	5,313,210	N/A	N/A	N/A	N/A	N/A
Business-type activities:										
Dunthorpe-Riverdale Service Districts										
Sewage disposal - number of accounts	592	591	590	583	582	579	578	578	575	570
Mid County Service District										
Lighting - number of accounts	7,985	7,987	7,885	7,800	7,391	7,392	7,373	7,127	7,106	7,140

Sources: Multnomah County Departments, Service Efforts and Accomplishments Social and Health Services, Service Efforts and Accomplishments Public Safety, Current and prior year financial statements (a) Community Service general elections are held in November on even years.

(b) Library satisfaction is % found library materials of interest starting in fiscal year 2004. Library satisfaction is from countywide citizen survey prior to fiscal year 2004.

(c) Website visits starting in fiscal year 2006, website hits in fiscal year 2005 and prior.

MULTNOMAH COUNTY, OREGON Capital Asset and Infrastructure Statistics by Function/Program Last Ten Fiscal Years

FUNCTION/PROGRAM Governmental Activities: General Government Buildings owned	2011	2010	2009	2008		2007	2006	2005	2004	2003	2002
General Government											
	78	74	79	79		83	84	87	88	86	86
Buildings leased	54	51	52	53		59	59	59	62	67	71
Automobiles	310	316	325	328		301	311	302	311	322	339
Vehicles (excluding automobiles)	253	263	298	300		292	295	292	300	272	289
Heavy equipment	100	93	122	141		132	136	135	139	140	138
Health Services											
Health & dental centers	7	7	7	7		7	7	7	7	7	7
School based health centers	14	14	13	13		13	13	14	14	14	13
Social Services											
Aging & Disability offices	5	5	7	7		7	7	9	9	11	13
Public Safety and Justice											
Sheriff											
Vehicular patrol units	65	66	50	45		47	43	48	44	35	36
Number of employees (sworn and civilian)	763	785	786	786		798	794	814	847	835	896
River Patrol offices	3	3	3	3		3	3	3	3	3	3
	-	-	-	-		-	-	-	-	-	-
Corrections Jails:											
Facilities	2	2	2	2		3	2	4	4	3	F
Population	2 1,310	2 1,367	3 1,539	3 1,633		3 1,690	3 1,690	1,537	4 1,651	1,531	5 1,775
*	1,310	1,307	1,539	1,035		1,090	1,090	1,557	1,051	1,531	1,775
Community Justice											
Adult probation & parole offices	7	6	6	6		6	6	6	6	7	8
Adult housing program offices	4	4	4	4		4	4	5	5	5	6
Juvenile counseling offices	4	4	4	4		4	4	4	5	6	6
Library											
Regional	2	2	2	2		2	2	2	2	2	2
Neighborhood	11	11	11	11		11	11	11	11	10	10
Leased	6	6	4	4		4	4	4	4	4	4
Roads & Bridges											
Miles of streets maintained by County:											
Paved	270	270	271	271		273	273	326	326	326	365
Unpaved	24	24	24	24		24	24	24	24	24	11
Bridges:											
Major	6	6	6	6		6	6	6	6	6	6
Minor	19	19	19	18		18	18	23	23	23	23
Business-type activities:											
Mid County					_						
Street lighting - lights and poles	4,507	4,499	4,525	4,484		4,439	4,400	4,219	3,974	3,710	3,837
Dunthorpe-Riverdale											
Pump stations	1	1	1	1		1	1	1	1	1	1
Miles of sewer (approximate)	15	15	15	15		15	15	15	15	15	15
inites of server (upproximate)	15	15	15	15		15	15	15	15	15	15

Sources: Multnomah County Departments N/A = not available

AUDIT COMMENTS AND FEDERAL GRANT PROGRAMS SECTION

AUDIT COMMENTS

 Report of Independent Certified Public Accountants on the County's Compliance and on Internal Control Over Financial Reporting Based on an Audit of Basic Financial Statements Performed in Accordance with Oregon Auditing Standards

FEDERAL GRANT PROGRAMS

- Report of Independent Certified Public Accountants on Internal Control Over Financial Reporting and on Compliance and Other Matters Based on an Audit of Financial Statements Performed in Accordance with *Government Auditing Standards*
- Report of Independent Certified Public Accountants on the County's Compliance With Requirements That Could Have a Direct and Material Effect on Each Major Program and on Internal Control Over Compliance in Accordance with OMB Circular A-133
- Schedule of Expenditures of Federal Awards
- Notes to Schedule of Expenditures of Federal Awards
- Schedule of Findings and Questioned Costs
- Management's Views and Corrective Action Plan to Current Year Audit Findings and Questioned
 Costs
- Summary Schedule of Prior Year Audit Findings and Questioned Costs

MOSS-ADAMS LLP

REPORT OF INDEPENDENT AUDITORS ON COMPLIANCE AND ON INTERNAL CONTROL OVER FINANCIAL REPORTING BASED ON AN AUDIT OF FINANCIAL STATEMENTS PERFORMED IN ACCORDANCE WITH OREGON MINIMUM AUDIT STANDARDS

Board of Commissioners Multnomah County, Oregon

We have audited the basic financial statements of Multnomah County ("the County") as of and for the year ended June 30, 2011 and have issued our report thereon dated November 22, 2011. We conducted our audit in accordance with auditing standards generally accepted in the United States of America and the provisions of the Minimum Standards for Audits of Oregon Municipal Corporations, prescribed by the Secretary of State. Those standards require that we plan and perform the audit to obtain reasonable assurance about whether the basic financial statements are free of material misstatement.

Compliance

As part of obtaining reasonable assurance about whether the County's basic financial statements are free of material misstatement, we performed tests of its compliance with certain provisions of laws, regulations, contracts, grants, including provisions of Oregon Revised Statutes as specified in Oregon Administrative Rules OAR 162-10-000 to 162-10-330, as set forth below, noncompliance with which could have a direct and material effect on the determination of financial statement amounts:

- The use of approved depositories to secure the deposit of public funds.
- The requirements relating to debt.
- The requirements relating to the preparation, adoption and execution of the annual budgets for fiscal years 2011 and 2012.
- The requirements relating to insurance and fidelity bond coverage.
- The appropriate laws, rules and regulations pertaining to programs funded wholly or partially by other governmental agencies.
- The requirements pertaining to the use of revenue from taxes on motor vehicle use fuel funds.
- The statutory requirements pertaining to the investment of public funds.
- The requirements pertaining to the awarding of public contracts and the construction of public improvements.

However, providing an opinion on compliance with those provisions was not an objective of our audit and, accordingly, we do not express such an opinion. The results of our test disclosed one instance of noncompliance that is required to be reported under Minimum Standards for Audits of Oregon Municipal Corporations, prescribed by the Secretary of State. The County experienced a budgetary over-expenditure in the Risk Management Fund which is disclosed in the notes to the financial statements.



WWW.MOSSADAMS.COM

WWW.MOSSADAMS.COM

MOSS-ADAMS LLP

Internal Control Over Financial Reporting

In planning and performing our audit, we considered the County's internal control over financial reporting as a basis for designing our auditing procedures for the purpose of expressing our opinion on the financial statements, but not for the purpose of expressing an opinion on the effectiveness of the County's internal control over financial reporting. Accordingly, we do not express an opinion on the effectiveness of the County's internal control over financial reporting.

A *deficiency in internal control* exists when the design or operation of a control does not allow management or employees, in the normal course of performing their assigned functions, to prevent, or detect and correct misstatements on a timely basis. A *material weakness* is a deficiency, or combination of deficiencies, in internal control such that there is a reasonable possibility that a material misstatement of the entity's financial statements will not be prevented, or detected and corrected on a timely basis.

Our consideration of internal control over financial reporting was for the limited purpose described in the first paragraph of this section and was not designed to identify all deficiencies in internal control over financial reporting that might be deficiencies, significant deficiencies or material weaknesses. We did not identify any deficiencies in internal control over financial reporting that we consider to be material weaknesses, as defined above.

This report is intended solely for the information of the County Commissioners, management, and federal and state awarding agencies and pass-through entities and is not intended to be and should not be used by anyone other than those specified parties.

James C. Layanotta

For Moss Adams LLP Eugene, Oregon November 22, 2011

MOSS ADAMS LLP Certified Public Accountants | Business Consultants

REPORT OF INDEPENDENT AUDITORS ON INTERNAL CONTROL OVER FINANCIAL REPORTING AND ON COMPLIANCE AND OTHER MATTERS BASED ON AN AUDIT OF FINANCIAL STATEMENTS PERFORMED IN ACCORDANCE WITH GOVERNMENT AUDITING STANDARDS

The Board of County Commissioners Multnomah County, Oregon

We have audited the financial statements of the governmental activities, the business-type activities, each major fund, the aggregate remaining fund information, and the respective budgetary comparisons for the General Fund, the Federal, State Program Fund, and the Library Fund of Multnomah County, Oregon (the County) as of and for the year ended June 30, 2011, which collectively comprise the County's basic financial statements and have issued our report thereon dated November 22, 2011. Our report includes a reference to other auditors. We conducted our audit in accordance with auditing standards generally accepted in the United States of America and the standards applicable to financial audits contained in *Government Auditing Standards*, issued by the Comptroller General of the United States. Other auditors audited the financial statements of The Library Foundation, a discretely presented component unit, as described in our report of the County's financial statements. The financial statements of The Library Foundation were not audited in accordance with *Government Auditing Standards*.

INTERNAL CONTROL OVER FINANCIAL REPORTING

Management of Multnomah County is responsible for establishing and maintaining effective internal control over financial reporting. In planning and performing our audit, we considered the County's internal control over financial reporting as a basis for designing our auditing procedures for the purpose of expressing our opinion on the financial statements, but not for the purpose of expressing an opinion on the effectiveness of the County's internal control over financial reporting. Accordingly, we do not express an opinion on the effectiveness of the County's internal control over financial reporting.

A *deficiency in internal control* exists when the design or operation of a control does not allow management or employees, in the normal course of performing their assigned functions, to prevent, or detect and correct misstatements on a timely basis. A *material weakness* is a deficiency, or combination of deficiencies, in internal control such that there is a reasonable possibility that a material misstatement of the entity's financial statements will not be prevented, or detected and corrected on a timely basis.

Our consideration of internal control over financial reporting was for the limited purpose described in the first paragraph of this section and was not designed to identify all deficiencies in internal control over financial reporting that might be deficiencies, significant deficiencies or material weaknesses. We did not identify any deficiencies in internal control over financial reporting that weaknesses, as defined above.

WWW.MOSSADAMS.COM

WWW.MOSSADAMS.COM

MOSS-ADAMS LLP

COMPLIANCE AND OTHER MATTERS

As part of obtaining reasonable assurance about whether the County's financial statements are free of material misstatement, we performed tests of its compliance with certain provisions of laws, regulations, contracts, and grant agreements, noncompliance with which could have a direct and material effect on the determination of financial statement amounts. However, providing an opinion on compliance with those provisions was not an objective of our audit, and accordingly, we do not express such an opinion. The results of our tests disclosed no instances of noncompliance or other matters that are required to be reported under *Government Auditing Standards*.

This report is intended solely for the information and use of the audit committee, management, others within the entity, Board of County Commissioners, the Secretary of State, Divisions of Audits, of the State of Oregon, federal awarding agencies, and pass-through entities and is not intended to be and should not be used by anyone other than these specified parties.

Most Adams, LLP

Eugene, Oregon November 22, 2011

WWW.MOSSADAMS.COM



REPORT OF INDEPENDENT AUDITORS ON COMPLIANCE WITH REQUIREMENTS THAT COULD HAVE A DIRECT AND MATERIAL EFFECT ON EACH MAJOR PROGRAM AND ON INTERNAL CONTROL OVER COMPLIANCE IN ACCORDANCE WITH OMB CIRCULAR A-133

The Board of County Commissioners Multnomah County, Oregon

COMPLIANCE

We have audited the Multnomah County's (the County) compliance with the types of compliance requirements described in the *OMB Circular A-133 Compliance Supplement* that could have a direct and material effect on each of the County's major federal programs for the year ended June 30, 2011. The County's major federal programs are identified in the summary of auditor's results section of the accompanying schedule of findings and questioned costs. Compliance with the requirements of laws, regulations, contracts, and grants applicable to each of its major federal programs is the responsibility of the County's management. Our responsibility is to express an opinion on the County's compliance based on our audit.

We conducted our audit of compliance in accordance with auditing standards generally accepted in the United States of America; the standards applicable to financial audits contained in *Government Auditing Standards*, issued by the Comptroller General of the United States; and OMB Circular A-133, *Audits of States, Local Governments, and Non-Profit Organizations*. Those standards and OMB Circular A-133 require that we plan and perform the audit to obtain reasonable assurance about whether noncompliance with the types of compliance requirements referred to above that could have a direct and material effect on a major federal program occurred. An audit includes examining, on a test basis, evidence about the County's compliance with those requirements and performing such other procedures as we considered necessary in the circumstances. We believe that our audit provides a reasonable basis for our opinion. Our audit does not provide a legal determination of the County's compliance with those requirements.

In our opinion, the County complied, in all material respects, with the compliance requirements referred to above that could have a direct and material effect on each of its major federal programs for the year ended June 30, 2011.

INTERNAL CONTROL OVER COMPLIANCE

Management of the County is responsible for establishing and maintaining effective internal control over compliance with the requirements of laws, regulations, contracts, and grants applicable to federal programs. In planning and performing our audit, we considered the County's internal control over compliance with the requirements that could have a direct and material effect on a major federal program to determine the auditing procedures for the purpose of expressing our opinion on compliance and to test and report on internal control over compliance in accordance with OMB Circular A-133, but not for the purpose of expressing an opinion on the effectiveness of internal control over compliance. Accordingly, we do not express an opinion on the effectiveness of the County's internal control over compliance.



WWW.MOSSADAMS.COM

MOSS-ADAMS LLP

A *deficiency in internal control over compliance* exists when the design or operation of a control over compliance does not allow management or employees, in the normal course of performing their assigned functions, to prevent, or detect and correct, noncompliance with a type of compliance requirement of a federal program on a timely basis. A *material weakness in internal control over compliance* is a deficiency, or combination of deficiencies, in internal control over compliance, such that there is a reasonable possibility that material noncompliance with a type of compliance requirement of a federal program will not be prevented, or detected and corrected, on a timely basis.

Our consideration of internal control over compliance was for the limited purpose described in the first paragraph of this section and was not designed to identify all deficiencies in internal control over compliance that might be deficiencies, significant deficiencies, or material weaknesses. We did not identify any deficiencies in internal control over compliance that we consider to be material weaknesses, as defined above.

This report is intended solely for the information and use of the audit committee, management, others within the entity, Board of County Commissioners, the Secretary of State, Divisions of Audits, of the State of Oregon, federal awarding agencies, and pass-through entities and is not intended to be and should not be used by anyone other than these specified parties.

Moss Adams, LLP

Eugene, Oregon November 22, 2011

MULTNOMAH COUNTY, OREGON Schedule of Expenditures of Federal Awards For the Year ended June 30, 2011

Grantor and Program Title	Federal CFDA Number	Pass-Through Entity Identifying Number	Federal Expenditures
U.S. Department of Agriculture			
Passed Through State Department of Education:			
School Breakfast Program	10.553	2613007	\$ 52,812
National School Lunch Program Total Child and Nutrition Cluster	10.555	2613007	117,369 170,181
Passed Through State Department of Human Services:			
Special Supplemental Nutrition Program for Women, Infants,			
and Children	* 10.557	1936002309	3,113,717
Passed Through State of Oregon Senior & Disabled Services Division: State Administrative Matching Grants for the Supplemental			
Nutrition Assistance Program	10.561		8,178
Passed Through State Department of Agriculture:			
Schools and Roads - Grants to States	* 10.665	Pl 106-393	717,840
Total U.S. Department of Agriculture	101000	11100 000	4,009,916
U.S. Department of Defense Passed Through Oregon Department of Administrative Services:			
Payments to States in Lieu of Real Estate Taxes	12.112	1936002309	1,125
Total Department of Defense			1,125
U.S. Department of Housing and Urban Development			
Direct Programs: Community Development Block Grants/Entitlement Grants	14.218		373,281
Passed Through City of Portland:			
Community Development Block Grants/Entitlement Grants	14.218	30000598	315,716
Total Community Development Block Grants/Entitlement Grants			688,997
Supportive Housing Program	14.235		2,077,508
Healthy Homes Demonstration Grants	14.901		303,095
Passed Through Housing Authority of Portland:			
Home Investment Partnerships Program	14.239	7multn02	6,068
ARRA - Homelessness Prevention and Rapid Re-Housing Program	14.257	7multn02	27,156
Total Department of Housing and Urban Development			3,102,824
U.S. Department of Interior			
Direct Programs:	15 007		07 407
Payments in Lieu of Taxes Distribution of Receipts to State and Local Governments	15.226 * 15.227		26,486 849,849
Total Department of Interior	10.221		876,335
* Indicates a Major Program			(continued)

Grantor and Program Title	Federal CFDA Number	Pass-Through Entity Identifying Number	Federal Expenditures
U.S. Department of Justice			
Direct Programs:			
Comprehensive Approaches to Sex Offender Management			
Discretionary Grant (CASOM)	16.203		65,357
Services for Trafficking Victims	16.320		100,909
Supervised Visitation, Safe Havens for Children	16.527		50,001
Missing Children's Assistance	16.543		158,550
Edward Byrne Memorial State and Local Law Enforcement	10.545		150,550
Assistance Discretionary Grants Program	16.580		8,901
Drug Court Discretionary Grant Program	16.585		52,845
Grants to Encourage Arrest Policies and Enforcement of Protection	10.385		52,645
Orders Program	16.590		230,831
State Criminal Alien Assistance Program	10.000		443,102
Bulletproof Vest Partnership Program	16.607		38,734
Project Safe Neighborhoods	16.609		148,337
Public Safety Partnership and Community Policing Grants	16.710		183,473
Reduction and Prevention of Children's Exposure to Violence	16.730		145,478
Transitional Housing Assistance for Victims of Domestic			
Violence, Dating Violence, Stalking, or Sexual Assault	16.736		94,891
Anti-Gang Initiative	16.744		605
Congressionally Recommended Awards	16.753		247,096
ARRA - Recovery Act Transitional Housing	16.805		208,217
ARRA - Recovery Act - Edward Byrne Memorial Competitive			
Grant Program	16.808		147,878
Second Chance Act Prisoner Reentry Initiative	16.812		96,655
Passed Through Oregon Commission on Children and Families:		2000 5252	
Juvenile Accountability Block Grants	16.523	2008-6362	143,242
Juvenile Justice and Delinquency Prevention_Allocation to States	16.540	FG2008/FG2008-11	97,430
Passed Through State Department of Justice:			
Crime Victim Assistance	16.575	08-3205/09-3437	177,609
ARRA - Violence Against Women Formula Grants	16.588	09-ARRA-VAWA-3530	7,518
Violence Against Women Formula Grants	16.588	09-VAWA-3229	78,750
Total Violence Against Women Formula Grants			86,268
Passed Through State Department of Criminal Justice:			
Edward Byrne Memorial Justice Assistance Grant Program	* 16.738	1936002309	778,433
Passed Through City of Portland:	10.750	1750002507	110,400
Edward Byrne Memorial Justice Assistance Grant Program	* 16.738	2009-0552	326,250
ARRA - Recovery Act - Edward Byrne Memorial Justice Assistance	10.758	2007-0552	520,230
	* 16.803	1026002200	051 190
Grant (JAG) Program/ Grants to States and Territories	* 16.803	1936002309	951,180
* Indiantes - Main Descent			(
* Indicates a Major Program			(continued)

MULTNOMAH COUNTY, OREGON Schedule of Expenditures of Federal Awards For the Year ended June 30, 2011

Grantor and Program Title	Federal CFDA Number	Pass-Through Entity Identifying Number	Federal Expenditures
U.S. Department of Justice (continued)	Tumber	Tumber	Experiment
Passed Through City of Portland:			
ARRA - Recovery Act - Edward Byrne Memorial Justice Assistance			
Grant (JAG) Program / Grants To Units Of Local Government	* 16.804	2009-SB-B9-0977	962.299
Total Edward Byrne Memorial Justice Assistance Grant Program Clu	ster		3,018,162
Total Department of Justice			5,944,571
U.S. Department of Labor			
Passed Through Special Mobility Services Inc.:			
Senior Community Service Employment Program	17.235		1,800
Total Department of Labor			1,800
U.S. Department of Transportation			
Passed Through State Department of Transportation:			
Highway Planning and Construction	20.205	1936002309	109,638
Highway Planning and Construction	20.205	1936002309	9,385,172
Total Highway Planning and Construction			9,494,810
Total Department of Transportation			9,494,810
Institute of Museum and Library Services			
Direct Programs:			
National Leadership Grants	45.312		7,356
Passed Through National Endowment for the Humanities:			
Promotion of the Humanities_Public Programs	45.164	LS-50107-07	5,000
Passed Through Oregon State Library:			
Grants to States	45.310	09-04-3P	11,377
Grants to States	45.310	10-03-1P	41,713
Grants to States	45.310	10-04-3P/10-04-3Z	43,233
Grants to States	45.310	LNET 01-09	4,650
Grants to States	45.310	LNET 01-10	305,000
Total Grants to States			405,973
Passed Through Oregon Museum Science and Industry:			
National Leadership Grants	45.312	D09-05	1,865
Total Institute of Museum and Library Services			420,194
U.S. Environmental Protection Agency			
Direct Programs:			
Environmental Justice Small Grant Program	66.604		5,396
* Indicates a Major Program			(continued)

Grantor and Program Title	Federal CFDA Number	Pass-Through Entity Identifying Number	Federal Expenditures
U.S. Environmental Protection Agency (continued)			
Passed Through Oregon Department of Environmental Quality:			
ARRA - State Clean Diesel Grant Program	66.040	066-10	54,174
Passed Through State Department of Human Services:			
State Public Water System Supervision	66.432	1936002309	9,084
Capitalization Grants for Drinking Water State Revolving Funds TSCA Title IV State Lead Grants Certification of Lead-Based	66.468	1936002309	11,270
Paint Professionals	66.707	1936002309	2,000
Total U.S. Environmental Protection Agency			81,924
U.S. Department of Energy			
Direct Program:			
Renewable Energy Research and Development	81.087		15,948
Passed Through Oregon Department of Energy:			
ARRA - State Energy Program	* 81.041	1936002309	1,046,697
Passed Through Oregon Housing and Community Services:			
Weatherization Assistance for Low-Income Persons	81.042	1936002309	49,910
ARRA Weatherization Assistance for Low-Income Persons	81.042	1936002309	1,616,117
Total Weatherization Assistance for Low-Income Persons			1,666,027
ARRA - Energy Efficient Appliances Rebate Program (EEARP)	81.127	1936002309	159,803
Total Department of Energy			2,888,475
Federal Emergency Management			
Direct Program: Disaster Assistance - FEMA Flood	83.516		210
Total Federal Emergency Management	05.510		210
U.S. Department of Education Passed Through Portland Community College:			
Adult Education - Basic Grants to States	84.002	045-09	30,723
Passed Through Oregon Department of Education: Twenty-First Century Community Learning Centers	84.287	4128	99,839
Passed Through Portland Public Schools:	84.361	57072	11 422
Voluntary Public School Choice Title I Grants to Local Educational Agencies, Recovery Act	84.361 84.389	57973 SAE 1011095	11,433 117,950
Total Department of Education	04.307	SAL 1011073	259.945
Town Sopart micht of Education			407,740
* Indicates a Major Program			(continued)

MULTNOMAH COUNTY, OREGON Schedule of Expenditures of Federal Awards For the Year ended June 30, 2011

Grantor and Program Title	Federal CFDA Number	Pass-Through Entity Identifying Number	Federal Expenditures
U.S. Election Assistance Commission			
Passed Through State Department:	90.401		174,995
Help America Vote Act Requirements Payments Total Election Assistance Commission	90.401		174,995
U.S. Department of Health & Human Services			
Direct Programs:	02.010		107 807
Community-Based Abstinence Education (CBAE) Special Programs for the Aging_Title IV_and Title II_Discretionary	93.010		106,896
Projects	93.048	1936002309	29,029
Flojecis	95.048	1950002509	29,029
Passed Through State Department of Human Services:			
Special Programs for the Aging_Title IV_and Title II_Discretionary			
Projects	93.048	1936002309	252,370
Total Special Programs for the Aging_Title IV_and Title II_Discretion	ary Projects		281,399
Passed Through State Department:			
Medicare Enrollment Assistance Program	93.071	MIPPA 09-11-12	17,562
Direct Programs:			
Enhance the Safety of Children Affected by Parental			
Methamphetamine or Other Substance Abuse	93.087		656,261
Injury Prevention and Control Research and State and Community	95.087		050,201
Based Programs	93,136		104,160
Passed Through Portland State University:	201100		101,100
Injury Prevention and Control Research and State and Community			
Based Programs	93.136	CDC sub050139 MCHD	53,231
Passed Through State Division of Public Health:			
Injury Prevention and Control Research and State and Community			
Based Programs	93.136		2,350
Total Injury Prevention and Control Research and State and Communi	ty Based Prog	rams	159,741
Direct Programs:			
Coordinated Services and Access to Research for Women, Infants,			
Children, and Youth	93.153		338,865
Consolidated Health Centers (Community Health Centers, Migrant	201100		550,005
Health Centers, Health Care for the Homeless, Public Housing			
Primary Care, and School Based Health Centers)	93.224		6,822,885
State Capacity Building	93.240		44,560
Refugee and Entrant Assistance_Discretionary Grants	93.576		43,056
ARRA – Grants to Health Center Programs	* 93.703		1,791,290
ARRA - Prevention and Wellness - Communities Putting Prevention			
to Work Funding Opportunities Announcement (FOA)	* 93.724		3,064,681
* Indiana a Maion Danaman			(contine D
* Indicates a Major Program			(continued)

Grantor and Program Title	Federal CFDA Number	Pass-Through Entity Identifying Number	Federal Expenditures
U.S. Department of Health & Human Services (continued)			
Direct Programs (continued): HIV Emergency Relief Project Grants Grants to Provide Outpatient Early Intervention Services with	93.914		3,705,690
Respect to HIV Disease Healthy Start Initiative	93.918 93.926		891,169 905,402
Passed Through Oregon Health Sciences University: Special Projects of National Significance	93.928	GINTR0027EN MULT	343
Passed Through National Association of City and County Health Officials: Medical Reserve Corps Small Grant Program	93.008	MRC090141	4,993
Passed Through State Department of Human Services: Special Programs for the Aging_Title VII, Chapter 3_Programs for Prevention of Elder Abuse, Neglect, and Exploitation Special Programs for the Aging_Title III, Part D_Disease Prevention and Health Promotion Services	93.041 93.043	1936002309 1936002309	13,688 47,408
Special Programs for the Aging_Title III, Part B_Grants for Supportive Services and Senior Centers Special Programs for the Aging_Title III, Part C_Nutrition Services Nutrition Services Incentive Program Total Aging Cluster	93.044 93.045 93.053	1936002309 1936002309 1936002309	919,514 1,194,992 526,982 2,641,488
Alzheimer's Disease Demonstration Grants to States National Family Caregiver Support, Title III, Part E Public Health Emergency Preparedness Environmental Public Health and Emergency Response	93.051 93.052 93.069 93.070	1936002309 1936002309 1936002309 1936002309	94,494 350,346 459,270 7,184
Passed Through NW Family Services: Healthy Marriage Promotion and Responsible Fatherhood Grants	93.086	90AE0160	323,747
Passed Through State Department of Human Services: Maternal and Child Health Federal Consolidated Programs Project Grants and Cooperative Agreements for Tuberculosis	93.110	1936002309	34,200
Control Programs	93.116	1936002309	77,369
Passed Through University of Washington: AIDS Education and Training Centers	93.145	654951	110,500
Passed Through State Department of Human Services: Projects for Assistance in Transition from Homelessness (PATH) Family Planning_Services Substance Abuse and Mental Health Services-Access to Recovery	93.150 93.217 93.275	1936002309 1936002309	264,196 364,494 40,866

MULTNOMAH COUNTY, OREGON Schedule of Expenditures of Federal Awards For the Year ended June 30, 2011

Grantor and Program Title	Federal CFDA Number	Pass-Through Entity Identifying Number	Federal Expenditures
U.S. Department of Health & Human Services (continued)			
Passed Through State Division of Public Health:			
Substance Abuse and Mental Health Services_Projects of Regional and National Significance	93.243	1936002309	22,368
Passed Through State Department of Human Services:			
Immunization Grants	93.268	1936002309	2,781,976
Centers for Disease Control and Prevention_Investigations and			
Technical Assistance	93.283	1936002309	335,884
Passed Through Washington County Public Health:			
Centers for Disease Control and Prevention_Investigations and Technical Assistance	93.283	CA 09-0978	22,246
	75.205	01107 0770	22,210
Passed Through Washington State Department of Health:			
Centers for Disease Control and Prevention_Investigations and Technical Assistance	93.283	#N17703	50,000
	75.205		50,000
Centers for Disease Control and Prevention_Investigations and Technical Assistance	93.283	2010-100101	415 990
Total Centers for Disease Control and Prevention_Investigations and			415,889 824.019
	reenneur rissisiu	nee	024,017
Passed Through State Division Public Health:			
Affordable Care Act (ACA) Maternal, Infant, and Early Childhood Home Visiting Program	93,505	132027	17,820
			,
Passed Through Oregon Commission on Children And Families:	93,556	MUL0911	312,731
Promoting Safe and Stable Families	93.330	MOL0911	512,751
Passed Through Oregon Housing and Community Services:			
Temporary Assistance for Needy Families	93.558	1936002309	115,832
Passed Through Oregon Department of Justice:			
Child Support Enforcement	93.563	1936002309	1,656,231
ARRA Child Support Enforcement	93.563	1936002309	196,676
Total Child Support Enforcement			1,852,907
Passed Through Oregon Housing and Community Services:			
Low-Income Home Energy Assistance	93.568	0310559	7,270,427
Passed Through Oregon Housing and Community Services:			
Community Services Block Grant	* 93.569	0310559	793,876
ARRA - Community Services Block Grant	* 93.710	0310559	261,883
Total CSBG Cluster			1,055,759
* Indicates a Major Program			(continued)
			(1

(continued)

Grantor and Program Title	Federal CFDA Number	Identifying	Federal Expenditures
U.S. Department of Health & Human Services (continued) Passed Through Oregon Department of Justice: Grants to States for Access and Visitation Programs	93.597	Multnomah	44,142
Passed Through Mount Hood Community College Head Start: Head Start	93.600	0210115-6	62,084
Passed Through Oregon Secretary of State: Voting Access for Individuals with Disabilities_Grants to States	93.617	110087	12,541
Passed Through Oregon Commission on Children And Families: Social Services Block Grant	93.667	MUL0911	766,716
Passed Through Oregon Health Sciences University: ARRA _ Trans-NIH Recovery Act Research Support	93.701	APHPM0167ST-MC	295,110
Passed Through State Department of Human Services: ARRA_Health Information Technology Regional Extension Centers Program	93.718	LPHA 132027	48,655
Passed Through Washington State Department of Health: ARRA - Prevention and Wellness-State, Territories and Pacific Islands	93.723	#N17703	1,250
Passed Through State Dept of Consumer Business Svc./Dep. Human Servic Centers for Medicare and Medicaid Services (CMS) Research, Demonstrations and Evaluations	es: 93.779	SHIBA 1011-15 / 130183	46,364
Passed Through Kaiser Foundation Research Institute: Cardiovascular Diseases Research	93.837	#R18HL095481-01A1	46,124
Passed Through State Department of Human Services: National Bioterrorism Hospital Preparedness Program	93.889	1936002309	361,160
Passed Through Oregon Health Sciences University: Ryan White HIV/AIDS Dental Reimbursements Community Based Dental Partnership	93.924	GPBHD0014A MULT	12,116
Passed Through State Department of Human Services: HIV Prevention Activites_Health Department Based Human Immunodeficiency Virus (HIV)/Acquired Immunodeficiency	93.940	1936002309	858,822
Virus Syndrome (AIDS) Surveillance	93.944	1936002309	317,032
Passed Through National Association of Chronic Disease Directors: Assistance Programs for Chronic Disease Prevention and Control	93.945	4CA128-01 1 MCHD#0809147	25,740

MULTNOMAH COUNTY, OREGON Schedule of Expenditures of Federal Awards For the Year ended June 30, 2011

Grantor and Program Title	Federal CFDA Number	Pass-Through Entity Identifying Number	Federal Expenditures
J.S. Department of Health & Human Services (continued)			
Passed Through State Department of Human Services:			
Block Grants for Community Mental Health Services	93.958	1936002309	516,329
Block Grants for Prevention and Treatment of Substance Abuse	* 93.959	1936002309	3,836,132
Preventative Health and Health Services Block Grant	93.991	1936002309	3,700
Passed Through Oregon Health Sciences University:			
Maternal and Child Health Services Block Grant to the States	93.994	4 B04MC06604-01-04	125,991
Passed Through State Department of Human Services:			
Maternal and Child Health Services Block Grant to the States	93.994	1936002309	407,408
Total Maternal and Child Health Services Block Grant to the States			533,399
Total Department of Health and Human Services			45,705,298
Corporation for National and Community Service			
Foster Grandparent Program	94.011		137,045
Total Corporation for National and Community Services			137,045
JS Department of Homeland Security			
Passed Through City of Portland-Department of Emergency Communica	tions:		
Non-Profit Security Program	97.008	UASI08	303,907
Passed Through Oregon State Marine Board:			
Boating Safety Financial Assistance	97.012	1936002309	714,423
Passed Through Oregon Emergency Management:			
Flood Mitigation Assistance	97.029	EMS-200X-FM-E00X	12,782
Emergency Management Performance Grants	97.042	EMPG09	317,720
Citizen Corps	97.053	07-111	11,687
State Homeland Security Program (SHSP)	97.073	07-225	277,420
State Homeland Security Program (SHSP)	97.073	08-243	67,364
State Homeland Security Program (SHSP)	97.073	09	115,009
Total State Homeland Security Program (SHSP)			459,793
Law Enforcement Terrorism Prevention Program (LETPP)	97.074	07-169	57,536
Law Enforcement Terrorism Prevention Program (LETPP)	97.074	LETTP 05	37,923
Total Law Enforcement Terrorism Prevention Program			95,459
Total Department of Homeland Security			1,915,771

* Indicates a Major Program

(continued)

Note A - General

The accompanying Schedule of Expenditures of Federal Awards presents the activity of all Federal awards programs of Multnomah County, Oregon (the County) for the year ended June 30, 2011. The County's reporting entity is defined in Note 1 to the County's June 30, 2011 basic financial statements.

Note B – Basis of Accounting

The accompanying Schedule of Expenditures of Federal Awards is presented using the modifiedaccrual basis of accounting, as described in Note 1 to the County's basic financial statements. The Highway Planning and Construction grant, CFDA 20.205, was reported on the cash basis due to the nature of this award. The Schedule provides the summary of expenditures of federal awards by program or program cluster (CFDA number), by State Agency, if applicable, and by detailed passed through agency, if applicable. Federal CFDA numbers are from the Catalog of Federal Domestic Assistance (CFDA) published by the Office of Management and Budget and the General Services Administration.

Note C - Relationship to Basic Financial Statements

Federal financial assistance revenues reported in the County's basic financial statements are included with operating grants and contributions.

Note D - Non-cash Awards

The accompanying Schedule of Expenditures of Federal Awards includes three non-cash awards.

An award from the State Department of Education provides food donations (CFDA #10.555 -Commodity Supplemental Food Program) for the Juvenile Detention Center. The value of the food is determined by the grantor; \$10,544. This amount is included in the total program value reported on the Schedule of Expenditures of Federal Awards of \$117,369.

An award from the U.S. General Election Assistance Commission provided a ballot sorter (CFDA #90.401 - Help America Vote Act Requirements Payments). The value of the ballot sorter was determined by the granting agency; \$174,995.

An additional award from the Department of Health and Human Services is in the form of immunization vaccines (CFDA #93.268 - Childhood Immunization Grants). The value of the Childhood Immunization Grant award was determined by the granting agency. The amount expended and advanced at June 30, 2011 is calculated on a proportionate basis; \$2,726,476. This amount is included in the total program value reported on the Schedule of Expenditures of Federal Awards of \$2,781,976.

MULTNOMAH COUNTY, OREGON Notes to Schedule of Expenditures of Federal Awards For the Year Ended June 30, 2011

Note E - Subrecipients

Of the Federal expenditures presented in the schedule, Multnomah County provided federal awards to subrecipients as follows: Federal Amount

	CFDA	provided to
Program Title	number	subrecipients
Community Development Block Grants/Entitlement Grants	14.218	596,311
Supportive Housing Program	14.235	1,688,604
Missing Children's Assistance	16.543	44,078
Drug Court Discretionary Grant Program	16.585	48,710
Grants to Encourage Arrest Policies and Enforcement of Protection Orders Program	16.590	79,466
Project Safe Neighborhoods	16.609	25,340
Reduction and Prevention of Children's Exposure to Violence	16.730	43,932
Transitional Housing Assistance for Victims of Domestic Violence, Dating	10.750	45,752
Violence, Stalking, or Sexual Assault	16.736	37,635
Edward Byrne Memorial Justice Assistance Grant Program	16.738	616,069
Congressionally Recommended Awards	16.753	90,582
ARRA - Recovery Act - Edward Byrne Memorial Justice Assistance Grant (JAG)	10.700	70,502
Program/Grants to States and Territories	16.803	359,214
ARRA - Recovery Act - Edward Byrne Memorial Justice Assistance Grant (JAG)	10.000	559,211
Programs/Grants to Units of Local Government	16.804	227,346
ARRA - Recovery Act Transitional Housing	16.805	82,491
Second Chance Act Prisoner Reentry Initiative	16.812	89,091
Highway Planning and Construction	20.205	3,150
Twenty-First Century Community Learning Centers	84.287	99.839
Voluntary Public School Choice	84.361	10,922
Title I Grants to Local Educational Agencies, Recovery Act	84.389	112,677
Community-Based Abstinence Education (CBAE)	93.010	11,663
Special Programs for the Aging_Title III, Part D_Disease Prevention and Health	25.010	11,005
Promotion Services	93.043	38,474
Special Programs for the Aging Title III, Part B Grants for Supportive Services	75.045	50,474
and Senior Centers	93.044	289,063
Special Programs for the Aging_Title III, Part C_Nutrition Services	93.045	1,194,992
Special Programs for the Aging Title IV and Title II Discretionary Projects	93.045	1,194,992
National Family Caregiver Support, Title III, Part E	93.052	143,521
Nutrition Services Incentive Program	93.052	526,982
Enhance the Safety of Children Affected by Parental Methamphetamine or Other	93.033	520,982
Substance Abuse	93.087	435,123
	93.136	433,123 54,039
Injury Prevention and Control Research and State and Community Based Programs Projects for Assistance in Transition from Homelessness (PATH)	93.150	235,196
Consolidated Health Centers (Community Health Centers, Migrant Health Centers,	95.150	255,190
Health Care for the Homeless, Public Housing Primary Care, and School Based		
Health Centers)	93.224	277,635
Promoting Safe and Stable Families	93.556	103,844
Low-Income Home Energy Assistance	93.568	535,304
Community Services Block Grant	93.569	625,333
Social Services Block Grant		652,361
	93.667	
ARRA - Grants to Health Center Programs	93.703	296,269
ARRA - Community Services Block Grant	93.710	247,638
ARRA - Prevention and Wellness - Communities Putting Prevention to Work	02 724	1 415 0 42
Funding Opportunities Announcement (FOA)	93.724	1,415,942
HIV Emergency Relief Project Grants	93.914	2,388,738
HIV Prevention Activities_Health Department Based	93.940	326,470
Block Grants for Community Mental Health Services	93.958	265,502
Block Grants for Prevention and Treatment of Substance Abuse	93.959	3,463,720
Non-Profit Security Program	97.008	33,958
Citizen Corps	97.053	3,100
Total Subrecipient pass-through		17,831,009

MULTNOMAH COUNTY SCHEDULE OF FINDINGS AND QUESTIONED COSTS FOR THE YEAR ENDED JUNE 30, 2011

Section I - Su	ummary of Auditor's Results
Financial Statements	
Type of auditor's report issued: Internal control over financial reporting:	Unqualified
Material weakness(es) identified?Significant deficiency(ies) identified?	yes <u>X</u> no yes <u>X</u> none reported
Noncompliance material to financial statements noted?	yes <u>X</u> no
Federal Awards	
Internal control over major programs:	
Material weakness(es) identified?Significant deficiency(ies) identified?	yes <u>X</u> no yes <u>X</u> none reported
Type of auditor's report issued on compliance for major programs:	e Unqualified
Any audit findings disclosed that are required to be reported in accordance with Section 510(a) of Circular A-133?	yes <u>X</u> no
Identification of major programs:	
<u>CFDA Number(s)</u> 10.557	Name of Federal Program or Cluster Special Supplemental Nutrition Program for Women, Infants, and Children (WIC)
10.665	Schools and Roads, Grants to States
15.227 16.606	Distribution of Receipts to State and Local Governments
81.041	State Criminal Alien Assistance Program State Energy Program
93.959	Block Grants for Prevention and Treatment of Substance Abuse
93.703	ARRA – Grants to Health Center Programs
93.724	ARRA – Prevention and Wellness – Communities Putting Prevention to Work Funding Opportunities Announcement
16.738	<u>JAG Cluster</u> Edward Byrne Memorial Justice Assistance Grant Program
16.803	Recovery Act – Edward Byrne Memorial Justice Assistance Grants (JAG) Program / Grants to States and Territories
16.804	Recovery Act – Edward Byrne memorial Justice Assistance Grant (JAG) Program / Grants to Units of Local Government
93.569 93.710	<u>Community Services Block Grant Cluster</u> Community Service Block Grant ARRA – Community Services Block Grant

MULTNOMAH COUNTY SCHEDULE OF FINDINGS AND QUESTIONED COSTS FOR THE YEAR ENDED JUNE 30, 2011

Section I - Summary of Auditor's Results (Continued)		
\$	2,250,457	
	<u>X</u> yes no	
- Financi	al Statement Findings	
l Award	Findings and Questioned Costs	
	\$ - Financia	\$ <u>2,250,457</u>



MULTNOMAH COUNTY OREGON 501 SE Hawthorne, Suite 531 Portland, Oregon 97214 (503) 988-3312 phone (503) 988-3292 fax

Summary Schedule of Prior Year Audit Findings and Questioned Costs For the Fiscal Year Ending June 30, 2010

FINDING 2010-01 - Depreciation of Right-of-Ways - Significant Deficiency in Internal Control

Condition: The County did not have procedures in place to ensure the non-depreciable treatment of right-of-ways.

Recommendation: Prior to audit fieldwork we noted that management corrected this misapplication of GAAP, and implemented procedures treating right-of-ways as non-depreciable assets.

Status of Finding: Management made the appropriate corrections in the fiscal year 2010 financial statements and provided the auditors with accurate year-end reports and supporting schedules. In addition, management revised the County's capital asset policy to state that right-of-ways are non-depreciable assets. The County is no longer depreciating right-of-ways and has implemented controls in place to ensure proper capital asset accounting and reporting.

FINDING 2010-02 - Allowable Costs (Payroll) - Significant Deficiency in Internal Controls and Instance of Non-Compliance

Federal Programs: Social Services Block Grant, CFDA 93.667 Weatherization Assistance for Low-Income Persons, CFDA 81.042

Condition: During our testing of payroll for the awards listed above, it was noted that these programs did not perform the annual reconciliation of budgeted payroll expenditures charged to federal awards compared to actual personnel costs expended, nor were those differences adjusted accordingly.

Recommendation: Moss Adams recommends that the County delegate responsibility for the annual reconciliation to grant accountant, with an oversight and review process by County management. If differences are noted, adjustments should be made in the accounting system to reflect true costs to the program.

Status of Finding: Management has implemented procedures to ensure an annual payroll reconciliation is performed comparing budgeted personnel expenditures charged to federal awards to actual personnel costs incurred.

FINDING 2010-03 - Allowable Costs - Internal Service Charges Instance of Non-Compliance

Federal Programs: Consolidated Health Centers, CFDA 93.224

Condition: Multnomah County's Cost Allocation Plan did not include all the required disclosures for internal service funds: description of service, balance sheet, revenue / expense statement, transfers, etc. The working capital reserve for the IT Department was not monitored to ensure this balance did not exceed 60 days of working capital. There was no annual reconciliation of IT Department revenue generated to the actual costs incurred for fiscal year 2010.

Recommendation: Moss Adams recommends that the County perform the 2010 reconciliation between IT Department internal service costs charged to the Consolidated Health Centers program and the actual cost of the service provided to determine the amount overcharged to the federal award. The amount overcharged should be returned to the awarding agency. In addition, Moss Adams recommends that policies and procedures be designed and implemented to ensure compliance with OMB A-87 requirements for IT Department internal service costs charged to federal awards. We further recommend that the vacant accountant position within the IT Department be filled and this individual be assigned responsibility for compliance requirements, with periodic review by County management.

Status of Finding: During the preparation of the County's 2011 Indirect Cost Allocation Plan (CAP), General Ledger noted the 2010 plan did not include the proper disclosures for internal service funds. Our procedures to prepare the County's CAP now include information on disclosing relevant internal service fund financial statements and other information. Management did prepare the 2011 and 2012 CAPs with the required internal service fund disclosures.

In fiscal year 2011, General Ledger coordinated with the Information Technology division (IT) and the County's cognizant agency, Department of Health and Human Services (HHS), to repay HHS the \$120,000 of questioned internal IT charges on the Health Department's grant, Consolidated Health Centers, CFDA 93.224. This payment was made in fiscal year 2011 and the County received a confirmation letter from HHS. Management has further evaluated the requirements of OMB A-87 and has developed controls to review internal service charges recorded to our Federal programs to ensure grants are not overcharged by any one internal service provider.

IT has also taken a number of steps during the fiscal year 2012 planning and budget process in order to address the accumulation of working capital in its internal service fund. One significant step in fiscal year 2012 has been the change in allocating the monthly IT charges from budgeted amounts to allocating the actual monthly expenses to each department. IT management believes this change in the billing process will prevent the accumulation of working capital in the internal service data processing fund. In addition, IT has developed a process to review year-end revenue charges/billings and make any necessary adjustments prior to year-end close.

FINDING 2010-04 - Eligibility - Significant Deficiency in Internal Control and Instance of Noncompliance

Federal Programs: ARRA Grants to Health Center Programs, CFDA 93.703

Condition: During our testing of eligibility requirements, the County was unable to provide documentation that supported the annual income level of clients for use in determining the Federal Poverty Level (FPL) % and applicable sliding fee for health services rendered. Typically this documentation would take the form of a filed tax return or payroll remittance. We were able to review income levels within the EPIC system to ensure compliance with eligibility requirements; however the supporting documentation was not available to review.

Recommendation: We recommend that the County revise their document destruction policy to meet federal requirements of retaining documents for at least three years.

Status of Finding: Management recognizes the importance of adhering to Federal OMB requirements regarding retention and access requirements for records. The Health Department performs eligibility screenings to determine the income level of clients/patients in order to establish a Federal Poverty Level (FPL) for client/patients seeking personal health services. The department screening requires clients/patients to provide a copy of pay check stubs (3 months), employee letter verification, and previous year tax return. Department procedures also require the retention of the financial documentation related to the FPL level determination. In fiscal year 2010, the Eligibility unit of the Health Department took on all eligibility screening responsibilities after the Patient Account Service Office (PASO) was eliminated in the prior year. At the time of transition the policy by the Eligibility unit was to retain screening documentation up to one full fiscal year in order to limit paper storage space at the clinics.

A management review found no indication that the Eligibility unit did not perform the required financial screenings. Management confirmed proper procedural controls are in place to ensure patient income levels are adequately supported. The unit follows well established policies for insurance eligibility verification and has procedures in place to collect and retain financial documentation provided to them, including the clients financial data used to calculate FPL level. In fiscal year 2011, the Eligibility unit changed its retention record requirement from one fiscal year to three fiscal years to comply with Federal OMB requirements. During the October 2010 Eligibility staff meeting clinical leadership confirmed the process change. The retention procedural change along with periodic reviews from the Health Department Business Services ensures the retention of FPL documentation complies with Federal grant requirements.

Appendix C

Book Entry Only System

THE DEPOSITORY TRUST COMPANY

SAMPLE OFFERING DOCUMENT LANGUAGE DESCRIBING BOOK-ENTRY-ONLY ISSUANCE

(Prepared by DTC--bracketed material may apply only to certain issues)

1. The Depository Trust Company ("DTC"), New York, NY, will act as securities depository for the securities (the "Securities"). The Securities will be issued as fully-registered securities registered in the name of Cede & Co. (DTC's partnership nominee) or such other name as may be requested by an authorized representative of DTC. One fully-registered Security certificate will be issued for [each issue of] the Securities, [each] in the aggregate principal amount of such issue, and will be deposited with DTC. [If, however, the aggregate principal amount of [any] issue exceeds \$500 million, one certificate will be issued with respect to each \$500 million of principal amount, and an additional certificate will be issued with respect to any remaining principal amount of such issue.]

2. DTC, the world's largest securities depository, is a limited-purpose trust company organized under the New York Banking Law, a "banking organization" within the meaning of the New York Banking Law, a member of the Federal Reserve System, a "clearing corporation" within the meaning of the New York Uniform Commercial Code, and a "clearing agency" registered pursuant to the provisions of Section 17A of the Securities Exchange Act of 1934. DTC holds and provides asset servicing for over 3.5 million issues of U.S. and non-U.S. equity issues, corporate and municipal debt issues, and money market instruments (from over 100 countries) that DTC's participants ("Direct Participants") deposit with DTC. DTC also facilitates the post-trade settlement among Direct Participants of sales and other securities transactions in deposited securities, through electronic computerized book-entry transfers and pledges between Direct Participants' accounts. This eliminates the need for physical movement of securities certificates. Direct Participants include both U.S. and non-U.S. securities brokers and dealers, banks, trust companies, clearing corporations, and certain other organizations. DTC is a wholly-owned subsidiary of The Depository Trust & Clearing Corporation ("DTCC"). DTCC is the holding company for DTC, National Securities Clearing Corporation and Fixed Income Clearing Corporation, all of which are registered clearing agencies. DTCC is owned by the users of its regulated subsidiaries. Access to the DTC system is also available to others such as both U.S. and non-U.S. securities brokers and dealers, banks, trust companies, and clearing corporations that clear through or maintain a custodial relationship with a Direct Participant, either directly or indirectly ("Indirect Participants"). DTC has a Standard & Poor's rating of: AA+. The DTC Rules applicable to its Participants are on file with the Securities and Exchange Commission. More information about DTC can be found at www.dtcc.com.

3. Purchases of Securities under the DTC system must be made by or through Direct Participants, which will receive a credit for the Securities on DTC's records. The ownership interest of each actual purchaser of each Security ("Beneficial Owner") is in turn to be recorded on the Direct and Indirect Participants' records. Beneficial Owners will not receive written confirmation from DTC of their purchase. Beneficial Owners are, however, expected to receive written confirmations providing details of the transaction, as well as periodic statements of their holdings, from the Direct or Indirect Participant through which the Beneficial Owner entered into the transaction. Transfers of ownership interests in the Securities are to be accomplished by entries made on the books of Direct and Indirect Participants acting on behalf of Beneficial Owners. Beneficial Owners will not receive certificates representing their ownership interests in Securities, except in the event that use of the book-entry system for the Securities is discontinued.

4. To facilitate subsequent transfers, all Securities deposited by Direct Participants with DTC are registered in the name of DTC's partnership nominee, Cede & Co., or such other name as may be requested by an authorized representative of DTC. The deposit of Securities with DTC and their registration in the name of Cede & Co. or such other DTC nominee do not effect any change in beneficial ownership. DTC has no knowledge of the actual Beneficial Owners of the Securities; DTC's records reflect only the identity of the Direct Participants to whose accounts such Securities are credited, which may or may not be the Beneficial Owners. The Direct and Indirect Participants will remain responsible for keeping account of their holdings on behalf of their customers.

5. Conveyance of notices and other communications by DTC to Direct Participants, by Direct Participants to Indirect Participants, and by Direct Participants and Indirect Participants to Beneficial Owners will be governed by arrangements among them, subject to any statutory or regulatory requirements as may be in effect from time to time. [Beneficial Owners of Securities may wish to take certain steps to augment the transmission to them of notices of significant events with respect to the Securities, such as redemptions, tenders, defaults, and proposed amendments to the Security documents. For example, Beneficial Owners of Securities may wish to ascertain that the nominee holding the Securities for their benefit has agreed to obtain and transmit notices to Beneficial Owners. In the alternative, Beneficial Owners may wish to provide their names and addresses to the registrar and request that copies of notices be provided directly to them.]

[6. Redemption notices shall be sent to DTC. If less than all of the Securities within an issue are being redeemed, DTC's practice is to determine by lot the amount of the interest of each Direct Participant in such issue to be redeemed.]

7. Neither DTC nor Cede & Co. (nor any other DTC nominee) will consent or vote with respect to Securities unless authorized by a Direct Participant in accordance with DTC's MMI Procedures. Under its usual procedures, DTC mails an Omnibus Proxy to Issuer as soon as possible after the record date. The Omnibus Proxy assigns Cede & Co.'s consenting or voting rights to those Direct Participants to whose accounts Securities are credited on the record date (identified in a listing attached to the Omnibus Proxy).

8. Redemption proceeds, distributions, and dividend payments on the Securities will be made to Cede & Co., or such other nominee as may be requested by an authorized representative of DTC. DTC's practice is to credit Direct Participants' accounts upon DTC's receipt of funds and corresponding detail information from Issuer or Agent, on payable date in accordance with their respective holdings shown on DTC's records. Payments by Participants to Beneficial Owners will be governed by standing instructions and customary practices, as is the case with securities held for the accounts of customers in bearer form or registered in "street name," and will be the responsibility of such Participant and not of DTC, Agent, or Issuer, subject to any statutory or regulatory requirements as may be in effect from time to time. Payment of redemption proceeds, distributions, and dividend payments to Cede & Co. (or such other nominee as may be requested by an authorized representative of DTC) is the responsibility of Issuer or Agent, disbursement of such payments to Direct Participants will be the responsibility of DTC, and disbursement of such payments to the Beneficial Owners will be the responsibility of DTC, and Indirect Participants.

[9. A Beneficial Owner shall give notice to elect to have its Securities purchased or tendered, through its Participant, to [Tender/Remarketing] Agent, and shall effect delivery of such Securities by causing the Direct Participant to transfer the Participant's interest in the Securities, on DTC's records, to [Tender/Remarketing] Agent. The requirement for physical delivery of Securities in connection with an optional tender or a mandatory purchase will be deemed satisfied when the ownership rights in the Securities are transferred by Direct Participants on DTC's records and followed by a book-entry credit of tendered Securities to [Tender/Remarketing] Agent's DTC account.]

10. DTC may discontinue providing its services as depository with respect to the Securities at any time by giving reasonable notice to Issuer or Agent. Under such circumstances, in the event that a successor depository is not obtained, Security certificates are required to be printed and delivered.

11. Issuer may decide to discontinue use of the system of book-entry-only transfers through DTC (or a successor securities depository). In that event, Security certificates will be printed and delivered to DTC.

12. The information in this section concerning DTC and DTC's book-entry system has been obtained from sources that Issuer believes to be reliable, but Issuer takes no responsibility for the accuracy thereof.

Appendix D

Form of Continuing Disclosure Certificate

FORM OF CONTINUING DISCLOSURE CERTIFICATE

This Continuing Disclosure Certificate (the "Certificate"), dated December 13, 2012 is executed and delivered by Multnomah County, Oregon (the "Issuer") in connection with the execution and delivery of the Issuer's \$128,000,000 aggregate principal amount of Full Faith and Credit Obligations, Series 2012 (the "Obligations"), which are dated December 13, 2012. The Obligations are authorized pursuant to Resolution No. 2012-178 adopted by the governing body of the Issuer on October 18, 2012 (the "Resolution"). Capitalized terms used but not otherwise defined herein shall have the meanings assigned thereto in the Resolution or the Purchase Agreement. The Issuer covenants as follows:

Section 1. <u>Purpose of Certificate</u>. This Certificate is being executed and delivered by the Issuer for the benefit of registered and beneficial holders of the Obligations and to assist the Underwriter in complying with paragraph (b)(5) of Securities and Exchange Commission (the "SEC") Rule 15c2-12 (17 C.F.R. § 240.15c2-12) as amended (the "Rule").

Section 2. <u>Issuer's Representation Regarding Outstanding Municipal Securities</u>. The Issuer, as an "obligated person", hereby agrees to provide or cause to be provided at least annually to the Municipal Securities Rulemaking Board (the "MSRB"), the financial information regarding the Issuer of the type set forth in the final official statement dated December 4, 2012 (the "Official Statement") under the following tables:

Outstanding Long-Term Debt Taxable Property Values Tax Collection Record Major Taxpayers** Governmental Activities - Statement of Net Assets** Governmental Activities - Statement of Revenues, Expenses and Changes in Net Assets** General Fund Statement of Revenues, Expenditures and Changes in Fund Balance**

**Current (preceding fiscal year): no historical information will be provided

The annual financial information described above will be available no later than 270 days after the end of the preceding fiscal year, beginning with the Issuer's fiscal year ending June 30, 2012. Such information will include audited financial statements prepared in accordance with the laws of the State of Oregon as in effect from time to time; provided, however, that if audited financial statements are not available within 270 days after the end of the preceding fiscal year, unaudited financial statements will be provided with audited financial statements to follow when available.

Certain items of annual financial information may be provided by way of cross-reference to other documents provided to the MSRB.

Section 3. <u>Material Events</u>. The Issuer agrees to provide or cause to be provided to the MSRB, in a timely manner not in excess of ten business days after the occurrence of the event, notice of any of the following events with respect to the Obligations:

- a. principal and interest payment delinquencies;
- b. non-payment related defaults, if material;

- c. unscheduled draws on debt service reserves reflecting financial difficulties;
- d. unscheduled draws on credit enhancements reflecting financial difficulties;
- e. substitution of credit or liquidity providers, or their failure to perform;

f. adverse tax opinions, the issuance by the Internal Revenue Service of proposed or final determinations of taxability, Notices of Proposed Issue (IRS Form 5701-TEB) or other material notices or determinations with respect to the tax status of the security, or other material events affecting the tax status of the security;

- g. modifications to rights of security holders, if material;
- h. bond calls, if material, and tender offers;
- i. defeasances;

j. release, substitution, or sale of property securing repayment of the securities, if material;

k. rating changes;

1. bankruptcy, insolvency, receivership or similar event of the obligated person; (Note: For the purposes of the event identified in this paragraph 1, the event is considered to occur when any of the following occur: The appointment of a receiver, fiscal agent or similar officer for an obligated person in a proceeding under the U.S. Bankruptcy Code or in any other proceeding under state or federal law in which a court or governmental authority has assumed jurisdiction over substantially all of the assets or business of the obligated person, or if such jurisdiction has been assumed by leaving the existing governing body and officials or officers in possession but subject to the supervision and orders of a court or governmental authority, or the entry of an order confirming a plan of reorganization, arrangement or liquidation by a court or governmental authority having supervision or jurisdiction over substantially all of the assets or business of the obligated person or governmental authority having supervision or jurisdiction over substantially all of the assets or business of the obligated person of the entry of an order confirming a plan of reorganization, arrangement or liquidation by a court or governmental authority having supervision or jurisdiction over substantially all of the assets or business of the obligated person.)

m. the consummation of a merger, consolidation, or acquisition involving an obligated person or the sale of all or substantially all of the assets of the obligated person, other than in the ordinary course of business, the entry into a definitive agreement to undertake such an action or the termination of a definitive agreement relating to any such actions, other than pursuant to its terms, if material;

n. appointment of a successor or additional trustee or the change of name of a trustee, if material.

The Issuer may from time to time choose to provide notice of the occurrence of certain other events, in addition to those listed above, if, in the judgment of the Issuer, such other event is material with respect to the Obligations, but the Issuer does not undertake any commitment to provide such notice of any event except those events listed above.

Section 4. <u>Failure to File Timely Annual Financial Information</u>. The Issuer agrees to provide or cause to be provided, in a timely manner, to the MSRB, notice of a failure by the Issuer to provide the annual financial information described in Section 2 herein on or prior to the time set forth in Section 2 herein.

Section 5. <u>Dissemination Agent</u>. The Issuer may, from time to time, engage or appoint an agent to assist the Issuer in disseminating information hereunder (the "Dissemination Agent"). The Issuer may discharge any Dissemination Agent with or without appointing a successor Dissemination Agent.

Section 6. <u>Termination of Obligations</u>. Pursuant to paragraph (b)(5)(iii) of the Rule, the Issuer's obligation to provide annual financial information and notice of material events, as set forth above, shall terminate if and when the Issuer no longer remains an obligated person with respect to the Obligations, which shall occur upon either redemption in full of the Obligations, or legal defeasance of the Obligations. In addition, and notwithstanding the provisions of Section 8 herein, the Issuer may rescind its obligations under this Certificate, in whole or in part, if (i) the Issuer obtains an opinion of nationally recognized bond counsel that those portions of the Rule that required the execution and delivery of this Certificate are invalid, have been repealed, or otherwise do not apply to the Obligations, and (ii) the Issuer notifies and provides to the MSRB, a copy of such legal opinion.

Section 7. <u>Enforceability and Remedies</u>. The Issuer agrees that this Certificate is intended to be for the benefit of registered and beneficial holders of the Obligations and shall be enforceable by or on behalf of any such holder; provided that, the right of any holder of an obligation to challenge the adequacy of the information furnished hereunder shall be limited to an action by or on behalf of holders of the Obligations representing at least twenty-five percent (25%) of the aggregate outstanding principal amount of Obligations. Any failure by the Issuer to comply with the provisions of this undertaking shall not be an Event of Default under the obligation documents. This Certificate confers no rights on any person or entity other than the Issuer, holders of the Obligations, and any Dissemination Agent.

Section 8. <u>Amendment</u>. The Issuer may amend this Certificate without the consent of holders of the Obligations under the following conditions:

a. The amendment may only be made in connection with a change in circumstances that arises from a change in legal requirements, change in law, or change in the identity, nature, or status of the obligated person or type of business conducted;

b. This Certificate, as amended, would have complied with the requirements of the Rule at the time of the primary offering, after taking into account any amendments or interpretations of the Rule, as well as any change in circumstances; and

c. The amendment (i) does not materially impair the interest of holders of the Obligations, as determined either by parties unaffiliated with the Issuer (such as nationally recognized special counsel), or (ii) is approved by holders of the Obligations in the same manner as provided in the obligation documents with the consent of holders of the Obligations.

The financial information provided pursuant to Section 2 hereof will explain, in narrative form, the reasons for any amendment and the impact of the change in the type of operating data or financial information being provided.

Section 9. <u>Form of Information</u>. All information required to be provided under this Certificate will be provided in an electronic format as prescribed by the MSRB and with the identifying information prescribed by the MSRB.

Section 10. <u>Submitting Information Through EMMA</u>. So long as the MSRB continues to approve the use of the Electronic Municipal Market Access ("EMMA") continuing disclosure service, any information required to be provided to the MSRB under this Certificate may be provided through EMMA. As of the date of this Certificate, the web portal for EMMA is www.emma.msrb.org.

Section 11. <u>Choice of Law</u>. This Certificate shall be governed by and construed in accordance with the laws of the State of Oregon, provided that to the extent this Certificate addresses matters of federal securities laws, including the Rule, this Certificate shall be construed in accordance with such federal securities laws and official interpretations thereof.

MULTNOMAH COUNTY, OREGON

By: _____

Authorized Representative

(This page left blank intentionally)

Appendix E

Form of Financing Agreement and Form of Escrow Agreement

(This page left blank intentionally)

TAX EXEMPT FINANCING AGREEMENT

between

U.S. BANK NATIONAL ASSOCIATION

"Escrow Agent"

and

MULTNOMAH COUNTY, OREGON

"County"

Relating to:

MULTNOMAH COUNTY, OREGON

\$128,000,000 FULL FAITH AND CREDIT OBLIGATIONS SERIES 2012

DATED: DECEMBER 13, 2012

HAWKINS DELAFIELD & WOOD LLP

TABLE OF CONTENTS

ARTICLE I.	RECITALS, DEFINITIONS AND RULES OF CONSTRUCTION	1
Section 1.1	Recitals	1
Section 1.2	Definitions	
Section 1.3	Rules of Construction	
ARTICLE II.	REPRESENTATIONS, WARRANTIES AND COVENANTS OF DISTRICT AN	
ESCROW AGE	ENT	2
Section 2.1	Representations, Warranties and Covenants of County.	2
Section 2.2	Representations, Warranties and Covenants of Escrow Agent.	2
Section 2.3	Tax Covenants	
ARTICLE III.	THE FINANCING AND THE PAYMENTS	3
Section 3.1	The Financing.	3
Section 3.2	The Payments and Additional Charges.	
Section 3.3	Prepayment	
Section 3.4	Nature of County's Obligations.	5
Section 3.5	Estoppel	5
ARTICLE IV.	ASSIGNMENT	5
Section 4.1	By the Escrow Agent.	5
Section 4.2	By the County.	5
ARTICLE V.	TITLE; FUTURE ENCUMBRANCES AND PARITY OBLIGATIONS	6
Section 5.1	Title	6
Section 5.2	Future Encumbrances and Parity Obligations	6
Section 5.3	Maintenance; Modification; Taxes; Insurance and Other Matters	6
Section 5.4	Substitution.	
ARTICLE VI.	EVENTS OF DEFAULT AND REMEDIES	6
Section 6.1	Events of Default Defined	6
Section 6.2	Remedies on Default	7
ARTICLE VII.	MISCELLANEOUS	7
Section 7.1	Notices.	7
Section 7.2	Binding Effect	8
Section 7.3	Severability.	8
Section 7.4	Amendments.	8
Section 7.5	Applicable Law.	
Section 7.6	Headings	
Section 7.7	Execution in Counterparts	8

EXHIBIT A – Financing Payment Schedule EXHIBIT B – Prepayment Provisions

TAX EXEMPT FINANCING AGREEMENT

THIS TAX-EXEMPT FINANCING AGREEMENT is dated as of December 13, 2012, and is entered into by and between **U.S. BANK, NATIONAL ASSOCIATION**, having corporate trust offices in Portland, Oregon, and being qualified to accept and administer the trusts hereby created, as escrow agent (the "Escrow Agent"), and the **MULTNOMAH COUNTY**, **OREGON** (the "County"). The parties hereby agree as follows:

ARTICLE I. RECITALS, DEFINITIONS AND RULES OF CONSTRUCTION

Section 1.1 Recitals.

The County recites:

(a) The County is authorized to finance real and personal property by means of a financing agreement pursuant to ORS 271.390 and ORS 287A.360, and executes this Financing Agreement to refinance the Project pursuant to that statute.

(b) The County and the Escrow Agent recite:

(i) The Escrow Agent desires to finance the Financing Amount to the County to refinance the Project, but only from the proceeds of the Obligations.

(ii) The County desires to borrow the Financing Amount from the Escrow Agent to refinance the Project, subject to the terms and conditions of and for the purposes set forth herein.

Section 1.2 Definitions.

All capitalized terms not defined in this Financing Agreement shall have the meanings defined for those terms in the Escrow Agreement. Unless the context clearly requires use of a different definition, the following capitalized terms shall have the meanings defined for those terms in this section:

"Additional Charges" means the amounts specified as such pursuant to Section 3.2(d) of this Financing Agreement.

"Agreements" means this Financing Agreement and the Escrow Agreement as defined herein.

"Escrow Agreement" means the Escrow Agreement relating to the County's Full Faith and Credit Obligations, Series 2012, which is dated December 13, 2012, between the County and the Escrow Agent, as it may be amended or supplemented.

"Financing Agreement" means this Tax-Exempt Financing Agreement, including the exhibits, and any amendments to this Financing Agreement and its exhibits.

"Financing Amount" means the sum of the principal components of the Financing Payments, as shown in Exhibit A, attached hereto.

Page 1 – Tax-Exempt Financing Agreement

"Financing Payments" means the installment payments of principal and interest which the County is required to make under this Financing Agreement to repay the Financing Amount. "Financing Payments" includes both the scheduled payments as shown in Exhibit A, attached hereto, of this Financing Agreement and any permitted prepayments of those scheduled payments as shown in Exhibit B, attached hereto, of this Financing Agreement.

"Obligations" means the County's Full Faith and Credit Obligations, Series 2012.

"Payment Account" means the Full Faith and Credit Obligations, Series 2012 Payment Account established pursuant to Section 3.1 of the Escrow Agreement.

"Payment Date" means each June 1 and December 1, as provided in Exhibit A, attached hereto, or the date on which any Financing Payment will be prepaid in accordance with the Escrow Agreement and this Financing Agreement.

"Project" means the real and personal property described in the Resolution.

"Resolution" means Resolution No. 2012-178 adopted by the Board of County Commissioners on October 18, 2012, as it may be amended.

Section 1.3 Rules of Construction.

References to section numbers in documents which do not specify the document in which the section is located shall be construed as references to section numbers in this Financing Agreement.

ARTICLE II. REPRESENTATIONS, WARRANTIES AND COVENANTS OF DISTRICT AND ESCROW AGENT

Section 2.1 Representations, Warranties and Covenants of County.

The County represents, covenants and warrants for the benefit of the Escrow Agent and its assignees as follows:

(a) The County is Multnomah County, Oregon, a political subdivision of the State of Oregon.

(b) The County is authorized under ORS 271.390 and the Resolution to enter into this Financing Agreement and to perform all of its obligations under this Financing Agreement.

(c) The County represents, covenants and warrants that all required action has been taken to ensure the enforceability of this Financing Agreement (except as such enforceability may be limited by bankruptcy, insolvency, reorganization, moratorium or similar laws or equitable principles relating to or limiting creditors' rights or contractual obligations generally).

(d) All Financing Payments and deposits required by Section 3.2(b) herein and the Additional Charges required by Section 3.2(c)(ii) and Section 3.2(c)(iii) herein shall be paid to the Escrow Agent at its corporate trust office in Portland, Oregon.

Section 2.2 Representations, Warranties and Covenants of Escrow Agent.

The Escrow Agent represents, covenants and warrants for the benefit of the County as follows:

Page 2 - Tax-Exempt Financing Agreement

(a) The Escrow Agent is a banking corporation duly qualified to transact business of the type contemplated by this Financing Agreement and the Escrow Agreement in the State of Oregon, and has all necessary power to own its properties and assets and to carry on its business as now conducted.

(b) The consummation of the transactions contemplated by this Financing Agreement will not violate the provisions of, or constitute a breach or default under, the articles of incorporation, charter or bylaws of the Escrow Agent or any agreement to which the Escrow Agent is a party.

(c) The execution, delivery and performance by the Escrow Agent of this Financing Agreement and all related agreements, instruments and documents to which the Escrow Agent is a party have been duly authorized and constitute legal, valid and binding obligations of the Escrow Agent, enforceable against the Escrow Agent in accordance with their terms, except as such enforcement may be limited by bankruptcy, insolvency, reorganization, moratorium or similar laws or equitable principles relating to or limiting creditors' rights generally.

Section 2.3 Tax Covenants.

To maintain the exclusion from gross income for federal income tax purposes of the interest component of each Financing Payment due under this Financing Agreement, the County covenants to comply with each applicable requirement of Section 103 and Sections 141 through 150 of the Code and the County agrees to comply with any covenants of the County related to the tax-exempt status of the interest components of Financing Payments which is contained in any of the certificates or other documents executed by the County in connection with delivery of the Financing Agreement and the Obligations. The County also agrees to not take any action or omit to take any action necessary to maintain the tax-exempt status of the interest components of the Financing Payments. The Escrow Agent hereby agrees to comply with any instructions received from the County in order to maintain such exclusion.

ARTICLE III. THE FINANCING AND THE PAYMENTS

Section 3.1 The Financing.

The Escrow Agent agrees to finance for the County an amount equal to the Financing Amount, but solely from the proceeds of sale of the Obligations as provided in this Financing Agreement and the Escrow Agreement. This financing to the County will be deemed to have been made when the Escrow Agreement. This deposits and transfers to the County as specified in Section 3.3 of the Escrow Agreement. The County agrees to borrow the Financing Amount from the Escrow Agent and to repay that principal amount in installments, with interest, by making the Financing Payments and paying the Additional Charges as provided in this Financing Agreement. This Financing Agreement shall commence on the Closing Date and shall end on the date all Financing Payments and Additional Charges that the County is required to pay under this Financing Agreement have been paid or defeased in accordance with the provisions set forth in the Escrow Agent is not selling, arranging for sale or establishing the terms of the Obligations.

Section 3.2 The Payments and Additional Charges.

(a) The County agrees to pay the Escrow Agent, its successors or assigns, without deduction or offset of any kind, as payment for the financing made under this Financing Agreement, the Financing Payments and the Additional Charges. (b) The County shall pay the Financing Payments to the Escrow Agent three (3) Business Days preceding the scheduled payment dates shown in Exhibit A, attached hereto, as those amounts may be reduced by any prepayment of the Financing Payments.

(i) To secure the performance of its obligation to pay Financing Payments, the County shall deposit an amount equal to each scheduled Financing Payment with the Escrow Agent three (3) Business Days preceding the scheduled Payment Date. Each deposit made under this Section 3.2(b) shall be applied toward Financing Payments due from the County as provided in the Escrow Agreement.

(ii) In making deposits under this Section 3.2(b), the County shall be credited on each deposit date for any amounts then on hand in the Payment Account and available to pay the Financing Payment for which such deposit is being made and the County shall only be required to pay the difference, if any, between the amount of the deposit then due and the amounts then on hand in the Payment Account.

(c) In addition to the Financing Payments, the County covenants to pay the following Additional Charges, as and when the same become due and payable:

 all applicable rebate payments due in connection with this Financing Agreement and the Obligations which are required to be paid under Section 148(f) of the Code;

(ii) to the extent permitted by law, all costs and expenses which the Escrow Agent may incur because of any default by the County under this Financing Agreement, including reasonable attorneys' fees and costs of suit or action at law to enforce the terms and conditions of this Financing Agreement; and

(iii) the fees, costs and expenses of the Escrow Agent as provided in the Escrow Agreement, and the reasonable fees, costs and expenses of any successor Escrow Agent.

(d) Additional Charges shall be paid by County when due, unless such payment may be delayed without penalty or interest, or within thirty (30) days after notice in writing from the Escrow Agent to the County stating the amount of Additional Charges then due and payable and the purpose thereof. Additional Charges described in Section 3.2(c)(i) shall be paid to the United States. Additional Charges described in Section 3.2(c)(ii) herein shall be paid to the Escrow Agent.

Section 3.3 Prepayment.

(a) The Financing Payments are subject to prepayment solely as provided in Exhibit B, attached hereto. The County may prepay the deposits as required by Section 3.2(c)(i) herein at any time and may defease the Obligations pursuant to the provisions set forth in the Escrow Agreement.

(b) The County shall give notice of prepayment of Financing Payments to the Escrow Agent not later than 5 business days before the notice of prepayment is required to be made. The notice shall state the date of the prepayment and the amount of the principal component to be prepaid. The Registrar will select the Obligations to be prepaid thereby pursuant to Section 2.10 of the Escrow Agreement. If the prepayment date is other than a Payment Date, the accrued portion of the interest component of Financing Payments due on the prepayment date shall be equal to the interest owed on the prepayment date with respect to the Obligations selected by the Registrar for prepayment.

Page 3 – Tax-Exempt Financing Agreement

Page 4 - Tax-Exempt Financing Agreement

(c) If the principal component of a Financing Payment is prepaid, the schedule of Financing Payments in the attached Exhibit A shall be revised to reflect the prepayment.

Section 3.4 Nature of County's Obligations.

(a) The County hereby pledges its full faith and credit and all or any portion of the County's legally available revenues, taxes and other funds to pay amounts due under the Financing Payments.

(b) To the extent permitted by law, the County hereby covenants to budget and appropriate in each Fiscal Year, in accordance with the law, sums sufficient to pay when due the Financing Payments and other amounts due under this Financing Agreement.

(c) The County hereby covenants to use all taxing power available to the County under the law that is necessary to generate funds sufficient to permit the County to make Financing Payments, subject only to the limitations provided in Sections 11 and 11b, Article XI of the Oregon Constitution.

(d) The County hereby agrees that its obligation to pay all Financing Payments and Additional Charges is absolute and unconditional, and shall not be subject to any of the following:

 any setoff, counterclaim, recoupment, defense or other right which the County may have against the Escrow Agent, any contractor or anyone else for any reason whatsoever;

(ii) any insolvency, bankruptcy, reorganization or similar proceedings by the County;

(iii) abatement through damage, destruction or non-availability of the Project; or

 (iv) any other event or circumstance whatsoever, whether or not similar to any of the foregoing.

Section 3.5 Estoppel.

The County hereby certifies, recites and declares that all things, conditions and acts required by the constitution and statutes of the State of Oregon and by this Financing Agreement and the Escrow Agreement to exist, to have happened and to have been performed precedent to and in the execution and the delivery of this Financing Agreement, do exist, have happened and have been performed in due time, form and manner, as required by law, and that this Financing Agreement is a valid and binding obligation of the County which is enforceable against the County in accordance with its terms, except to the extent that enforceability may be limited by applicable bankruptcy, insolvency, fraudulent conveyance, reorganization, moratorium or other laws or judicial decisions or principles of equity relating to or affecting the enforcement of creditors' rights or contractual obligations generally.

ARTICLE IV. ASSIGNMENT

Section 4.1 By the Escrow Agent.

The Escrow Agent may assign its rights under this Financing Agreement only as specifically permitted by the Escrow Agreement.

Section 4.2 By the County.

The rights and obligations of County under this Financing Agreement may be assigned or transferred to any entity which succeeds or replaces the County, or any entity into which the County may

Page 5 - Tax-Exempt Financing Agreement

be merged, but only if the assignee or transferee assumes all of the County's obligations under this Financing Agreement. The rights and obligations of County under this Financing Agreement shall not otherwise be assigned or transferred.

ARTICLE V. TITLE; FUTURE ENCUMBRANCES AND PARITY OBLIGATIONS

Section 5.1 Title.

The Escrow Agent agrees that the County shall be entitled to exclusive possession and enjoyment of the Project while this Financing Agreement is in effect, without interference from the Escrow Agent or the Owners. THE ESCROW AGENT SHALL HAVE NO MORTGAGE, SECURITY INTEREST OR OTHER RIGHT TO THE PROJECT.

Section 5.2 Future Encumbrances and Parity Obligations.

The Obligations are not secured by any interest in the Project and the County reserves the right to sell, lease or grant other interests in the Project, subject only to the County's obligations under Section 2.1 herein. The County reserves the right to commit its full faith and credit and available general funds for other purposes without limitation.

Section 5.3 Maintenance; Modification; Taxes; Insurance and Other Matters.

The County will pay, or cause to be paid, all taxes, insurance and other governmental charges that are lawfully assessed or levied against the Project. The County will also pay, when due, all utility charges incurred in the operation, maintenance, use occupancy and upkeep of the Project.

The County has the sole responsibility to maintain, repair and make improvements or additions to the Project.

The Escrow Agent shall have no obligation to maintain or modify the Project, or to pay any taxes, fees or charges associated with the Project or to obtain insurance coverage for the Project, or to take any action related to the Project except actions specifically required by this Financing Agreement or the Escrow Agreement.

Section 5.4 Substitution.

The County may substitute for any item of property constituting a portion of the Project acquired under this Financing Agreement another item of real or personal property provided such substitution will not adversely affect the exemption of the interest component of Financing Payments from federal income taxation. The County shall be responsible for all costs and expenses, including counsel fees, of the Trustee in connection with any such substitution.

ARTICLE VI. EVENTS OF DEFAULT AND REMEDIES

Section 6.1 Events of Default Defined.

(a) The following shall be events of default under this Financing Agreement and the terms "events of default" and "default" shall mean, whenever they are used in this Financing Agreement, any one or more of the following events:

The County's failure to pay the Financing Payments, when due;

Page 6 - Tax-Exempt Financing Agreement

(ii) The County's failure to comply with any other covenant, condition or agreement of the County under the Agreements for a period of sixty (60) days after written notice thereof from the Escrow Agent absent an extension of time by the Escrow Agent;

(iii) The commencement by the County of a voluntary case under any applicable bankruptcy, insolvency or other similar law now or hereafter in effect or an assignment by the County for the benefit of its creditors, or the entry by the County into an agreement of composition with creditors, or the taking of any action by the County in furtherance of any of the foregoing; or

(iv) Any statement, representation or warranty made by the County in or pursuant to the Financing Agreement or Escrow Agreement shall have proven to be false, incorrect, misleading or breached in any material respect on the date when made.

Section 6.2 Remedies on Default.

(a) Whenever any event of default referred to in Section 6.1 herein shall have happened and be continuing, the Escrow Agent shall have the right, at its sole option without any further demand or notice, to exercise any remedy described in Section 9.2 of the Escrow Agreement.

(b) The Escrow Agent shall exercise its rights hereunder only in accordance with the Escrow Agreement. No remedy referred to in this Section 6.2 is exclusive, but each shall be cumulative and in addition to any other remedy referred to herein or otherwise available to the Escrow Agent at law or in equity. In the event that the Escrow Agent exercises or begins to exercise any one or more of such remedies, such action shall not preclude the simultaneous or later exercise by the Escrow Agent of any other remedies. No express or implied waiver by the Escrow Agent of an event of default shall constitute a waiver of any other or subsequent event of default.

ARTICLE VII. MISCELLANEOUS

Section 7.1 Notices.

Teta di Estato Associa

(a) All written notices to be given under this Escrow Agreement to any party to this Escrow Agreement shall be given via mail or via facsimile to the following addressees (unless the addressee has previously notified the other party in writing of a change in address):

TEAL ALL COMMAN

If to the Escrow Agent:		If to the County		
U.S. Bank National Association		Multnomah County		
555 SW Oak Street, PD-OR-P6TD		501 SE Hawthorne Blvd., Suite 531		
Portland, Oregon 97204		Portland, Oregon 97214-3501		
		Attn: Chief F	inancial Officer	
Telephone:	(503) 275-5708			
Facsimile:	(503) 275-5738	Telephone:	(503) 988-3312	
		Facsimile:	(503)	

(b) All notices, obligations or other communications hereunder shall be sufficiently given and shall be deemed given when delivered via facsimile or mailed by registered mail (return receipt requested), postage prepaid.

Page 7 – Tax-Exempt Financing Agreement

Section 7.2 Binding Effect.

This Financing Agreement shall inure to the benefit of and shall be binding upon the Escrow Agent and the County and their respective successors and assigns.

Section 7.3 Severability.

In the event any provisions of this Financing Agreement shall be held invalid or unenforceable by any court of competent jurisdiction, such holding shall not invalidate or render unenforceable any other provisions hereof.

Section 7.4 Amendments.

This Financing Agreement may be amended only as provided in the Escrow Agreement.

Section 7.5 Applicable Law.

This Financing Agreement shall be governed by and construed in accordance with the laws of the State of Oregon. Any action regarding this Financing Agreement or the transactions contemplated hereby shall be brought in an appropriate court for the Multnomah County, Oregon.

Section 7.6 Headings.

The headings, titles and table of contents in this Financing Agreement are provided for convenience and shall not affect the meaning, construction or effect of this Escrow Agreement. All references herein to Sections, and other subdivisions which do not specify the document in which the subdivision is located shall be construed as references to this Financing Agreement.

Section 7.7 Execution in Counterparts.

This Financing Agreement may be simultaneously executed in several counterparts, each of which shall be an original and all of which shall constitute but one and the same instrument.

(REMAINDER OF PAGE LEFT BLANK INTENTIONALLY)

Page 8 - Tax-Exempt Financing Agreement

IN WITNESS WHEREOF, the Escrow Agent has executed this Financing Agreement in its corporate name by its duly authorized officer and the County has caused this Financing Agreement to be executed in its name by its duly authorized officer, all as of the date first above written.

U.S. BANK NATIONAL ASSOCIATION, as Escrow Agent

Ву: ____

Authorized Officer

MULTNOMAH COUNTY, OREGON, as County

By: _

Mark Campbell, Chief Financial Officer

EXHIBIT A

BOND DEBT SERVICE

Multnomah County Full Faith and Credit Obligations, Series 2012 (Sellwood Bridge) Final Pricing Numbers

 Dated Date
 12/13/2012

 Delivery Date
 12/13/2012

Annua Debt Service	Debt Service	Interest	Coupon	Principal	Period Ending
2,532,646.67	2,532,646.67	2,532,646.67			06/01/2013
	2,713,550.00	2,713,550.00			12/01/2013
9,472,100.00	6,758,550.00	2,713,550.00	3.000%	4,045,000	06/01/2014
	2,652,875.00	2,652,875.00			12/01/2014
9,470,750.00	6,817,875.00	2,652,875.00	4.000%	4,165,000	06/01/2015
	2,569,575.00	2,569,575.00	-		12/01/2015
9,469,150.00	6,899,575.00	2,569,575.00	5.000%	4,330,000	06/01/2016
 OK 1755 	2,461,325.00	2,461,325.00			12/01/2016
9,472,650.00	7,011,325.00	2,461,325.00	5.000%	4,550,000	06/01/2017
	2,347,575.00	2,347,575.00	-	a const	12/01/2017
9,470,150.00	7,122,575.00	2,347,575.00	5.000%	4,775,000	06/01/2018
	2,228,200.00	2,228,200.00	-		12/01/2018
9,471,400.00	7,243,200.00	2,228,200.00	5.000%	5,015,000	06/01/2019
	2,102,825.00	2,102,825.00	÷	-	12/01/2019
9,470,650.00	7,367,825.00	2,102,825.00	5.000%	5,265,000	06/01/2020
	1,971,200.00	1,971,200.00			12/01/2020
9,472,400.00	7,501,200.00	1,971,200.00	5.000%	5,530,000	06/01/2021
	1,832,950.00	1,832,950.00			12/01/2021
9,470,900.00	7,637,950.00	1,832,950.00	5.000%	5,805,000	06/01/2022
	1,687,825.00	1,687,825.00	-		12/01/2022
9,470,650.00	7,782,825.00	1,687,825.00	5.000%	6,095,000	06/01/2023
	1,535,450.00	1,535,450.00			12/01/2023
9,470,900.00	7,935,450.00	1,535,450.00	5.000%	6,400,000	06/01/2024
	1,375,450.00	1,375,450.00		-	12/01/2024
9,470,900.00	8,095,450.00	1,375,450.00	5.000%	6,720,000	06/01/2025
	1,207,450.00	1,207,450.00			12/01/2025
9,469,900.00	8,262,450.00	1,207,450.00	5.000%	7,055,000	06/01/2026
	1,031,075.00	1,031,075.00	-		12/01/2026
9,472,150.00	8,441,075.00	1,031,075.00	4.000%	7,410,000	06/01/2027
	882,875.00	882,875.00			12/01/2027
9,470,750.00	8,587,875.00	882,875.00	4.000%	7,705,000	06/01/2028
	728,775.00	728,775.00	-		12/01/2028
9,472,550.00	8,743,775.00	728,775.00	4.000%	8,015,000	06/01/2029
	568,475.00	568,475.00	-		12/01/2029
9,471,950.00	8,903,475.00	568,475.00	4.000%	8,335,000	06/01/2030
	401,775.00	401,775.00			12/01/2030
9,468,550.00	9,066,775.00	401,775.00	3.000%	8,665,000	06/01/2031
	271,800.00	271,800.00	-		12/01/2031
9,468,600.00	9,196,800.00	271,800.00	3.000%	8,925,000	06/01/2032
	137,925.00	137,925.00			12/01/2032
9,470,850.00	9,332,925.00	137,925.00	3.000%	9,195,000	06/01/2033
191,950,546.67	191,950,546.67	63,950,546.67		128,000,000	

Signature Page to Tax-Exempt Financing Agreement

Page 1 - Exhibit A - Financing Payments Schedule

EXHIBIT B

PREPAYMENT PROVISIONS

MULTNOMAH COUNTY, OREGON

FULL FAITH AND CREDIT OBLIGATIONS SERIES 2012

FINANCING AMOUNT: \$128,000,000

Prepayment Provisions

Optional Prepayment. The Obligations maturing in years 2014 through 2022, inclusive, are not subject to optional prepayment prior to maturity. The Obligations maturing on June 1, 2023 and on any date thereafter are subject to prepayment at the option of the County prior to their stated maturity dates at any time on or after June 1, 2022, as a whole or in part, and if in part, with maturities to be selected by the County at a price of par, plus accrued interest, if any, to the date of prepayment.

For as long as the Obligations are in book-entry only form, if fewer than all of the Obligations of a maturity are called for prepayment, the selection of Obligations within a maturity to be redeemed shall be made by DTC in accordance with its operational procedures then in effect. If the Obligations are no longer held in book-entry only form, then the Escrow Agent would select Obligations for prepayment by lot.

Page 1 - Exhibit B - Prepayment Provisions

(This page left blank intentionally)

ESCROW AGREEMENT

between

U.S. BANK NATIONAL ASSOCIATION

"Escrow Agent"

and

MULTNOMAH COUNTY, OREGON

"County"

Relating to:

MULTNOMAH COUNTY, OREGON

\$128,000,000 FULL FAITH AND CREDIT OBLIGATIONS SERIES 2012

DATED: DECEMBER 13, 2012

HAWKINS DELAFIELD & WOOD LLP

TABLE OF CONTENTS

ARTICLE I.	DEFINITIONS; RECITALS; AND TRANSFER OF RIGHTS	1
Section 1.1	Definitions	1
Section 1.2	Recitals	3
ARTICLE II.	THE SERIES 2012 FULL FAITH AND CREDIT OBLIGATIONS	3
Section 2.1	Authorization, Delivery and Terms of Obligations	
Section 2.2	Payment of Obligations	4
Section 2.3	Book-Entry Only System.	
Section 2.4	Form of Obligations.	5
Section 2.5	Execution.	5
Section 2.6	Registration of Transfer and Exchange	5
Section 2.7	Mutilated, Lost, Destroyed or Stolen Obligations	6
Section 2.8	Execution of Documents.	6
Section 2.9	Obligation Register.	6
Section 2.10	Prepayment	
Section 2.11	Provisions for Printed Obligations.	
ARTICLE III.	ACCOUNTS	
Section 3.1	Obligation Payment Account.	
Section 3.2	Additional Charges.	
Section 3.3	Deposits at Closing.	
ARTICLE IV.	MONEYS IN FUNDS; INVESTMENT	9
Section 4.1	Moneys and Investments Held in Escrow.	9
Section 4.2	Investments Authorized.	
Section 4.3	Accounting	10
Section 4.4	Allocation of Earnings.	10
Section 4.5	Disposition of Investments	10
Section 4.6	Deposit and Investment of Moneys in Accounts.	
ARTICLE V.	THE ESCROW AGENT	11
Section 5.1	Compensation of the Escrow Agent	11
Section 5.2	Removal of Escrow Agent.	
Section 5.3	Resignation of Escrow Agent	
Section 5.4	Merger or Consolidation.	
Section 5.5	Acceptance of Appointment by Successor Escrow Agent	
Section 5.6	Duties and Responsibilities of the Escrow Agent Prior to and During Default	
Section 5.7	Protection and Rights of the Escrow Agent.	
Section 5.8	Indemnification	
ARTICLE VI.	CONCERNING THE OBLIGATION OWNERS	
Section 6.1	Evidence of Action Taken by Owners.	
Section 6.2	Action Taken by Owners Irrevocable.	
Section 6.3	Certain Obligations Disregarded	
ARTICLE VII.		
Section 7.1	Limitations.	
Section 7.2	Supplemental Escrow Agreement Without Consent of Owners.	
Section 7.3	Supplemental Escrow Agreement with Consent of the Owners.	
Section 7.4	Effect of Supplemental Escrow Agreement.	
Section 7.5	Amendments to Financing Agreement Not Requiring Consent of Owners	
Section 7.6	Amendments to Financing Agreement Requiring Consent of the Owners	

ARTICLE VII	I. COVENANTS; NOTICES	
Section 8.1	Compliance With and Enforcement of Financing Agreement	
Section 8.2	Notice in Event of Late Financing Payment.	
Section 8.3	Notice of Default	
Section 8.4	Tax Covenants	
Section 8.5	Prosecution and Defense of Suits	19
Section 8.6	Further Assurances	
ARTICLE IX.	EVENTS OF DEFAULT	
Section 9.1	Events of Default.	
Section 9.2	Remedies on Default	
Section 9.3	No Remedy Exclusive	
Section 9.4	Agreement to Pay Attorneys' Fees and Expenses	
Section 9.5	No Additional Waiver Implied by One Waiver.	
Section 9.6	Application of Moneys Upon Default	
Section 9.7	Action by Owners	
ARTICLE X.	LIMITATION OF LIABILITY	
Section 10.1	Limited Liability of County.	
Section 10.2	No Liability of County for Escrow Agent Performance.	
Section 10.3	No Liability of Escrow Agent for Financing Payments by County	
Section 10.4	Opinion of Counsel; Experts	
Section 10.5	Limitation of Rights to Parties and Owners	
ARTICLE XI.	MISCELLANEOUS	
Section 11.1	Defeasance.	
Section 11.2	Notices.	
Section 11.3	Applicable Law.	
Section 11.4	Partial Invalidity	
Section 11.5	Binding Effect; Successors	
Section 11.6	Headings	
Section 11.7	Execution in Counterparts	

EXHIBIT A - Form of Full Faith and Credit Obligation EXHIBIT B – Prepayment Provisions

ESCROW AGREEMENT

THIS ESCROW AGREEMENT, dated as of December 13, 2012, is entered into by and between U.S. BANK NATIONAL ASSOCIATION, having corporate trust offices in Portland, Oregon and being qualified to accept and administer the trusts hereby created, as escrow agent (the "Escrow Agent"), and the MULTNOMAH COUNTY, OREGON (the "County"). The parties hereby agree as follows:

ARTICLE I. DEFINITIONS; RECITALS; AND TRANSFER OF RIGHTS

Section 1.1 Definitions.

Unless the context clearly requires otherwise, capitalized terms not defined in this Section 1.1 shall have the meanings defined for such terms in the Financing Agreement. Capitalized terms used in this Escrow Agreement which are defined in this Section 1.1 shall have the following meanings, unless the context clearly requires otherwise:

"Additional Charges" means the amounts specified as such pursuant to Section 3.2 of the Financing Agreement.

"Beneficial Owner" means the Beneficial Owner of the Obligations as described in Section 2.3(c) herein.

"Business Day" means any day other than a Saturday, Sunday or a day on which the Escrow Agent is authorized by law to remain closed.

"Closing Date" means December 13, 2012.

"Code" means the Internal Revenue Code of 1986, as amended, including regulations, rulings and judicial decisions promulgated thereunder.

"County" means Multnomah County, Oregon, or its successors.

"County's Representative" means the Chief Financial Officer, or his designee, to act under this Escrow Agreement or the Financing Agreement.

"Defeasance Obligations" means direct obligations of the United States of America or obligations the principal of and interest on which are unconditionally guaranteed by the United States of America.

"Escrow Agent" means the entity serving as escrow agent under this Escrow Agreement, which as of the date of this Escrow Agreement, is U.S. Bank National Association.

"Escrow Agreement" means this Escrow Agreement, as it may be amended and supplemented.

"Event of Default" has the meaning defined for that term in Section 9.1 of this Escrow Agreement.

Page 1 - Escrow Agreement

"Financing Agreement" means the Tax-Exempt Financing Agreement for the Project which is dated as of December 13, 2012 and is signed by the Escrow Agent and the County, including the exhibits attached thereto, as it may be amended and supplemented.

"Financing Payments" means the installment payments of principal and interest which the County is required to make under the Financing Agreement to repay the Financing Amount. "Financing Payments" includes both the scheduled payments and any permitted prepayments of those scheduled payments.

"Fiscal Year" means each year beginning on July 1 and ending on the following June 30.

"Obligation Register" or "Register" means the records kept for the registration of Obligations by the Escrow Agent pursuant to Section 2.9 herein.

"Obligations" means the Full Faith and Credit Obligations, Series 2012 authorized by Section 2.1 herein.

"Outstanding" means, when used as of any particular time with respect to Obligations, all Obligations theretofore executed by the Escrow Agent and registered and delivered by the Escrow Agent under this Escrow Agreement except:

 Obligations previously canceled by the Escrow Agent or surrendered to the Escrow Agent for cancellation;

(ii) Obligations for the payment or prepayment of which funds or Defeasance Obligations in the necessary amount have previously been deposited with the Escrow Agent (whether upon or prior to the maturity or prepayment date of such Obligations); and,

(iii) Obligations in lieu of or in exchange for which other Obligations have previously been executed and delivered by the Escrow Agent pursuant to Section 2.7 herein.

"Owner" means the person in whose name an Outstanding Obligation is registered as of the Record Date.

"Payment Account" means the Full Faith and Credit Obligations, Series 2012 Payment Account established pursuant to Section 3.1 herein.

"Payment Date" means each June 1 and December 1, as provided in Exhibit A to the Financing Agreement, or the date on which any Financing Payment will be prepaid in accordance with this Escrow Agreement and the Financing Agreement.

"Project" means the real and personal property described in the Resolution.

"Qualified Investments" means the investments in which the County may invest surplus funds pursuant to Oregon Revised Statutes Section 294.035, as amended from time to time.

"Record Date" means the fifteenth day of the month preceding a month in which a Payment Date occurs, whether or not such date is a Business Day.

"Registered Owner" means the Registered Owner as described in Section 2.3 herein.

Page 2 - Escrow Agreement

"Registrar" means the Escrow Agent, serving as Escrow Agent and Paying Agent hereunder.

"Resolution" means Resolution No. 2012-178 adopted by the Board of County Commissioners on October 18, 2012, as it may be amended.

"Special Counsel" means Hawkins Delafield & Wood LLP, or other nationally recognized bond counsel appointed by the County.

Section 1.2 Recitals.

(a) County's Recitals.

(i) The County is authorized by ORS 271.390 and ORS 287A.360 to enter into financing agreements to finance or refinance any real or personal property that the Board of Commissioners of the County (the "Board") determines is needed.

(ii) The County Board adopted its authorizing Resolution and has determined that the Project being financed is needed, and the Escrow Agent and the County have entered into the Financing Agreement in which the Escrow Agent has agreed to finance certain amounts to the County, and the County has agreed to borrow those amounts from the Escrow Agent to finance the Project.

(iii) The County enters into this Escrow Agreement to provide for the issuance of the Obligations which will be paid from Financing Payments the County makes under the Financing Agreement.

(b) The Escrow Agent recites that it has placed its rights under the Financing Agreement, including the right to receive Financing Payments, in escrow for the benefit of the Owners of the Obligations, that it accepts its obligations and responsibilities under this Escrow Agreement and the Financing Agreement and has agreed to execute and deliver the County's Full Faith and Credit Obligations, Series 2012 evidencing proportionate interests in the Financing Payments. The Escrow Agent further recites that it is not in violation of any provision of its charter or bylaws, any applicable law or regulation, any order of a court or administrative body, or any agreement or other instrument to which it is a party or by which it presently is bound.

(c) The County and the Escrow Agent hereby agree that the following rights shall be held in escrow exclusively for the proportionate benefit of the Owners as provided in this Escrow Agreement:

(i) all rights of the Escrow Agent under the Financing Agreement (except for the Escrow Agent's right to payment from Additional Charges), and,

(ii) all rights of the Escrow Agent and the County to amounts in the Payment Account.

ARTICLE II. THE SERIES 2012 FULL FAITH AND CREDIT OBLIGATIONS

Section 2.1 Authorization, Delivery and Terms of Obligations.

(a) The Obligations shall be dated, shall mature on the dates and in the stated principal amounts, and shall bear interest as shown in Exhibit A to the Financing Agreement. Interest shall be calculated on the basis of a 360-day year comprised of twelve 30-day months.

Page 3 - Escrow Agreement

(b) The Escrow Agent is hereby authorized to register, execute, authenticate and deliver the Obligations in substantially the form shown in Exhibit A, attached hereto, to DTC. The Obligations shall be numbered serially and shall be signed by manual or facsimile signature of an authorized officer of the Escrow Agent. The Escrow Agent agrees to apply the Financing Payments as provided in this Escrow Agreement.

Section 2.2 Payment of Obligations.

(a) Each Obligation represents an ownership interest in and a right to receive:

(i) a proportionate share of the principal component of the Financing Payments due on the maturity date of that Obligation, plus

 a proportionate share of the interest components of the Financing Payments which are allocable to that principal component.

(b) The County shall pay the Financing Payments to the Escrow Agent in immediately available funds as provided in the Financing Agreement. The Escrow Agent shall transfer the Financing Payments to the Owners as provided in Section 2.2(c) below.

(c) While the Obligations are held in book-entry form, the Escrow Agent shall transfer Financing Payments to the Owners as set forth in the rules and procedures of The Depository Trust Company (the "Depository"). If the Obligations cease to be a book-entry only issue, the Escrow Agent shall transfer Financing Payments on such Payment Date by check or draft mailed to such Owner at the address as it appears on the obligation register or at such address as is furnished to the Escrow Agent in writing by such Owner or, at the written request to the Escrow Agent of any Registered Owner of Obligations in the aggregate principal amount of at least \$100,000, by electronic transfer in immediately available funds, such request to be signed by such Owner, containing the name of the bank (which shall be in the continental United States), its address, its ABA routing number and the account number to which credit shall be made and be filed with the Escrow Agent no later than ten (10) Business Days before the applicable Record Date preceding such Payment Date. If payment is due on a day that is not a Business Day, payment was due.

Section 2.3 Book-Entry Only System.

(a) The Obligations shall be initially executed and delivered as a book-entry only security issue with no Obligations being made available to the Owners in accordance with the blanket letter of representations the County has filed with the Depository. While the Obligations are in book-entry form, the Obligations shall be subject to the rules and procedures of the Depository.

(b) If the Depository determines not to continue to act as securities depository for the Obligations, or the County determines that the Depository shall no longer so act, then the County will discontinue the book-entry-only system with the Depository. If the County fails to designate another qualified securities depository to replace the Depository or elects to discontinue use of a book-entry-only system, the Obligations shall no longer be a book-entry-only issue but shall be registered in the registration books maintained by the Escrow Agent in the name of the Owner as appearing on the Obligations in accordance with the provisions of this Section 2.3. The Escrow Agent shall authenticate and deliver printed Obligations to such Owners at the expense of the County.

Page 4 - Escrow Agreement

(c) While the Obligations are in book entry form, the County and the Escrow Agent shall have no responsibility or obligation to any participant or correspondent of the depository or to any Beneficial Owner for:

 the accuracy of the records of the depository, its nominee or any participant, correspondent or Beneficial Owner with respect to any ownership interest in the Obligations;

 the delivery to any participant, correspondent, Beneficial Owner or any other person, other than an Owner as shown in the registration books maintained by the Escrow Agent, of any notice or consent with respect to the Obligations, including any notice of prepayment;

(iii) the selection by the depository of the beneficial interest in Obligations to be prepaid if the County prepays the Obligations in part; or

(iv) the payment to any participant, correspondent, or any other person other than the Owner of the Obligations as shown in the registration books maintained by the Escrow Agent, of any amount with respect to principal, premium, if any, or interest with respect to the Obligations.

(d) Notwithstanding the book-entry-only system, the County and the Escrow Agent may treat and consider the person in whose name each Obligation is registered in the registration books maintained by the Escrow Agent as the absolute owner of such Obligation for the purpose of payment of principal, premium, if any, and interest with respect to such Obligation, or for the purpose of registering transfers with respect to such Obligation, or for the purpose of registering transfers with respect to such Obligation, or for all other purposes whatsoever. The County shall pay or cause to be paid all principal, premium, if any, and interest with respect to the Obligations only to or upon the order of the Owners, as shown in the registration books maintained by the Escrow Agent and all such payments shall be valid and effective to fully satisfy and discharge the County's obligation with respect to payment thereof to the extent of the sum or sums so paid.

Section 2.4 Form of Obligations.

The Obligations shall be executed and delivered in fully registered form in denominations of \$5,000 or any integral multiple thereof within a single maturity. The Obligations and the form of assignment shall be substantially in the form set forth in Exhibit A, attached hereto. The Obligations shall be numbered beginning with R-1.

Section 2.5 Execution.

The Obligations shall be executed by and in the name of the Escrow Agent by the manual or facsimile signature of an authorized officer of the Escrow Agent and shall be authenticated by manual signature of an authorized officer of the Escrow Agent. Only Obligations which are substantially in the form set forth in Exhibit A, attached hereto, and which have been manually authenticated by the Escrow Agent shall be valid for any purpose or entitled to the benefits of this Escrow Agreement.

Section 2.6 Registration of Transfer and Exchange.

The provisions of this Section 2.6 apply only if the Obligations cease to be a book-entry only issue. The registration of any Obligation may, in accordance with its terms, be transferred upon the Obligation Register by the person in whose name it is registered, in person or by his duly authorized attorney, upon surrender of such Obligation for cancellation, accompanied by delivery of a written instrument of transfer in a form approved by the Escrow Agent and duly executed by the Owner or his or

Page 5 - Escrow Agreement

her authorized attorney. Obligations may be exchanged at the office of the Escrow Agent for a like aggregate principal amount of Obligations or other authorized denominations of the same maturity. The Escrow Agent may require the Obligation Owner requesting such exchange to pay any tax or other governmental charge required to be paid with respect to such exchange. Whenever any Obligation or Obligations shall be surrendered for registration of transfer or exchange, the Escrow Agent shall execute and deliver a new Obligation or Obligations of the same maturity, for like aggregate principal amount; provided that the Escrow Agent shall not be required to register transfers or make exchanges of:

 Obligations for a period of fifteen (15) days next preceding any selection of the Obligations to be prepaid;

- (b) any Obligations chosen for prepayment; or
- (c) Obligations for a period of fifteen days prior to any Payment Date.

Section 2.7 Mutilated, Lost, Destroyed or Stolen Obligations.

(a) If any Obligation becomes mutilated, the Escrow Agent, at the expense of the Owner of such Obligation, shall execute and deliver a new Obligation of like tenor and maturity but bearing a different number in exchange and substitution for the Obligation so mutilated, but only upon surrender to the Escrow Agent of the Obligation so mutilated. Every mutilated Obligation so surrendered to the Escrow Agent shall be canceled by it.

(b) If any Obligation is lost, destroyed or stolen, evidence of such loss, destruction or theft shall be submitted to the Escrow Agent and, if such evidence is satisfactory to the Escrow Agent and, if an indemnity satisfactory to the Escrow Agent shall be given, the Escrow Agent, at the expense of the Owner of the Obligation in question, shall execute and deliver a new Obligation of like tenor and maturity and numbered as the Escrow Agent shall determine in lieu of and in substitution for the Obligation so lost, destroyed or stolen.

(c) The Escrow Agent may require payment of an appropriate fee for each new Obligation delivered under this Section 2.7 and of the expenses which may be incurred by the Escrow Agent in carrying out the duties under this Section 2.7.

Section 2.8 Execution of Documents.

The Escrow Agent may accept any evidence of execution of documents by Owners which the Escrow Agent reasonably deems sufficient. Any request or consent of the Owner of any Obligation shall bind every future Owner of the same Obligation.

Section 2.9 Obligation Register.

The Escrow Agent will maintain the Obligation Register, and shall record the registration and transfer of all Obligations in the Obligation Register. The Obligation Register shall be open to inspection by the County during regular business hours upon reasonable notice.

Section 2.10 Prepayment.

(a) Terms of Prepayment.

The Obligations shall be subject to prepayment as provided in Exhibit B to this Escrow Agreement and Exhibit B to the Financing Agreement and notice shall be given by the County pursuant to Section 3.3(b) of the Financing Agreement.

(b) Selection of Obligations for Prepayment.

If Obligations are selected for prepayment and less than all the Outstanding Obligations will be prepaid, the Escrow Agent, unless otherwise directed by the County, shall select such Obligations for prepayment from each remaining maturity pro rata in proportion to the principal amount of Obligations in each such maturity. The Escrow Agent shall select Obligations for prepayment within a maturity by lot. The Escrow Agent shall promptly notify the County in writing of the Obligations so selected for prepayment.

(c) Notice of Prepayment (No Depository).

The provisions of this Section 2.10(c) shall apply only if the Obligations cease to be a bookentry-only issue. The Escrow Agent shall give to the Obligation Owners notice of prepayment ("Notice of Prepayment") of the Obligations at the expense of the County. Each Notice of Prepayment shall state (a) the prepayment date, (b) the place or places of prepayment (including the name and address of any prepayment agent), (c) if only a portion of the Obligations are being prepaid, the distinctive number of the Obligations of such maturity to be prepaid, (d) the Obligations or designated portions thereof (in the case of prepayment of the Obligations in part but not in whole), (e) the prepayment price, (f) the CUSIP numbers (if any) assigned to the Obligations to be prepaid and (g) the dated date of the Obligations, the interest rate and stated maturity date with respect to each Obligation to be prepaid in whole or in part. Each such Notice of Prepayment shall also state that on said date there shall become due and payable on each of said Obligations the principal amount with respect thereto (or a portion thereof in the case of an Obligation to be redeemed in part only), together with interest accrued with respect thereto to the prepayment date, and that from and after such prepayment the interest thereon shall cease to accrue, and shall require that such Obligations be then surrendered. Notice of Prepayment shall be given by mailing, first class, postage prepaid, not more than sixty (60) days nor less than thirty (30) days prior to said prepayment date, copies thereof to the County and the Owners of the Obligations whose Obligations or a portion thereof are to be prepaid.

(d) Notice of Prepayment (Depository).

The Escrow Agent shall notify the Depository of any prepayment not less than twenty (20) days prior to the prepayment, and shall provide such information in connection therewith as required by the blanket issuer letter of representations the County has filed with the Depository Trust Company.

(e) Notice of Prepayment Required by Continuing Disclosure Certificate.

In addition to the other notices of prepayment required by this Escrow Agreement, the Escrow Agent shall give notices of redemption or prepayment which are required to be provided by the County to the entities listed in the Continuing Disclosure Certificate for the Obligations.

Page 6 - Escrow Agreement

Page 7 - Escrow Agreement

(f) Partial Prepayment of Obligations.

Upon surrender of any Obligation which is not in book-entry form and is prepaid in part only, the Escrow Agent shall execute and deliver to the Owner thereof, at the expense of that Owner, a new Obligation or Obligations of authorized denominations equal in aggregate principal amount to the portion of the surrendered Obligation which is not prepaid and with the same stated interest rate and the same maturity. Such partial prepayment shall be valid upon payment of the amount thereby required to be paid to such Owner, and the County, the Escrow Agent and the Escrow Agent shall be released and discharged from all liability to the extent of such payment.

(g) Effect of Prepayment.

If notice of prepayment has been given as provided in this Section 2.10, and the moneys for the prepayment (including the interest to the applicable date of prepayment) have been set aside in the Payment Account, the Obligations shall become due and payable on the date of prepayment upon presentation and surrender thereof at the office or offices specified in said notice, and interest with respect to the Obligations shall cease to accrue after the date fixed for prepayment. All moneys held by or on behalf of the Escrow Agent for the prepayment of Obligations shall be held in trust for the account of the Owners of the Obligations so to be prepaid. All Obligations paid at maturity or prepaid prior to maturity pursuant to the provisions of this Section 2.10, if any, shall be canceled upon surrender thereof.

Failure to give notice or any defect in notices shall not affect the validity of the proceedings for the prepayment of the Obligations or portions thereof with respect to which no such failure or defect has occurred.

Section 2.11 Provisions for Printed Obligations.

If the County discontinues use of the book-entry only system or termination thereof occurs without designation of a new qualified securities depository, then the provisions of this Section 2.11 shall apply to the Obligations. Upon receipt of a printed Obligation, the Beneficial Owner shall become the Registered Owner. The principal with respect to such Obligations shall be payable upon presentation at the office of the Escrow Agent.

ARTICLE III. ACCOUNTS

Section 3.1 Obligation Payment Account.

The Escrow Agent shall establish a special account designated as the "Full Faith and Credit Obligations, Series 2012 Payment Account" which is defined in this Escrow Agreement as the "Payment Account." The Escrow Agent shall keep the Payment Account separate and apart from all other funds and moneys held by it and shall administer and maintain the Payment Account as provided in this Escrow Agreement.

(a) To secure the payment of Financing Payments, three (3) Business Days preceding each Payment Date, the County shall transfer the deposits described in Section 3.2(b)(i) of the Financing Agreement to the Escrow Agent. The Escrow Agent shall credit these deposits in the Payment Account.

(b) On each Payment Date the Escrow Agent shall withdraw from the Payment Account and transfer to Owners an amount equal to the principal and interest components of the Financing Payment due and payable on such Payment Date, but solely from moneys on deposit in the Payment Account.

Page 8 - Escrow Agreement

(c) Subject to the provisions of Section 9.6 hereof, if on any Payment Date, the amount of the Financing Payment then due and payable exceeds the amounts deposited with the Escrow Agent and available therefor, the Escrow Agent shall pay to the Owners the moneys on hand, and the Escrow Agent shall paply such money first to the payment of the interest component, which shall be distributed by the Escrow Agent pro rata among the Owners if necessary, and second, to the payment of the principal component, which shall be distributed by the Escrow Agent pro rata among the Owners if necessary.

(d) Any amounts in the Payment Account in excess of the amount necessary to pay the principal and interest components of the Financing Payments shall be retained in the Payment Account and upon written direction of the County, shall be invested until needed for payment of the Obligations; the excess and any earnings thereon shall be credited against the deposits due from the County as provided in Section 3.2(b)(ii) of the Financing Agreement. The Escrow Agent shall provide the County, not less than thirty (30) days before each date a deposit is required under Section 3.2(b) of the Financing Agreement, an invoice which sets forth the amount of the next deposit.

(e) Any surplus remaining in the Payment Account after payment of all Financing Payments and all Obligations Outstanding and payment of any applicable fees and expenses of the Escrow Agent, or provision for such prepayment or payment of all Financing Payments having been made to the satisfaction of the Escrow Agent in accordance with Section 11.1 herein, shall be remitted to the County.

Section 3.2 Additional Charges.

If the Escrow Agent receives Additional Charges pursuant to the Financing Agreement, such Additional Charges shall be applied by the Escrow Agent solely to the payment of any costs in respect of which such Additional Charges were received, and shall not be commingled in any way with any other funds received by the Escrow Agent pursuant to the Financing Agreement or this Escrow Agreement, except as provided above.

Section 3.3 Deposits at Closing.

Proceeds of the Obligations received by the County will be deposited with the County and used for financing the Project and costs relating to the issuance of the Obligations. The County hereby agrees to establish a system for tracking such funds and such funds shall be invested in accordance with County investment policies.

ARTICLE IV. MONEYS IN FUNDS; INVESTMENT

Section 4.1 Moneys and Investments Held in Escrow.

The moneys and investments held by the Escrow Agent under this Escrow Agreement are irrevocably held in escrow for the purposes herein specified, and such moneys and any other income or interest earned thereon shall be expended only as provided in this Escrow Agreement, and shall not be subject to levy or attachment or lien by or for the benefit of any creditor of the County, the Escrow Agent or any Owner.

Section 4.2 Investments Authorized.

(a) Moneys held by the Escrow Agent hereunder shall be invested and reinvested by the Escrow Agent in Qualified Investments as directed in writing by the County. If the County notifies the Escrow Agent verbally, the County shall promptly confirm its notification and instructions in writing. In

Page 9 - Escrow Agreement

the event the Escrow Agent does not receive written direction regarding investments, then the deposits will not be invested.

(b) Qualified Investments in the Payment Account shall mature on or before the date the amounts invested are required for use under this Escrow Agreement. The Escrow Agent shall not be liable for any gain or loss of funds on any investment made in accordance with the instructions from the County.

(c) The Escrow Agent may purchase or sell from itself or any affiliate, as principal or agent, investments authorized by this Section 4.2 and which shall be entitled to its customary fee. Such investments and reinvestments shall be made giving full consideration for the time at which funds are required to be available. The Escrow Agent may act as purchaser or agent in the making or disposing of any investment.

(d) The County acknowledges that regulations of the Comptroller of the Currency grant the County the right to receive brokerage confirmations of the security transactions as they occur. The County specifically waives such notification to the extent permitted by law and will receive periodic cash transaction statements from the Escrow Agent which will detail all investment transactions.

Section 4.3 Accounting.

The Escrow Agent shall furnish to the County, at least annually, an accounting of each fund and account and of all investments made by the Escrow Agent. Except as provided in Section 5.6 herein, the Escrow Agent shall not be responsible or liable for any loss suffered in connection with any investment of funds made by it in accordance with this Escrow Agreement.

Section 4.4 Allocation of Earnings.

Interest earnings and investment income on moneys held by the Escrow Agent shall inure to the benefit of the County, but shall be held by the Escrow Agent for application as provided in this Escrow Agreement and the Financing Agreement. Any interest or investment income earned on moneys deposited in the Payment Account shall be credited to the Payment Account.

Section 4.5 Disposition of Investments.

The Escrow Agent may sell at the then current market price, or present for prepayment, any Qualified Investment so purchased by the Escrow Agent whenever it shall be necessary to provide moneys to meet any required payment, transfer, withdrawal or disbursement from the Payment Account, and, except as provided in Section 5.6 herein, the Escrow Agent shall not be liable or responsible for any loss resulting from the disposition of such investment. The County may instruct the Escrow Agent at any time to sell any Qualified Investment which may be sold at a profit; proceeds of such sale shall be deposited in the account to which the Qualified Investment was credited.

Section 4.6 Deposit and Investment of Moneys in Accounts.

The Escrow Agent may commingle any of the funds held by it pursuant to this Escrow Agreement in a separate fund or funds for investment purposes; provided, however, that all funds or accounts held by the Escrow Agent hereunder shall be accounted for separately notwithstanding such commingling by the Escrow Agent.

Page 10 - Escrow Agreement

ARTICLE V. THE ESCROW AGENT

Section 5.1 Compensation of the Escrow Agent.

The County shall from time to time pay to the Escrow Agent reasonable compensation for its services and will pay or reimburse Escrow Agent upon its request for all reasonable expenses, disbursements and advances made by the Escrow Agent in accordance with the provisions of this Escrow Agreement (including the reasonable expenses and fees of its counsel and agents), except any such expense, disbursement or advance as may arise from its negligence or bad faith. Fees for the Escrow Agent's services shall be those specified in the contract between the County and the Escrow Agent. The Escrow Agent shall also be entitled to receive extraordinary fees and its extraordinary expenses if it is requested to render services in connection with a default or under circumstances not provided for in this Escrow Agreement.

Section 5.2 Removal of Escrow Agent.

(a) The Escrow Agent may be removed and a successor Escrow Agent appointed:

(i) by the County at any time if, in the good faith opinion of the County, expressed in writing and delivered to the Escrow Agent and the successor Escrow Agent, it would not be materially adverse to the interests of the Owners of the Obligations that the Escrow Agent be removed and a successor Escrow Agent appointed, or

(ii) at any time by written demand thereof filed with the Escrow Agent and the successor Escrow Agent by the Owners of a majority in aggregate principal amount of all Obligations Outstanding. Such removal shall become effective upon acceptance of appointment by the successor Escrow Agent.

(b) Any successor Escrow Agent appointed pursuant to the provisions of this section shall:

 be a trust company or bank in good standing, duly authorized to exercise trust powers and subject to examination by federal or state authority,

 have substantial prior experience as a Escrow Agent for the benefit of the owners of municipal debt securities; and,

(iii) be a bank or trust company having (either singly or together with its parent holding company) a combined capital (exclusive of borrowed capital) and surplus of at least Seventy-Five Million Dollars (\$75,000,000) and subject to supervision or examination by federal or state authority.

Section 5.3 Resignation of Escrow Agent.

(a) The Escrow Agent or any successor may at any time resign by giving written notice to the County and by giving notice by first-class mail to the Owners of its intention to resign and of the proposed date of resignation, which shall be a date not less than sixty (60) days after the mailing of such notice, unless an earlier resignation date and the appointment of a successor Escrow Agent shall have been or are approved by the Owners of a majority in aggregate dollar amount of the Obligations then Outstanding.

Page 11 - Escrow Agreement

(b) Upon receiving such notice of resignation, the County shall promptly appoint a successor Escrow Agent by an instrument in writing; provided, however, that if the County fails to appoint a successor Escrow Agent within thirty (30) days following receipt of such written notice of resignation, the Owners of a majority in aggregate principal amount of all Obligations Outstanding may appoint a successor Escrow Agent and if the Owners fail to appoint a successor Escrow Agent, within thirty (30) days following the expiration of such initial 30-day period, the resigning Escrow Agent may petition the appropriate court having jurisdiction to appoint a successor Escrow Agent.

(c) Notwithstanding any other provision of this Escrow Agreement, no removal, resignation or termination of the Escrow Agent shall take effect until a successor shall be appointed.

Section 5.4 Merger or Consolidation.

Any company or national banking association into which the Escrow Agent may be merged or converted or with which it may be consolidated or any company or national banking association resulting from any merger, conversion or consolidation to which it shall be a party or any company or national banking association to which the Escrow Agent may sell or transfer all or substantially all of its corporate trust business, provided such company shall be eligible under Section 5.2(b) of this Agreement, shall be the successor to such Escrow Agent without the execution or filing of any paper or further act, anything herein to the contrary notwithstanding.

Section 5.5 Acceptance of Appointment by Successor Escrow Agent.

(a) Any successor Escrow Agent appointed as provided in Section 5.3 or Section 5.4 above shall execute, acknowledge and deliver to the County and to its predecessor Escrow Agent an instrument accepting its appointment, and the appointment shall take effect on execution of that acceptance. Upon request of any successor Escrow Agent, the County and the prior Escrow Agent shall execute any documents the successor Escrow Agent may reasonably require to confirm its rights and powers under this Escrow Agreement and the Financing Agreement.

(b) Upon acceptance of appointment by a successor Escrow Agent as provided in this Section 5.5, the successor Escrow Agent shall mail, first class, postage prepaid, notice of its appointment to the Owners.

Section 5.6 Duties and Responsibilities of the Escrow Agent Prior to and During Default.

(a) The Escrow Agent undertakes, prior to the occurrence of an Event of Default and after the curing or waiving of all Events of Default which may have occurred, to perform such duties and only such duties as are specifically set forth in this Escrow Agreement. In case any Event of Default has occurred (which has not been cured or waived) the Escrow Agreet shall exercise such of the rights and powers vested in it by this Escrow Agreement, and use the same degree of care and skill in their exercise, as a prudent person would exercise or use under the circumstances in the conduct of his own affairs.

(b) No provision of this Escrow Agreement shall be construed to relieve the Escrow Agent from liability for its own negligent action, its negligent failure to act or its own willful misconduct, except that:

(i) Prior to the occurrence of an Event of Default and after the curing or waiving of all Events of Default which may have occurred, the duties and obligations of the Escrow Agent shall be determined solely by the express provisions of this Escrow Agreement, and the Escrow

Page 12 - Escrow Agreement

Agent shall not be liable except for the performance of such duties and obligations as are specifically set forth in this Escrow Agreement, and no covenants or obligations shall be implied into this Escrow Agreement adverse to the Escrow Agent;

(ii) The Escrow Agent shall not be liable for any error of judgment made in good faith by a responsible officer of the Escrow Agent, unless it shall be proved that the Escrow Agent was negligent in ascertaining the pertinent facts;

(iii) The Escrow Agent shall not be liable with respect to any action taken or omitted to be taken by it in good faith in accordance with the direction of the Owners of a majority in aggregate principal amount of the Obligations at the time Outstanding relating to the time, method and place of conducting any proceeding for any remedy available to the Escrow Agent, or exercising any trust or power conferred upon the Escrow Agent, under this Escrow Agreement; and

(iv) No provision contained in this Escrow Agreement shall require the Escrow Agent to expend or risk its own funds or otherwise incur liability in the performance of any of its duties or the exercise of any of its rights or powers, if there is reasonable ground for the Escrow Agent's believing that the repayment of such funds or adequate indemnity against such risk or liability is not reasonably assured to it.

(c) The Escrow Agent may execute any of the duties or powers hereof and perform any of its duties by and through attorneys, agents, or receivers not affiliated with the Escrow Agent if selected with reasonable care, and shall be entitled to advice of counsel concerning all matters or duties hereunder, and may in all cases pay such reasonable compensation to such attorneys, agents, receivers and employees as may reasonably be employed in connection with the duties hereof. The Escrow Agent may act upon the opinion or advice of counsel approved by the Escrow Agent in the exercise of reasonable care. The Escrow Agent shall not be responsible for any loss or damage resulting from any action or non-action in good faith or reliance upon such opinion or advice.

Section 5.7 Protection and Rights of the Escrow Agent.

(a) The Escrow Agent shall be protected and shall incur no liability in acting or proceeding in good faith upon any ordinance, notice, telegram, request, consent, waiver, certificate, statement, affidavit, voucher, bond, requisition or other paper or document which it shall in good faith believe to be genuine and to have been passed or signed by the proper board or person or to have been prepared and furnished pursuant to any of the provisions of this Escrow Agreement, and the Escrow Agent shall be under no duty to make any investigation or inquiry as to any statements contained or matters referred to in any such instrument, but may accept and rely upon the same as conclusive evidence of the truth and accuracy of such statements. The Escrow Agent shall not be bound to recognize any person as an Owner of any Obligation or to take any action at his request unless such Obligation shall be furnished to the Escrow Agent. The Escrow Agent may consult with counsel, who may be counsel to the County, with regard to legal questions and the opinion of such counsel shall be full and complete authorization and protection in respect of any action taken or suffered by it hereunder in good faith in accordance therewith.

(b) Whenever in the administration of its duties under this Escrow Agreement, the Escrow Agent shall deem it necessary or desirable that a matter be proved or established prior to taking or suffering any action hereunder, such matter (unless other evidence in respect thereof be herein specifically prescribed) shall be deemed to be conclusively proved and established by the certificate of the Escrow Agent's representative or the County's Representative and such certificate shall be full warranty

Page 13 - Escrow Agreement

to the Escrow Agent for any action taken or suffered under the provisions of this Escrow Agreement upon the faith thereof, but in its discretion the Escrow Agent may, in lieu thereof, accept other evidence of such matter or may require such additional evidence as to it may seem reasonable.

(c) The Escrow Agent may become the Owner of Obligations with the same rights it would have if it were not the Escrow Agent; may acquire and dispose of other certificates or evidences of indebtedness of the County with the same rights it would have if it were not the Escrow Agent; and may act as a depository for and permit any of its officers or directors to act as a member of, or in any other capacity with respect to, any committee formed to protect the rights of Owners, whether or not such committee shall represent the Owners of the majority in aggregate principal amount of the Obligations then Outstanding.

(d) The recitals, statements and representations by the County contained in this Escrow Agreement or in the Obligations shall be taken and construed as made by and on the part of the County, as the case may be, and not by the Escrow Agent, and the Escrow Agent does not assume, and shall not have, any responsibility or obligation for the correctness of any thereof. The Escrow Agent shall have no responsibility with respect to any information, statement, or recital in an offering memorandum, official statement or other disclosure material prepared or distributed with respect to the Obligations.

(e) The Escrow Agent may execute any of the trusts or powers hereof and perform the duties required of it hereunder by or through attorneys, agents, or receivers, and shall be entitled to advice of counsel concerning all matters of trust and its duty hereunder, and the Escrow Agent shall not be answerable for the default or misconduct of any such attorney, agent, or receiver selected by it with reasonable care.

(f) The Escrow Agent shall not be required to take notice or be deemed to have notice of any default hereunder, except failure of the County to make Financing Payments to the Escrow Agent or any default of which the Escrow Agent has actual knowledge, unless the Escrow Agent shall have received written notice of such default from the County or from the Owners of twenty-five percent (25%) of the unpaid principal component of Financing Payments.

Section 5.8 Indemnification

(a) To the extent permitted by law, the County covenants and agrees to indemnify and save the Escrow Agent harmless against any loss, expense or liability which it may incur arising out of or in the exercise or performance of its duties and powers hereunder, including the costs and expenses of defending against any claim or liability, or enforcing any of the rights or remedies granted to it under the terms of this Escrow Agreement, excluding any losses or expenses which are due to the Escrow Agent's breach of fiduciary duties, negligence or willful misconduct. The obligations of the County under this Section 5.8 shall survive the resignation or removal of the Escrow Agent under this Escrow Agreement and the payment of the Obligations and discharge under this Escrow Agenement. The damages claimed against the County shall not exceed the damages which may be allowed under the Oregon Tort Claims Act, Oregon Revised Statutes Section 30.260, et seq., unless the provisions and limitations of such act are preempted by federal law, including, but not limited to the federal securities laws.

(b) Before taking any action under ARTICLE IX, Section 9.2 and Section 9.3 hereof or Section 5.3 of the Financing Agreement, the Escrow Agent may require payment of its fees and expenses, including reasonable attorney's fees, and upon receipt of indemnity satisfactory to it be furnished by Owners of the Obligations for the reimbursement of all further expenses to which it may be put and to protect it against all liability, except liability which is adjudicated to have resulted from its negligence or willful default by reason of any action so taken.

Page 14 - Escrow Agreement

ARTICLE VI. CONCERNING THE OBLIGATION OWNERS

Section 6.1 Evidence of Action Taken by Owners.

Whenever in this Escrow Agreement it is provided that the Owners of a specified percentage in aggregate principal amount of the Outstanding Obligations may take any action (including the making of any demand or request, the giving of any notice, consent or waiver or the taking of any other action), the fact that at the time of taking any such action the Owners of such specified percentage have joined therein may be evidenced:

 by any instrument or any number of instruments of similar tenor executed by Owners in person or by agent or proxy appointed in writing, or

(b) by the record of the Owners voting in favor thereof at any meeting of Owners, or

(c) by a combination of such instrument or instruments and any such record of such a meeting of Owners.

Section 6.2 Action Taken by Owners Irrevocable.

Any consent to the taking of any action by any Owner of an Outstanding Obligation shall be irrevocable and shall be conclusive and binding upon such Owner and upon all future Owners of such Obligation and of any Obligation executed and delivered in exchange or substitution therefor, irrespective of whether or not any notation and regard thereto is made upon such Obligation. Any action taken by the Owners of the percentage in aggregate principal amount of the Outstanding Obligations specified in this Escrow Agreement in connection with such action shall be conclusive and binding upon the County, the Escrow Agent and the Owners of all the Obligations.

Section 6.3 Certain Obligations Disregarded.

In determining whether the Owners of the requisite aggregate principal amount of Obligations have concurred in any direction or consent under this Escrow Agreement, Obligations which are owned by the Escrow Agent or the County or by any person directly or indirectly controlling or controlled by or under direct or indirect common control with the Escrow Agent or the County shall be disregarded and treated as though they were not Outstanding for the purpose of any such determination; provided that for the purposes of determining whether the Escrow Agent shall be protected in relying on any such direction or consent only Obligations which the Escrow Agent shall be protected in solutions of the purposes of this section, if the pledgee is not a person directly or indirectly controlling or controlled by or under direct or indirect common control with the Escrow Agent the pledgee's right to vote such Obligations and that the pledgee is not a person directly or indirectly controlling or controlled by or under direct or indirect common control with the Escrow Agent the County. In case of a dispute as to such right, any decision by the Escrow Agent taken upon the advice of counsel shall be full protection to the Escrow Agent.

ARTICLE VII. MODIFICATION OF ESCROW AGREEMENT

Section 7.1 Limitations.

This Escrow Agreement may be modified or amended only in accordance with this ARTICLE VII.

Page 15 - Escrow Agreement

Section 7.2 Supplemental Escrow Agreement Without Consent of Owners.

The County and the Escrow Agent may at any time enter into supplemental Escrow Agreements without the consent of or notice to the Owners, for the following purposes:

(a) To cure any formal defect, omission, inconsistency or ambiguity in this Escrow Agreement; provided that such action shall not, in the reasonable judgment of the County, materially and adversely affect the interests of the Owners;

(b) To grant to or confer or impose upon the Escrow Agent for the benefit of the Owners any additional rights, remedies, or powers or to amend this Escrow Agreement in any other way for the benefit of the Owners; provided that no such amendment may have, in the reasonable judgment of the County, a material and adverse effect on any Owner which has not consented to the Supplemental Escrow Agreement;

(c) To modify, alter, amend or supplement this Escrow Agreement in any other respect which is not materially adverse to the Owners and which does not involve a change described in Section 7.3(a)(i), Section 7.3(a)(ii), Section 7.3(a)(iv) herein and which, in the judgment of the Escrow Agent, is not to the prejudice of the Escrow Agent;

Before the Escrow Agent and the County shall enter into any Supplemental Escrow Agreement pursuant to this Section, the County shall deliver to the Escrow Agent an opinion of Special Counsel stating that the supplemental Escrow Agreement is authorized or permitted by this Escrow Agreement, complies with its terms, will, upon the execution and delivery thereof, be valid and binding upon the County in accordance with its terms, and will not adversely affect the exclusion from gross income for federal income tax purposes of interest payable on the Obligations.

Section 7.3 Supplemental Escrow Agreement with Consent of the Owners.

(a) Any amendment to this Escrow Agreement which is not described in Section 7.2 herein requires the consent of the County, the Escrow Agent and the Owners of not less than sixty (60) percent in aggregate principal amount of the Obligations then Outstanding. However, the consent of all affected Owners of all the Obligations then Outstanding is required for:

(i) a change in the terms of the payment or prepayment of any portion of the Financing Payments, or

(ii) the creation of a claim or lien upon, or a pledge of the security ranking prior to or (except as expressly permitted by this Escrow Agreement) on a parity with the claim, lien or pledge created by this Escrow Agreement, or

(iii) the creation of a preference or priority of any Obligation or Obligations over any other Obligation or Obligations, or

(iv) a reduction in the aggregate principal amount of Obligations the consent of the Owners of which is required for any supplemental Escrow Agreement or which is required, under Section 7.6 herein, for any modification, alteration, amendment or supplement to the Financing Agreement.

(b) If at any time the County shall request the Escrow Agent to enter into any supplemental Escrow Agreement for any of the purposes of this Section 7.3 which require Owners' consent, the Escrow

Page 16 - Escrow Agreement

Agent shall cause notice of the proposed supplemental Escrow Agreement to be given by first-class mail, postage prepaid, to all affected Owners at their addresses as they appear in the Obligation Register. Such notice shall briefly set forth the nature of the proposed supplemental Escrow Agreement and shall state that a copy thereof is on file at the office of the Escrow Agent for inspection by all Owners. Within two years after the date of the first mailing, the Escrow Agent and the County may enter into such supplemental Escrow Agreement in substantially the form described in such notice, but only if there shall have first been delivered to the Escrow Agreement, in writing, of Owners of Obligations then Outstanding, and (ii) an opinion of Special Counsel stating that such supplemental Escrow Agreement is authorized or permitted by this Escrow Agreement, complies with its terms, will, upon the execution and delivery thereof, be valid and binding upon the Escrow Agent and the County in accordance with its terms and will not adversely affect the exclusion from gross income for federal income tax purposes of interest with respect to the Obligations.

(c) If the Owners of not less than the percentage of Obligations then Outstanding required by this Section 7.3 shall have consented to and approved the execution and delivery thereof as herein provided, no Owner shall have any right to object to the execution and delivery of such supplemental Escrow Agreement, or to object to any of the terms and provisions contained therein or the operation thereof, or in any manner to question the propriety of the execution and delivery thereof, or to enjoin or restrain the Escrow Agent or the County from executing and delivering the same or from taking any action pursuant to the provisions thereof.

Section 7.4 Effect of Supplemental Escrow Agreement.

Upon the execution and delivery of any supplemental Escrow Agreement pursuant to the provisions of this Section 7.4, this Escrow Agreement shall be, and be deemed to be, modified and amended in accordance therewith, and the respective rights, duties and obligations under this Escrow Agreement of the Escrow Agent, the County and all Owners of Obligations then Outstanding shall thereafter be determined, exercised and enforced under this Escrow Agreement subject in all respects to such modifications and amendments.

Section 7.5 Amendments to Financing Agreement Not Requiring Consent of Owners.

(a) The County, with the consent of the Escrow Agent but without the consent of or notice to the Owners, may amend, change or modify the Financing Agreement as may be required:

- (i) By the provisions of the Financing Agreement and this Escrow Agreement,
- (ii) To cure any ambiguity, formal defect or omission in the Financing Agreement,

(iii) To make any other change to the Financing Agreement which, in the reasonable judgment of the County, does not materially and adversely affect the Owners.

(b) Before the County shall enter into, and the Escrow Agent shall consent to, any amendment change or modification pursuant to this Section 7.5 or Section 7.6 herein, there shall have been delivered to the Escrow Agent and the County an opinion of Special Counsel stating that such amendment, change or modification is authorized or permitted by this Escrow Agreement and the Financing Agreement, complies with their terms, will, upon the execution and delivery thereof, be valid and binding upon Escrow Agent and the County in accordance with its terms and will not adversely affect the exclusion from gross income for federal income tax purposes of interest with respect to the Obligations.

Page 17 - Escrow Agreement

Section 7.6 Amendments to Financing Agreement Requiring Consent of the Owners.

(a) Any amendment to the Financing Agreement which is not described in Section 7.5 herein requires the consent of the County, the Escrow Agent and the Owners of not less than sixty (60) percent in aggregate principal amount of the Obligations Outstanding given as provided in this Section 7.6. However, the consent of the Owners of all affected Obligations then Outstanding is required for any amendment, change or modification of the Financing Agreement that would permit the termination or cancellation of the Financing Agreement or a reduction in or postponement of the payments under the said agreement or any change in the provisions relating to the payments thereunder.

(b) If at any time the County shall request the consent of the Escrow Agent to an amendment to the Financing Agreement which is not described in Section 7.5 herein, the Escrow Agent shall cause notice to be given of such proposed amendment, change of modification in the same manner as provided by Section 7.3 herein with respect to supplemental Escrow Agreements. Such notice shall briefly set forth the nature of such proposed amendment, change or modification, and shall state that copies of the instrument embodying the same are on file at the principal office of the Escrow Agent for inspection by all Owners at any time during reasonable business hours and upon reasonable prior notice. The County may enter into, and the Escrow Agent may consent to, any such proposed amendment, change or modification subject to the same conditions and with the same effect as provided in Section 7.3 herein with respect to supplemental Escrow Agreements, provided the County has obtained the opinion of Special Counsel which is described in Section 7.5 herein.

ARTICLE VIII. COVENANTS; NOTICES

Section 8.1 Compliance With and Enforcement of Financing Agreement.

(a) The County covenants and agrees with the Owners of the Obligations to perform all obligations and duties imposed on it under the Financing Agreement, and to enforce such agreement against the Escrow Agent in accordance with its terms.

(b) The Escrow Agent covenants and agrees with the Owners of the Obligations to perform all obligations and duties imposed on it under the Financing Agreement, and to enforce such Agreement against the County in accordance with its terms, subject to the rights of the County therein as provided in this Escrow Agreement and the Financing Agreement.

Section 8.2 Notice in Event of Late Financing Payment.

If the Escrow Agent does not receive any Financing Payment deposit within one (1) Business Day after the date on which it is due (which date is three (3) Business Days before the Payment Date) in accordance with the Financing Agreement, the Escrow Agent shall give prompt written and telephonic notice of such fact to the County.

Section 8.3 Notice of Default.

If an Event of Default occurs the Escrow Agent shall give written notice of such default to the Owners of the Obligations then Outstanding. Such notice shall specify that an Event of Default has occurred, and shall contain a brief description of the Event of Default. Any failure to give this notice shall not affect any rights of Owners. This shall be mailed by first class mail, postage prepaid, to each Owner within thirty (30) days of the Escrow Agent's actual knowledge of default. However, except for an Event of Default described in Section 9.1(a) herein, the Escrow Agent may withhold such notice if and

Page 18 - Escrow Agreement

so long as the Escrow Agent in good faith determines that the withholding of such notice is in the interests of the Owners of Obligations.

Section 8.4 Tax Covenants.

To maintain the exclusion from gross income for federal income tax purposes of the interest component of each Financing Payment, the County has covenanted in the Financing Agreement to comply with the applicable provisions of the Code. The Escrow Agent hereby agrees to comply with any instructions received from the County in order to maintain such exclusion.

Section 8.5 Prosecution and Defense of Suits.

The County shall promptly take such action as may be necessary to cure any defect in the title to the Project or any part thereof, or the perfection of security interests in the Project, whether now existing or hereafter developing, and shall prosecute and defend all such suits, actions and all other proceedings as may be appropriate for such purpose.

Section 8.6 Further Assurances.

The Escrow Agent and the County will make, execute and deliver any and all such further ordinances, instruments and assurances as the Escrow Agent may deem reasonably necessary or proper to carry out the intention or to facilitate the performance of this Escrow Agreement, and for the better assuring and confirming to the Owners of the Obligations the rights and benefits provided herein.

ARTICLE IX. EVENTS OF DEFAULT

Section 9.1 Events of Default.

The occurrence of one or more of the following shall constitute Events of Default:

(a) The County's failure to pay the Financing Payments, when due;

(b) The County's failure to comply with any other covenant, condition or agreement of the County under the Agreements for a period of sixty (60) days after written notice thereof from the Escrow Agent absent an extension of time by the Escrow Agent;

(c) The commencement by the County of a voluntary case under any applicable bankruptcy, insolvency or other similar law now or hereafter in effect or an assignment by the County for the benefit of its creditors, or the entry by the County into an agreement of composition with creditors, or the taking of any action by the County in furtherance of any of the foregoing; or

(d) Any statement, representation or warranty made by the County in or pursuant to the Financing Agreement or Escrow Agreement shall have proven to be false, incorrect, misleading or breached in any material respect on the date when made.

Section 9.2 Remedies on Default.

Upon the occurrence and continuance of any Event of Default, the Escrow Agent may proceed, and upon written request of the Owners of not less than a majority in aggregate principal amount of Obligations then Outstanding, shall proceed to take whatever action at law or in equity may appear necessary or desirable to enforce the Financing Agreement or to protect any of the rights vested in the

Page 19 - Escrow Agreement

Escrow Agent or the Owners of Obligations by this Escrow Agreement or by the Obligations, either at law or in equity or in bankruptcy or otherwise, whether for the specific enforcement of any covenant or agreement contained in this Escrow Agreement or in aid of the exercise of any power granted in this Escrow Agreement or for the enforcement of any other legal or equitable right vested in the Escrow Agent by this Escrow Agreement or by law; provided, however, that upon an EVENT OF DEFAULT THE ESCROW AGENT SHALL NOT HAVE THE RIGHT TO DECLARE THE UNPAID PRINCIPAL COMPONENTS OF THE FINANCING PAYMENTS IMMEDIATELY DUE AND PAYABLE.

The Escrow Agent may exercise the rights and powers conferred by this ARTICLE IX as the Escrow Agent in its discretion being advised by its Counsel shall deem most expedient and in the interests of the Owners.

Section 9.3 No Remedy Exclusive.

No remedy herein conferred upon or reserved to the Escrow Agent is intended to be exclusive and every such remedy shall be cumulative and shall be in addition to every other remedy given under this Escrow Agreement to the Escrow Agent, or given under the Financing Agreement to the Escrow Agent and assigned hereunder to the Escrow Agent, or now or hereafter existing at law or in equity. No delay or omission to exercise any right or power accruing upon any default shall be construed to be a waiver thereof, but any such right and power may be exercised from time to time and as often as may be deemed expedient. To entitle the Escrow Agent to exercise any remedy reserved to it, it shall not be necessary to give any notice other than such notice as may be required in this Section 9.3 or by law.

Section 9.4 Agreement to Pay Attorneys' Fees and Expenses.

If any party to this Escrow Agreement should default under any of the provisions hereof and any nondefaulting party or parties should employ attorneys or incur other expenses for the collection of moneys on the enforcement or performance or observance of any obligation or agreement on the part of the defaulting party herein contained, the defaulting party agrees that it will on demand therefor pay, to the extent permitted by law, to such nondefaulting party or parties the reasonable fees of such attorneys and such other expenses incurred by such nondefaulting party or parties.

Section 9.5 No Additional Waiver Implied by One Waiver.

If any agreement contained in this Escrow Agreement should be breached by a party and thereafter waived by another party, such waiver shall be limited to the particular breach so waived and shall not be deemed to waive any other breach hereunder.

Section 9.6 Application of Moneys Upon Default.

If at any time after an Event of Default has occurred the moneys in the Payment Account shall not be sufficient to pay the Financing Payments as the same become due and payable, such moneys together with any moneys available or thereafter becoming available for such purpose, whether through the exercise of the remedies provided for herein or otherwise, shall be applied by the Escrow Agent as follows:

(i) First: To the payments of costs, expenses and fees, and reasonable compensation of the Escrow Agent, its agents and attorneys, and all expenses and liabilities incurred and advances made by the Escrow Agent.

Page 20 - Escrow Agreement

(ii) Second: To the payment to the persons entitled thereto of the interest components of Financing Payments as they become due in the order of the maturity of such Financing Payments, and, if the amount available shall not be sufficient to pay in full any particular interest component of a Financing Payment, then to the payment ratably, according to the amounts due on such interest portion, to the persons entitled thereto, without any discrimination or preference except as to any difference in the respective rates of interest specified in the Obligations;

(iii) Third: To the payment of the persons entitled thereto of the principal components of Financing Payments as they become due in the order of the maturity of such Financing Payments, and, if the amount available shall not be sufficient to pay in full any particular principal component of a Financing Payment, then to the payment ratably, according to the amounts due on such principal portion, to the persons entitled thereto, without discrimination or preference; and,

(iv) Fourth: To the County, but only if the Obligations are no longer Outstanding and all Additional Charges have been paid.

Section 9.7 Action by Owners.

If the Escrow Agent fails to take any action to eliminate an occurrence of an Event of Default, the Owners of more than fifty (50%) percent in aggregate principal amount of Obligations then Outstanding may institute any suit, action, mandamus or other proceeding in equity or at law for the protection or enforcement of any right under the Financing Agreement or this Escrow Agreement, but only if the Escrow Agent shall have been given written notice of such default (unless such default shall consist of a failure to make a Financing Payment when due) and the continuance thereof and if such percentage of Owners have first made written request of the Escrow Agent to institute such action or proceedings in its own name as Escrow Agent hereunder and shall have afforded the Escrow Agent sixty (60) days either to proceed to exercise the powers granted therein or granted under law or to institute such action, suit or proceeding in its name and unless also, the Escrow Agent shall have been offered reasonable security and indemnity against the costs, expenses and liabilities to be incurred therein or thereby, and the Escrow Agent shall have refused or neglected to comply with such request within a reasonable time.

ARTICLE X. LIMITATION OF LIABILITY

Section 10.1 Limited Liability of County.

Except for the payment of Financing Payments and Additional Charges when due in accordance with the Financing Agreement, and the performance of the other covenants and agreements of the County contained in the Financing Agreement and this Escrow Agreement, the County shall have no obligation or liability to any of the other parties or to the Owners of the Obligations with respect to this Escrow Agreement or the terms, execution, delivery or transfer of the Obligations, or the distribution of Financing Payments to the Owners by the Escrow Agreent.

Section 10.2 No Liability of County for Escrow Agent Performance.

The County shall not have any obligation or liability to any of the other parties or to the Owners of the Obligations with respect to the performance by the Escrow Agent of any duty imposed upon it under this Escrow Agreement.

Page 21 - Escrow Agreement

Section 10.3 No Liability of Escrow Agent for Financing Payments by County.

The Escrow Agent shall not have any obligation or liability to the Owners of the Obligations with respect to the payment of the Financing Payments by the County when due, or with respect to the performance by the County of any other covenant made by it in the Financing Agreement.

Section 10.4 Opinion of Counsel; Experts.

(a) Before being required to take any action, the Escrow Agent may require an opinion of independent counsel acceptable to the Escrow Agent, which opinion shall be made available to the other parties hereto upon request, which counsel may be counsel to any of the parties hereto, or a verified certificate of any party hereto, or both, concerning the proposed action. If it does so in good faith, the Escrow Agent shall be absolutely protected in relying thereon.

(b) If an Event of Default occurs or a dispute arises under this Escrow Agreement or the Financing Agreement, the Escrow Agent may employ as its agents attorneys at law, certified public accountants and recognized authorities in their fields (who are not employees of the Escrow Agent), as it may deem necessary to carry out any of its obligations hereunder. The County shall reimburse the Escrow Agent for its reasonable expenses in so doing. The Escrow Agent shall not be responsible for any misconduct or negligence of any such agent appointed with due care by the Escrow Agent.

(c) The Escrow Agent may consult with counsel and the written advice of such counsel or any opinion of counsel shall be full and complete authorizations and protection in respect to any action taken or not taken by the Escrow Agent hereunder in good faith and in reliance thereon.

Section 10.5 Limitation of Rights to Parties and Owners.

Nothing in this Escrow Agreement or in the Obligations expressed or implied is intended or shall be construed to give any person other than the County, the Escrow Agent and the Owners of the Obligations, any legal or equitable right, remedy or claims under or in respect of this Escrow Agreement; all covenants, conditions and provisions are and shall be for the sole and exclusive benefit of the County, the Escrow Agent and the Owners.

ARTICLE XI. MISCELLANEOUS

Section 11.1 Defeasance.

(a) All or any portion of the Outstanding Obligations may be paid and discharged in any one or more of the following ways:

 By paying or causing to be paid the Financing Payments attributable to such Obligations as and when the same become due and payable;

(ii) By irrevocably depositing with the Escrow Agent or an independent escrow agent, in trust, before maturity, money which, together with the amounts then on deposit in the Payment Account, is fully sufficient to pay all Financing Payments attributable to such Obligations; or

(iii) By irrevocably depositing with the Escrow Agent or an independent escrow agent, in trust, Defeasance Obligations in such amount which will, together with the interest to accrue thereon, be sufficient to pay all Financing Payments attributable to such Obligations, as

Page 22 - Escrow Agreement

and when the same become due and payable, as evidenced by a verification report, and providing the Escrow Agent with an opinion of Special Counsel that such deposits will not cause the interest component of Financing Payments to be includable in gross income under federal income tax laws.

(b) All obligations of the Escrow Agent and the County under this Escrow Agreement with respect to such Obligations which are paid or deemed paid hereunder shall cease and terminate, except for the obligation of the County to pay the Additional Charges specified in Section 3.2 of the Financing Agreement and to pay Financing Payments from the amount so deposited, and of the Escrow Agent to apply amounts on deposit to the payment of the Financing Payments.

(c) The Escrow Agent shall, so long as any Obligations remain Outstanding, keep complete and accurate records of all moneys received and disbursed under this Escrow Agreement, which shall be available for inspection by the County and any Owner, or the agent of any of them, at any time during reasonable business hours upon reasonable prior notice. Upon written notice, the Escrow Agent shall promptly make such records available to the County, any Owner, or their respective auditors and other representatives, and shall cooperate with them in auditing and reproducing the records.

Section 11.2 Notices.

(a) All written notices to be given under this Escrow Agreement to any party to this Escrow Agreement shall be given via mail or via facsimile. Notices to be mailed shall be sent to the following addresses (unless the addressee has previously notified the other party in writing of a change in address):

If to the Escre	ow Agent:	If to the Cou	nty
U.S. Bank National Association 555 SW Oak Street, PD-OR-P6TD		Multnomah County 501 SE Hawthorne Blvd., Suite 531	
Portland, Oregon 97204		Portland, Oregon 97214-3501 Attn: Chief Financial Officer	
Telephone:	(503) 275-5708		
Facsimile:	(503) 275-5738	Telephone: Facsimile:	(503) 988-3312 (503)

(b) All notices, obligations or other communications hereunder shall be sufficiently given and shall be deemed given when delivered via facsimile or mailed by registered mail (return receipt requested), postage prepaid.

Section 11.3 Applicable Law.

This Escrow Agreement shall be governed by and construed in accordance with the laws of the State of Oregon. Any action regarding this Escrow Agreement or the transactions contemplated hereby shall be brought in an appropriate court for the Multnomah County, Oregon.

Section 11.4 Partial Invalidity.

Any provision of this Escrow Agreement found to be prohibited by law shall be ineffective only to the extent of such prohibition, and shall not invalidate any remainder of this Escrow Agreement.

Page 23 - Escrow Agreement

Section 11.5 Binding Effect; Successors.

This Escrow Agreement shall be binding upon and inure to the benefit of the parties and their respective successors and assigns. Whenever in this Escrow Agreement any party hereto is named or referred to, such reference shall be deemed to include the successors or assigns thereof, and all covenants and agreements contained in this Escrow Agreement by or on behalf of any party hereto shall bind and inure to the benefit of the successors and assigns thereof whether so expressed or not.

Section 11.6 Headings.

The headings, titles and table of contents in this Escrow Agreement are provided for convenience and shall not affect the meaning, construction or effect of this Escrow Agreement. All references herein to "Sections," and other subdivisions which do not specify the document in which the subdivision is located shall be construed as references to this Escrow Agreement.

Section 11.7 Execution in Counterparts.

This Escrow Agreement may be executed in several counterparts, each of which shall be an original and all of which shall constitute but one and the same agreement.

IN WITNESS WHEREOF, the Escrow Agent has executed this Escrow Agreement in its corporate name by its duly authorized officer and the County has caused this Escrow Agreement to be executed in its name by its duly authorized officer, all as of the date first above written.

U.S. BANK NATIONAL ASSOCIATION as Escrow Agent

By: _____

Authorized Officer

MULTNOMAH COUNTY, OREGON as County

By: _

Mark Campbell, Chief Financial Officer

212159.1 036845 CLD

EXHIBIT A

(Form of Full Faith and Credit Obligation)

No. R-___

\$__,000

FULL FAITH AND CREDIT OBLIGATION SERIES 2012

Evidencing a Proportionate Interest of the Owner Hereof in Certain Financing Payments to be Made Under a Tax-Exempt Financing Agreement between

MULTNOMAH COUNTY, OREGON

as County

and

U.S. BANK NATIONAL ASSOCIATION, as Escrow Agent

DATED DATE	PRINCIPAL COMPONENT INTEREST RATE PER ANNUM	PRINCIPAL COMPONENT MATURITY DATE	CUSIP NUMBER
December 13, 2012	%		
REGISTERED OWNE	R:	-CEDE & CO	
PRINCIPAL AMOUN	T:	THOUSAND DOLLARS	

This Obligation is executed and delivered by U.S. Bank National Association pursuant to an Escrow Agreement, dated as of December 13, 2012, by and between U.S. Bank National Association, as escrow agent (the "Escrow Agent"), and Multnomah County, Oregon (the "County"). The Escrow Agent and the County have entered into that certain Tax-Exempt Financing Agreement, dated as of December 13, 2012 (the "Financing Agreement"), pursuant to which the County is legally required to make financing payments (the "Financing Payments"). The County has assigned to the Escrow Agent all of its right, title and interest in the Financing Payments for the benefit of the Owners of the Obligations under the Escrow Agreement.

This Obligation is entitled proportionately to receipt of the principal component of Financing Payments in the amount set forth as Principal Amount above due on the Principal Component Maturity Date set forth above and is entitled proportionately to receipt of an amount of the interest component of Financing Payments each Payment Date attributable to the interest accruing on said principal component at the principal component interest rate set forth above.

ADDITIONAL PROVISIONS OF THIS OBLIGATION APPEAR ON THE REVERSE SIDE HEREOF AND ON SUBSEQUENT PAGES; THESE PROVISIONS HAVE THE SAME EFFECT AS IF THEY WERE PRINTED HEREIN.

Page 1 - Exhibit A - Form of Obligation

U.S. Bank National Association, in Portland, Oregon, as the Escrow Agent and Registrar (the "Registrar"), shall pay to the Registered Owner specified above, or registered assigns, the Principal Amount specified above on the above Principal Component Maturity Date together with interest thereon from the dated date indicated above at the Principal Component Interest Rate per annum indicated above, but solely from amounts received from the County pursuant to the Financing Agreement and Escrow Agreement. Interest is payable semiannually on June 1 and December 1 of each year until maturity, commencing on June 1, 2013 (the "Payment Date") to the Owners of record as of the Record Date. Principal components of, and interest components of the Financing Payments on this Obligation shall be received by Cede & Co. as nominee of The Depository Trust Company, New York, New York ("DTC"), or its registered assigns in same-day funds on each Payment Date. Such payments shall be made payable to the order of "Cede & Co.". All terms used in this Obligation and not otherwise defined herein shall have the respective meanings assigned thereto in the Financing Agreement and Escrow Agreement. The Obligations are payable from the Payment Account as provided in the Escrow Agreement.

This Obligation is one of a series of Full Faith and Credit Obligations, Series 2012 (the "Obligations"), being executed and delivered in the aggregate principal amount of \$128,000,000. The County is authorized to enter into the Financing Agreement and the Escrow Agreement by Resolution No. 2012-178 adopted by the Board of Commissioners of the County (the "Board") on October 18, 2012 (the "Resolution").

The Obligations shall be subject to optional and mandatory prepayment as provided in the Financing Agreement and Escrow Agreement. If this Obligation is called for prepayment and payment is duly provided therefor as specified in the Escrow Agreement, interest on this Obligation shall cease to accrue beginning on the date fixed for prepayment. Notice of prepayment shall be given by the Escrow Agent to DTC as required by the rules and procedures of DTC.

The Financing Payments are payable from the general non-restricted revenues of the County and other funds which may be available for that purpose, including taxes levied within the restrictions of Section 11b, Article XI of the Constitution of the State of Oregon. The obligation of the County to make Financing Payments is a full faith and credit obligation of the County, and is not subject to appropriation. THE REGISTERED OWNERS OF THE OBLIGATIONS DO NOT HAVE A LIEN OR SECURITY INTEREST IN THE PROJECT FINANCED WITH THE PROCEEDS OF THE OBLIGATIONS.

The Obligations are initially issued as a Book-Entry System issue with no certificates provided to the Owners. Records of Obligation ownership will be maintained by the Escrow Agent and DTC and its participants.

THE ESCROW AGENT HAS NO OBLIGATION OR LIABILITY TO THE OWNERS OF OBLIGATIONS FOR THE PAYMENT OF THE INTEREST OR PRINCIPAL PORTIONS PERTAINING TO THE OBLIGATION; THE ESCROW AGENT'S ONLY OBLIGATIONS ARE TO ADMINISTER, FOR THE BENEFIT OF THE DISTRICT AND THE OWNERS OF OBLIGATIONS, THE VARIOUS ACCOUNTS ESTABLISHED IN THE ESCROW AGREEMENT AND ONLY SUCH DUTIES AS SET FORTH IN THE ESCROW AGREEMENT.

Page 2 - Exhibit A - Form of Obligation

IN WITNESS WHEREOF, the Escrow Agent has caused this Obligation to be executed by the manual or facsimile signature of an authorized officer as of the date set forth above.

U.S. BANK NATIONAL ASSOCIATION, as Escrow Agent

By: _____

Authorized Officer

THIS OBLIGATION SHALL NOT BE VALID UNLESS PROPERLY AUTHENTICATED BY THE REGISTRAR IN THE SPACE INDICATED BELOW.

Date of Authentication: December 13, 2012.

CERTIFICATE OF AUTHENTICATION

This is one of the \$128,000,000 Full Faith and Credit Obligations, Series 2012, which represents an interest in the Financing Payments due under the Financing Agreement described herein, and is properly registered and authenticated pursuant to the Escrow Agreement.

U.S. BANK NATIONAL ASSOCIATION, as Registrar

By: _

Authorized Officer

ASSIGNMENT

FOR VALUE RECEIVED, the undersigned sells, assigns and transfers unto

(Please insert social security or other identifying number of assignee) this Bond and does hereby irrevocably constitute and appoint ______ as attorney to transfer this Bond on the books kept for registration thereof with the full power of substitution in the premises.

Dated:

NOTICE: The signature to this assignment must correspond with the name of the registered owner as it appears upon the face of this Bond in every particular, without alteration or enlargement or any change whatever.

NOTICE: The signatures to this Assignment must be guaranteed by a financial institution that is a member of the Securities Transfer Agents Medallion Program ("STAMP"), the Stock Exchange Medallion Program ("SEMP") or the New York Stock Exchange, Inc. Medallion Securities Program ("MSP").

Signature Guaranteed

(Bank, Trust Company or Brokerage Firm)

Authorized Officer

The following abbreviations, when used in the inscription on the face of this Bond, shall be construed as though they were written out in full according to applicable laws or regulations.

TEN COM -- tenants in common TEN ENT -- as tenants by the entireties JT TEN -- as joint tenants with right of survivorship and not as tenants in common OREGON CUSTODIANS use the following: CUST UL OREG (as custodian for) OR UNIF TRANS MIN ACT (under the Oregon Uniform Transfer to Minors Act)

Additional abbreviations may also be used though not in the list above.

Page 3 – Exhibit A – Form of Obligation

Page 4 - Exhibit A - Form of Obligation

EXHIBIT B

PREPAYMENT PROVISIONS

MULTNOMAH COUNTY, OREGON

FULL FAITH AND CREDIT OBLIGATIONS SERIES 2012

FINANCING AMOUNT: \$128,000,000

Prepayment Provisions

Optional Prepayment. The Obligations maturing in years 2014 through 2022, inclusive, are not subject to optional prepayment prior to maturity. The Obligations maturing on June 1, 2023 and on any date thereafter are subject to prepayment at the option of the County prior to their stated maturity dates at any time on or after June 1, 2022, as a whole or in part, and if in part, with maturities to be selected by the County at a price of par, plus accrued interest, if any, to the date of prepayment.

For as long as the Obligations are in book-entry only form, if fewer than all of the Obligations of a maturity are called for prepayment, the selection of Obligations within a maturity to be redeemed shall be made by DTC in accordance with its operational procedures then in effect. If the Obligations are no longer held in book-entry only form, then the Escrow Agent would select Obligations for prepayment by lot.

Page 1 - Exhibit B - Prepayment Provisions