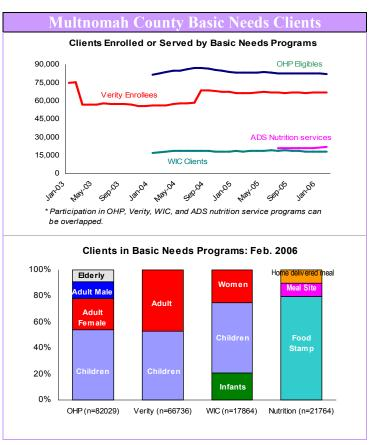
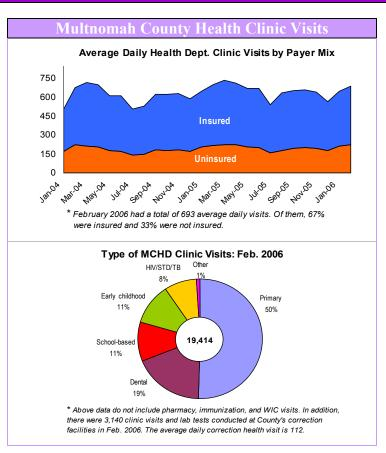
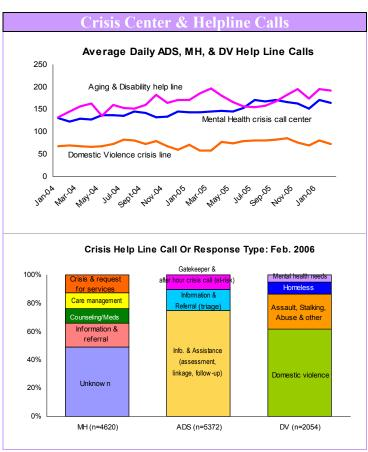
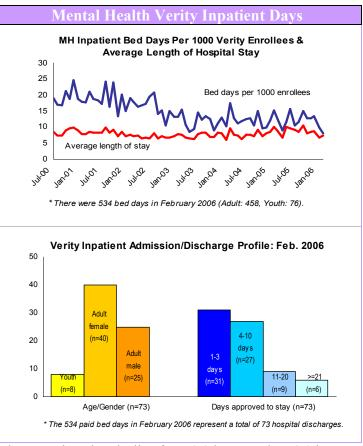
BASIC NEEDS PRIORITY BRIEF: FEBRUARY 2006 DRAFT

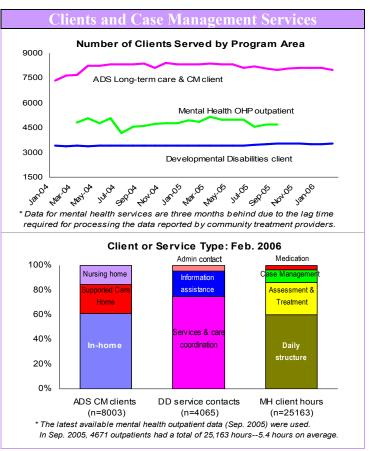


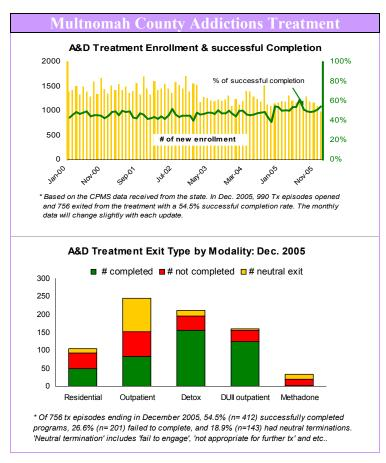


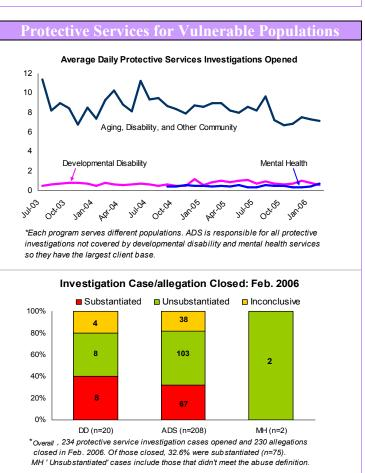


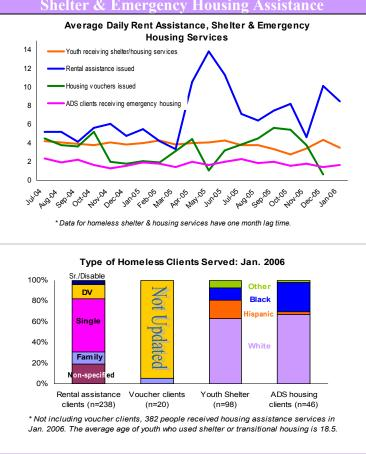


Notes: The average daily inpatient bed days per 1000 Verity members continued to decline from 9.9 last month to 8.0 in February. However, there wasn't much change in bed days per discharge. The average daily crisis or helpline calls slightly decreased across board in February. The average daily HD clinic visits was at the highest level in past six months. However, a year-to-year comparison indicates that February usually had more visits than most of other months.









Notes: The CPMS A&D treatment data were updated up to Dec. 2005. On average, 1175 new A&D treatments started each month in 2005, about 5% lower than the average enrollment number in 2004. The number of LTC and case management for ADS clients dropped from 8090 in January to 8003 in February. This 1% reduction in ADS clients was accompanied by about 1% increase of DD clients in February. The February's housing voucher data were not available due to a data system change.