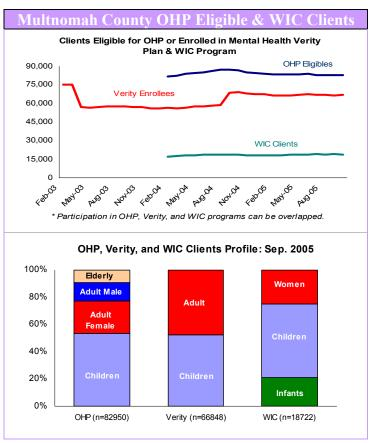
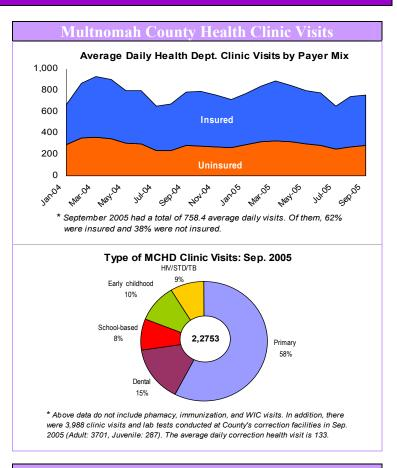
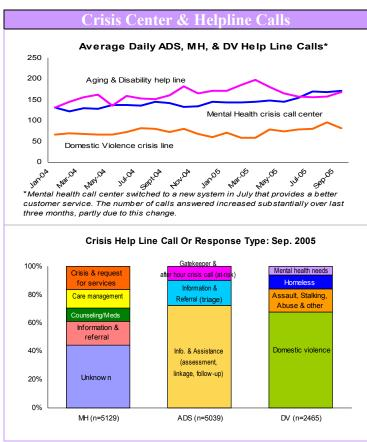
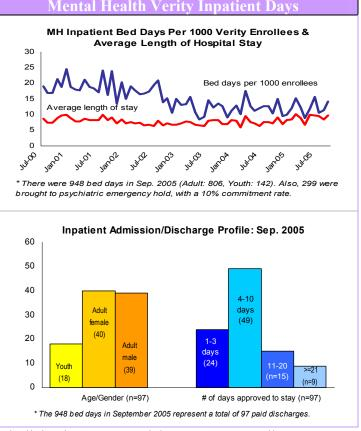
BASIC NEEDS PRIORITY BRIEF: SEPTEMBER 2005

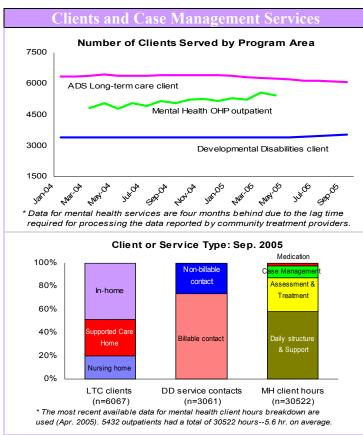


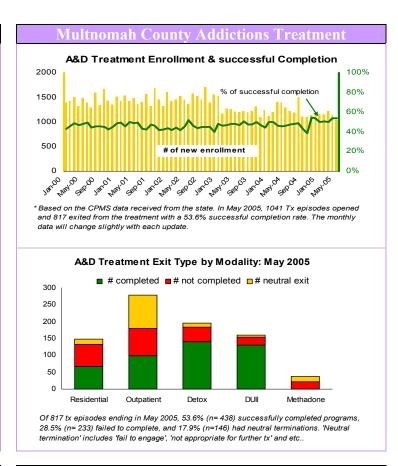


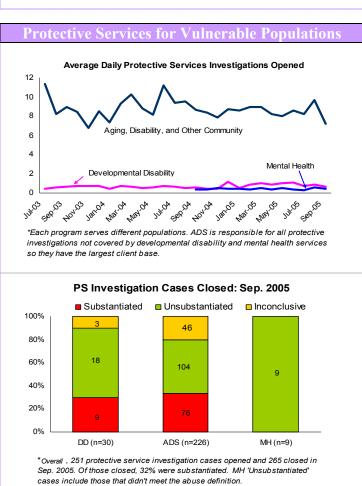


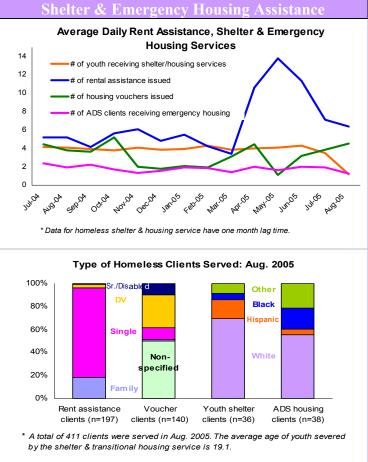


Notes: Verity enrollees were up about 400 (mostly children) after declining in August. Bed days per 1000 enrollees were up but are within an acceptable range. The average daily Health Dept. clinic visits increased, largely due to the jump in school-based clinic visits. Overall, the average daily uninsured visits increased by 6% in September. Average daily DV helpline calls were down 14% from previous month, due to decreased sexual assault, stalking, and abuse calls.









Notes: September's average daily Protective Service's new investigations and cases closed declined across all departments. The number of billable service contacts for clients with developmental disabilities increased, while non-billable administrative contacts dropped. August's average daily number of clients who were served by ADS emergency housing, rental assistance, and DSCP homeless youth shelter programs also declined, while voucher client cases increased in August.