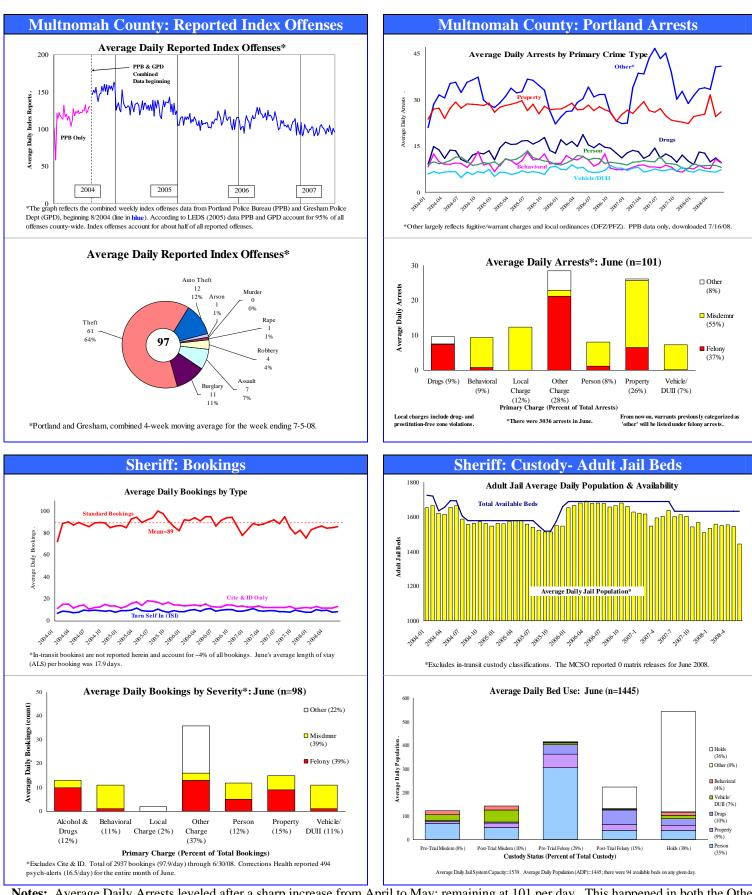
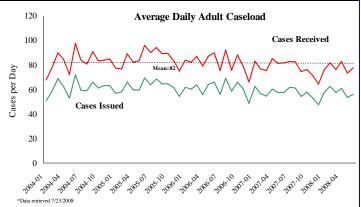
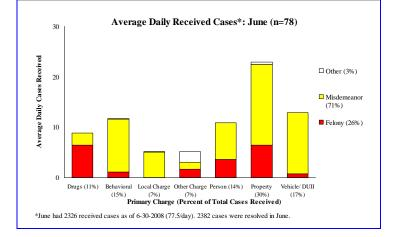
SAFETY PRIORITY BRIEF: JUNE 2008



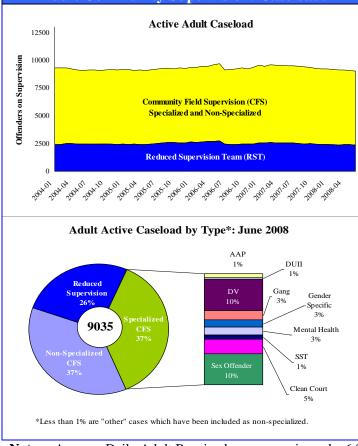
Notes: Average Daily Arrests leveled after a sharp increase from April to May; remaining at 101 per day. This happened in both the Other and Property categories. Average Daily Population changed significantly from 1545 in May to 1445 in June as the Sheriff Office was preparing for a system reduction of jail capacity starting in July. Multnomah County budgeted jail capacity changed from 1633 in FY 2008 to 1539 in FY 2009. The June decrease is also a result of the bed reduction strategy adopted by the Department of Community Justice three months ago. The number of beds used by DCJ detainees or supervision violation sanctions has declined consistently over the past months.

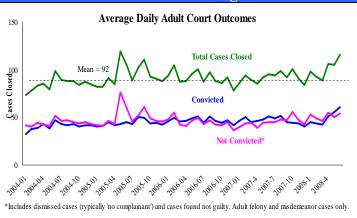




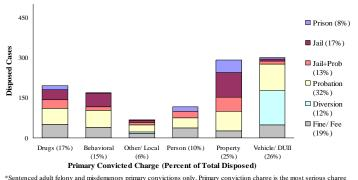


Adult Community Supervision: Caseloads

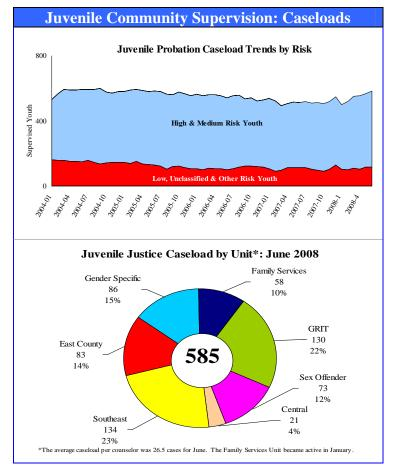




Disposition Type by Primary Conviction*: June 2008



*Sentenced adult felony and misdemenors primary convictions only. Primary conviction charge is the most senous charge with a conviction and may differ from the orginal primary charge. June had 1,832 convictions; 21% were felonies.



Notes: Average Daily Adult Received cases experienced a 6.8% increase from May to June. The majority of this increase came from Cases Issued from misdemeanor Local Charge and Person cases. Total Average Daily Adult Court Cases Closed increased from May to June. This was due to increases of Misdemeanor convictions and Felony Dismissals and Misdemeanor Not Guilty cases closed. Cases ending in a conviction continued to increase in June with the highest average daily level (61) since January 2004.

Court Processes: Sentencing Outcomes