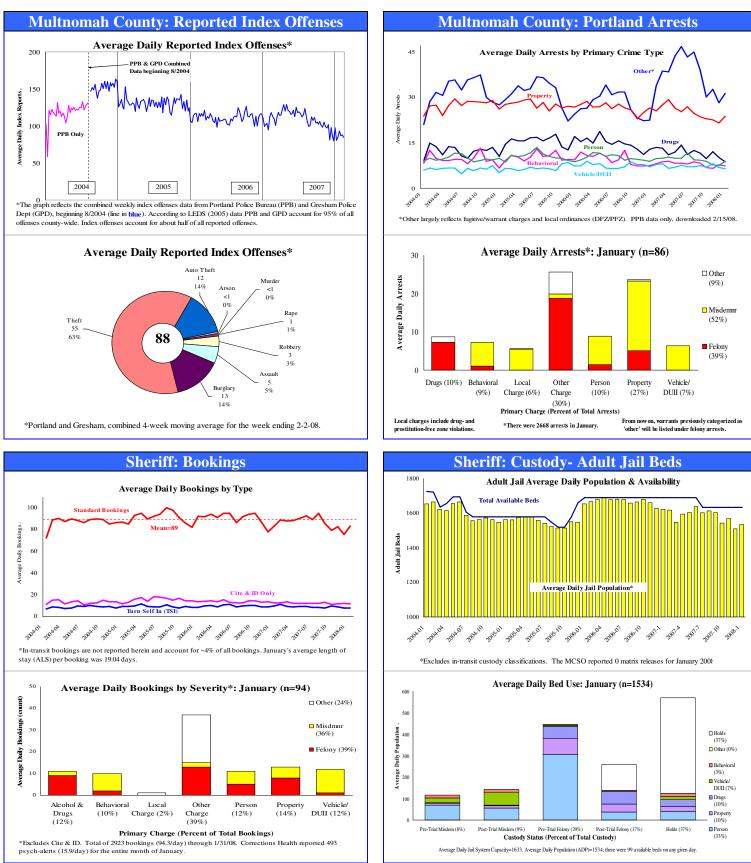
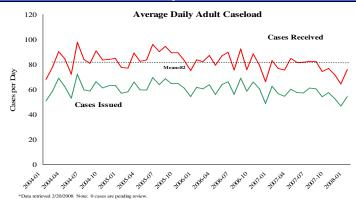
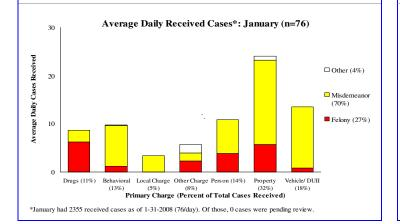
SAFETY PRIORITY BRIEF: JANUARY 2008



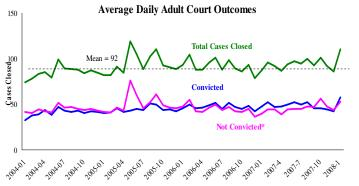
Notes: Average Daily Reported Index Offenses experienced a 33% increase in the Auto Theft Category (from 9 in December to 12 in January) with no significant change in other categories. Average Daily Standard Bookings rebounded from the December low driven by an increase in the Other category. The jail bed utilization rate also increased from its December low. This was driven by an increase in Misdemeanor charges.





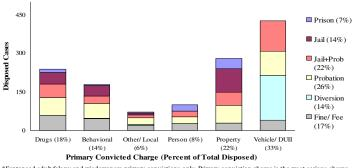


Court Processes: Sentencing Outcomes

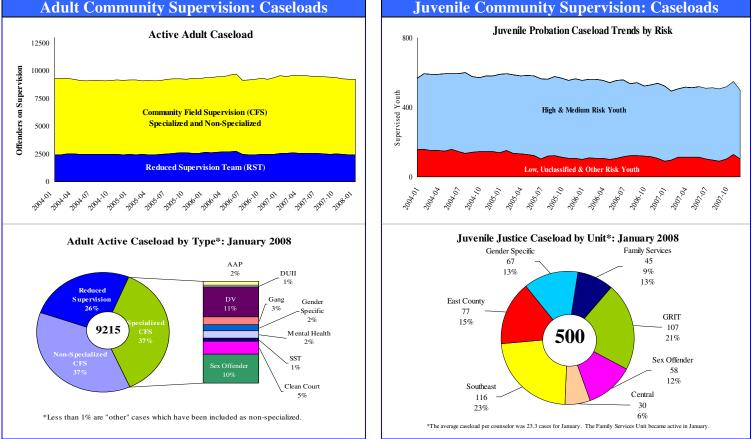


*Includes dismissed cases (typically 'no complainant') and cases found not guilty. Adult felony and misdemeanor cases only.

Disposition Type by Primary Conviction*: January 2008



*Sentenced adult felony and misdemenors primary convictions only. Primary conviction charge is the most serious charge with a conviction and may differ from the orginal primary charge. January had 1,785 convictions; 25% were felonies



Notes: Average Daily Received Cases also rebounded from a low in December; from 64 average cases in that month to 76 in January. There was a proportional shift from felony cases to misdemeanor cases from December to January. Average Daily Adult Court Outcomes experienced a 15% increase in convictions from December to January. This was almost entirely driven by an increase in the Conviction and Dismissed-Discharged categories for both misdemeanor and felony cases. Juvenile Justice Caseloads continue to be in flux with a decrease of 9.4% from December to January. This change was largely due to a decrease in the number of Family Services cases (from 82 in December to 45 in January).

Adult Community Supervision: Caseloads