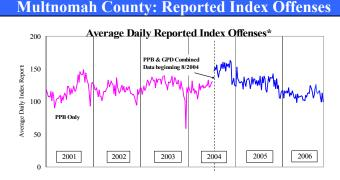
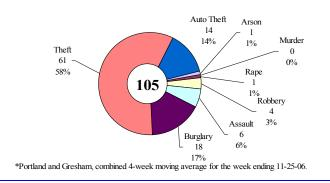
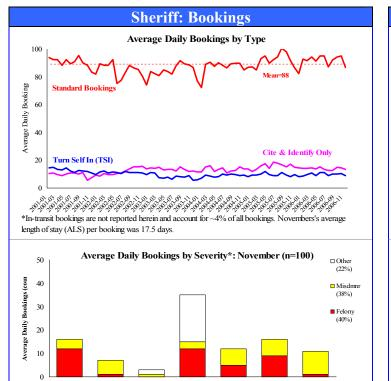
SAFETY PRIORITY BRIEF: NOVEMBER 2006



*The graph reflects the combined weekly index offenses data from Porland Police Bureau (PPB) and Gresham Police Dept (GPD), beginning 8/2004 (line in blue). According to LEDS (2005) data PPB and GPD account for 95% of all offenses county-wide. Index offenses account for about half of all reported offenses.







Drugs (16%) (8%) Charge (3%) Charge (35%) (12%) (15%) DUII (11%) Primary Charge (Percent of Total Bookings)

Other

Property

Persor

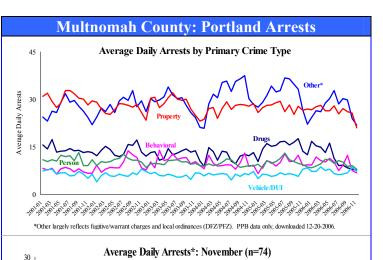
Vehicle

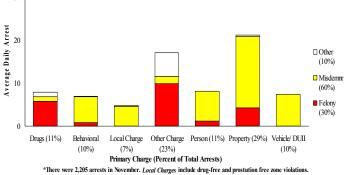
*Excludes Cite & ID. Total of 3001 bookings (100/day) through 11/30/06. Corrections Health reported 476 psych-alerts (15.9/day) for the entire month of November.

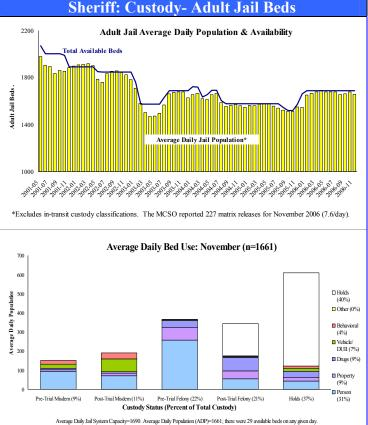
Local

Alcohol &

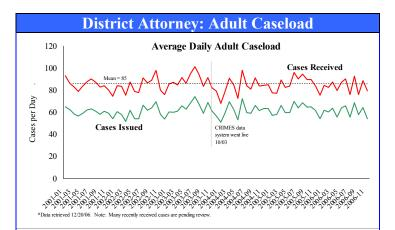
Behavioral

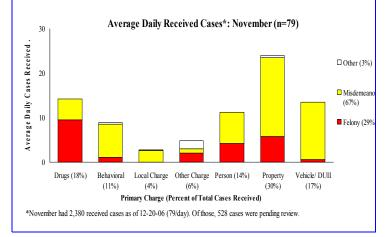


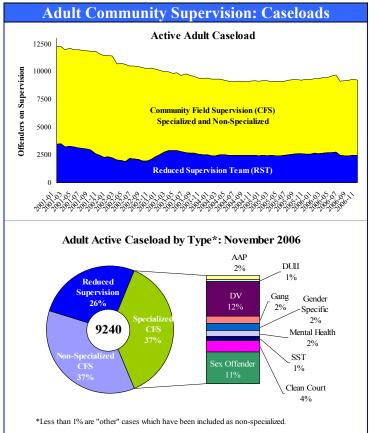




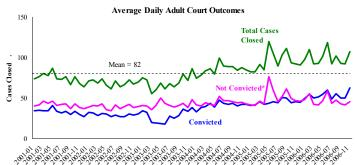
Notes: Average daily arrests decreased by 12% from October to November continuing a monthly decrease since July. The MCSO reported 227 matrix releases in November (avg. 7.6/day). Psych alerts decreased from 559 in October to 476 in November. Overall jail utilization in November was 98.3%, leaving 29 beds available on any given day.





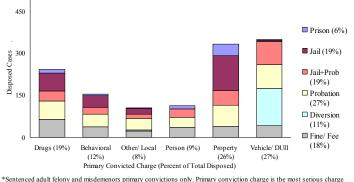


Court Processes: Sentencing Outcomes

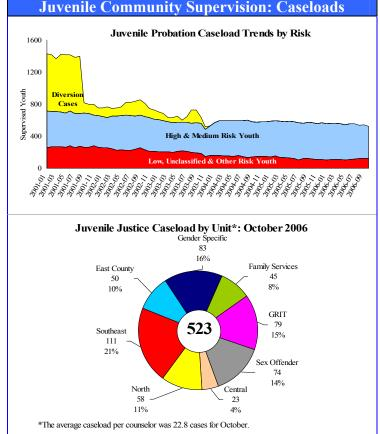


*Includes dismissed cases (typically 'no complainant') and cases found not guilty. Adult felony and misdemeanor cases only.

Disposition Type by Primary Conviction*: November 2006



*Sentenced adult felony and misdemenors primary convictions only. Primary conviction charge is the most senious charge with a conviction and may differ from the orginal primary charge. November had 1,867 convictions; 24% were felonies.



Notes: DA cases received declined from 89 per day in October to 79 per day in November. The active adult caseload decreased slightly in November.