MULTNOMAH COUNTY

Primary City: PORTLAND



2001 Adult Male Program Findings

(Male findings are weighted and represent probability-based sampling.)

Facilities in Sample: 1 Interview Refusal Rate: 18.2%

Other County Facilities: 0 Urine Refusal Rate: 4.6%

Sample Size: 1514

Total Bookings during Annual Data Collection: 4538

Age of Male Booked Arrestees (%)								Race of Ma	ale Booked	d Arrestees (%)	
Estimated Population	<21	21-25	26-30	31-35	36+	Unknown		Black	White	Hispanic	Other	Unknown
4,538	9.2%	19.1%	15.6%	17.6%	38.5%	0.0%		24.8%	63.5%	8.4%	2.7%	0.6%

Percent Male Positive for Drugs

	Total Per	Total Percent Positive		Percent Positive by Drugs and Age				Percent Positive by Drugs and Race					
	-	Confidence Interval*	<21	21-25	26-30	31-35	36+	Unknown	Black	White	Hispanic	Other	Unknown
Any Drug**	67.8%	(+/- 4 %)	82.8%	74.6%	69.5%	57.8%	64.6%	0.0%	79.8%	65.9%	47.8%	59.2%	72.2%
Cocaine	26.7%	(+/- 4 %)	15.8%	19.0%	25.1%	22.8%	35.7%	0.0%	48.0%	18.6%	28.4%	18.4%	0.0%
Marijuana	36.2%	(+/- 4 %)	67.9%	54.7%	43.8%	24.5%	21.5%	0.0%	40.4%	37.2%	20.4%	25.5%	21.0%
Opiate	11.0%	(+/- 3 %)	6.2%	9.6%	15.8%	6.9%	12.6%	0.0%	4.7%	13.6%	11.6%	7.2%	0.0%
Methamphetamine	20.4%	(+/- 3 %)	21.5%	24.8%	22.8%	20.7%	16.9%	0.0%	4.3%	27.2%	13.4%	28.7%	51.2%
PCP	0.1%	(+/- 2 %)	0.0%	0.6%	0.0%	0.0%	0.0%	0.0%	0.4%	0.0%	0.0%	0.0%	0.0%
Multiple Drug	22.0%	(+/- 3 %)	25.4%	27.8%	29.7%	12.9%	19.3%	0.0%	16.4%	25.2%	17.9%	16.5%	0.0%

Percent Male Positive for Drugs by Offense Category

referrit Male Positive for Drugs by Offense Category							
	Percent Violent	Percent Property	Percent Drug	Percent Domestic Violence	Percent Driving While Intoxicated	Percent Other	Unknown
Any Drug**	53.5%	82.8%	77.5%	51.0%	40.2%	67.0%	24.4%
Cocaine	13.5%	38.3%	38.0%	10.2%	12.4%	26.1%	11.8%
Marijuana	37.1%	37.2%	36.2%	41.1%	24.3%	34.4%	13.1%
Opiate	4.0%	17.4%	16.1%	2.7%	7.2%	9.5%	11.8%
Methamphetamine	14.7%	27.0%	21.7%	9.9%	7.7%	22.4%	17.3%
PCP	0.5%	0.0%	0.0%	0.9%	0.0%	0.0%	0.0%
Multiple Drug	14.8%	29.3%	28.6%	12.9%	8.8%	21.5%	11.8%

ADAM is a program of the National Institute of Justice, the research arm of the U.S. Department of Justice.

PORTLAND

2001 ADULT MALE PROGRAM FINDINGS

^{*} The use of weighted data allows for the computation of confidence intervals. The confidence interval provides a range of values within which the true population value is likely to fall. This allows sites to report the rate at which arrestees test positive for a drug with a specified level of confidence.

^{**} National Institute of Drug Abuse five primary drugs (cocaine, opiate, marijuana, methamphetamine, and PCP).

Description of the Male Sample

Education of Booked Arrestees (%)						
Highest educational degree completed						
None	22.7					
High school or GED	45.9					
Vocational or trade school	6.9					
Some college or two- year associate	21.0					
Four year degree or higher	3.5					

Current Housing for	r Booked Arrestees (%)						
Type of Place in Pri	Type of Place in Prior 30 Days						
House, mobile home, apartment	75.9						
Group quarters	5.9						
Hospital or care facility	1.1						
Incarceration Facility	3.0						
Shelter	1.0						
No Fixed Residence	e 12.1						
Other	1.1						

Current Employment Status for Booked Arrestees (%)					
Working full time/ active military status	31.4				
Working part-time/ seasonal	14.8				
Unemployed (looking for work)	30.0				
Unemployed (not looking for work)	10.8				
In school only	1.8				
Retired	1.2				
Disabled for work	9.9				

Current Health Insurance for Booked Arrestees (%)							
Current Health Insurance	9						
No Insurance	51.1						
Individually Purchased	2.2						
Employer or Union Funded	16.1						
State Government Funded	27.1						
Retirement Medicare	0.5						
Disability Medicare	2.0						
Multiple Types	1.1						

Self Reported Use of Five Primary Drugs

Past 12 Month Use for Bo	ooked Arrestees (%)
Crack Cocaine	22.3
Powder Cocaine	17.3
Marijuana	53.8
Heroin	12.3
Methamphetamine	27.6

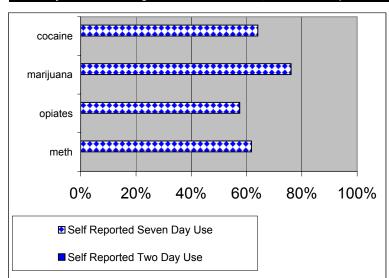
Average Number of Days Used Past Year by
Drug among Self-Reported 12-Month Users

Crack Cocaine	79
Powder Cocaine	50
Marijuana	95
Heroin	104
Methamphetamine	75

Past 30 Day Use for Booked Arrestees (%)
--

Crack Cocaine	16.9
Powder Cocaine	11.8
Marijuana	42.6
Heroin	10.2
Methamphetamine	21.2

Sensitivity Indicator: Among Male Who Test Positive, Rate of Self Report



Self-Reported Arrests in Past Year for Booked Arrestees (%)

None	38.6%
1-2	49.7%
3-5	8.7%
6 or more	3.1%

Injected Drugs in Past Year for Booked Arrestees (%)

30.7
51.1
18.3

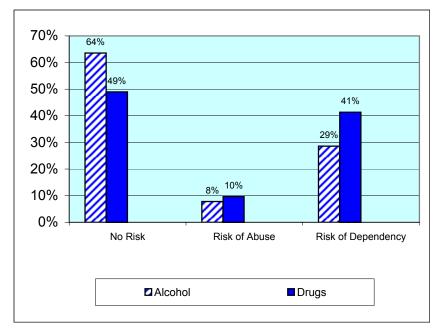


Self-Reported Male Drug Users and Their Past Experience with Treatment

		t Time by Ty _l	atment								
	Percent Any	Percent Any Inpatient				Outpatient			Mental Health Treatment		
	Treatment Ever	Ever	% Last	Ave. # Mos.	Ever	% Last	Ave. # Mos.	Ever	% Last	Ave. # Mos.	
	LVCI		Year*	Last Year		Year*	Last Year		Year*	Last Year	
Crack Cocaine Users	79.8	67.1	19.0	3.0	49.8	32.9	4.0	24.3	6.0	2.0	
Powder Cocaine Users	78.5	60.3	17.9	3.0	52.8	31.2	4.0	25.5	2.3	2.0	
Marijuana Users	65.2	43.8	16.9	3.0	41.0	32.6	4.0	18.3	8.6	2.0	
Methamphetamine Users	71.1	52.6	13.1	3.0	47.0	28.3	3.0	19.1	9.7	2.0	
Heroin Users	86.7	73.2	11.6	2.0	54.6	32.2	4.0	28.1	1.2	1.0	

*Rate based on those who reported ever receiving inpatient, outpatient, or mental health treatment, respectively.

Male Risk of Dependency and Abuse



Defining Dependence & Abuse** -----

Dependence: Pattern of alcohol or drug use resulting in a combination of three or more indicators, including using more than intended, neglecting responsibilities, wanting to cut down, others object to use, frequently thinking about using, and using to relieve emotions; provided that thinking about using or relieving emotions is included in the three or more indicators. If both thinking about using and relieving emotions are the only two indicators, this indicates dependence. Abuse: Pattern of alcohol or drug use resulting in a combination of two indicators from those listed above; except, if the two indicators are both thinking about drinking/using drugs and relieving emotions. Also, abuse is indicated if three or more are indicated but neither thinking about use nor relieving emotions is reported. Note: For both dependence and abuse, positive responses to using more than intended and neglecting responsibilities represent only one indicator. Further, designations are mutually exclusive.

**Based on American Psychiatric Association DSM-IV criteria.

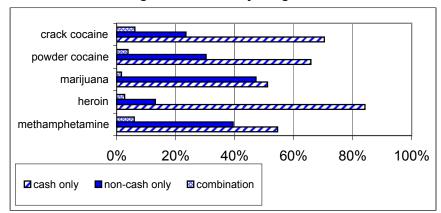


Dynamics of Drug Markets in Past 30 Days for Male Arrestees

% Reporting Circumstance of Last Drug Buy								
	n	Public Building	House Apartment	Outdoor Area	Other Area			
Crack Cocaine	95	8.8	33.8	57.0	0.4			
Powder Cocaine	60	10.9	28.3	60.0	0.7			
Marijuana	153	9.0	56.0	33.7	1.3			
Heroin	65	5.8	31.8	59.6	2.8			
Methamphetamine	97	14.3	70.3	15.5	0.0			

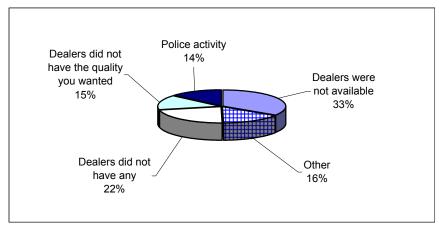
Methods of Obtaining the Five Primary Drugs





Reasons Why Drugs Not Purchased by Events



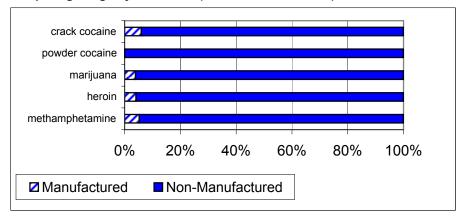


% Reporting Other than Cash Transaction Trade Trade **Trade** n **Drugs** Property Sex Other* **Crack Cocaine** 80 1.2 6.6 2.2 90.0 **Powder Cocaine** 56 85.6 3.8 10.7 0.0 Marijuana 274 1.5 0.9 0.3 97.3 Heroin 38 0.0 14.2 0.0 85.8 Methamphetamine 121 2.1 8.5 0.6 88.9

*Credit, fronted, manufactured, transport/steal drugs, gift, other)

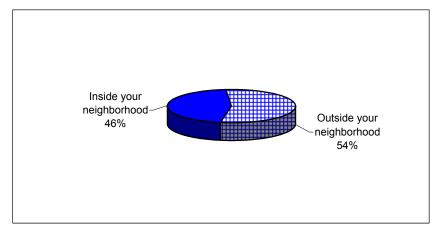
Acquiring Drugs by Non-Cash (Manufacture or Other)

n = 370



Location of Drug Purchase

n = 319



MULTNOMAH COUNTY

Primary City: PORTLAND



2001 Adult Female Program Findings

(Female findings are unweighted and not based on probability sampling.)

Facilities in Sample: 1 Interview Refusal Rate: 13.6%

Other County Facilities: 0 Urine Refusal Rate: 6.5%

Sample Size: 172

e of Female Booked Arrestees (%)									Race of Fe	male Book	ced Arrestee	s (%)	
Estimated Population		<21	21-25	26-30	31-35	36+	Unknown		Black	White	Hispanic	Other	Unknown
	172	13.4%	14.5%	11.6%	22.1%	37.2%	1.2%		20.3%	70.9%	2.3%	4.1%	2.3%

Percent Female Positive for Drugs

	Total Percent Positive			Percent Positive by Drugs and Age				Percent Positive by Drugs and Race					
		Confidence Interval*	<21	21-25	26-30	31-35	36+	Unknown	Black	White	Hispanic	Other	Unknown
Any Drug**	72.6%	N/A	90.0%	76.2%	55.6%	76.2%	64.3%	0.0%	84.0%	69.7%	66.7%	66.7%	66.7%
Cocaine	37.2%	N/A	35.0%	33.3%	33.3%	33.3%	42.9%	0.0%	56.0%	28.9%	66.7%	50.0%	33.3%
Marijuana	23.9%	N/A	50.0%	42.9%	22.2%	9.5%	9.5%	0.0%	28.0%	23.7%	0.0%	16.7%	33.3%
Heroin	21.2%	N/A	15.0%	14.3%	22.2%	19.0%	28.6%	0.0%	8.0%	25.0%	33.3%	16.7%	33.3%
Methamphetamine	20.4%	N/A	25.0%	14.3%	11.1%	38.1%	14.3%	0.0%	4.0%	28.9%	0.0%	0.0%	0.0%
PCP	0.9%	N/A	5.0%	0.0%	0.0%	0.0%	0.0%	0.0%	0.0%	1.3%	0.0%	0.0%	0.0%
Multiple Drug	24.8%	N/A	35.0%	19.0%	33.3%	23.8%	21.4%	0.0%	12.0%	28.9%	33.3%	16.7%	33.3%

Percent Female Positive for Drugs by Offense Category

	Percent Violent	Percent Property	Percent Drug	Percent Domestic Violence	Percent Driving While Intoxicated	Percent Other	Unknown
Any Drug**	61.5%	77.4%	74.3%	62.5%	33.3%	74.5%	0.0%
Cocaine	23.1%	32.3%	51.4%	37.5%	33.3%	39.2%	0.0%
Marijuana	23.1%	29.0%	17.1%	25.0%	0.0%	21.6%	0.0%
Heroin	0.0%	16.1%	20.0%	0.0%	11.1%	33.3%	0.0%
Methamphetamine	23.1%	29.0%	22.9%	12.5%	0.0%	17.6%	0.0%
PCP	0.0%	0.0%	2.9%	0.0%	0.0%	0.0%	0.0%
Multiple Drug	7.7%	22.6%	28.6%	12.5%	11.1%	31.4%	0.0%

ADAM is a program of the National Institute of Justice, the research arm of the U.S. Department of Justice.

PORTLAND

2001 ADULT FEMALE PROGRAM FINDINGS

^{*} Confidence intervals are not reported because female samples are not probability-based.

^{**} National Institute of Drug Abuse five primary drugs (cocaine, heroin, marijuana, methamphetamine, and PCP).

Description of the Female Sample

Education of Booked Arrestees (%)					
Highest educational degree completed					
None	29.5				
High school or GED	40.2				
Vocational or trade school	5.7				
Some college or two- year associate	22.1				
Four year degree or higher	2.5				

Current Housing for B	Booked Arrestees (%)					
Type of Place in Prior 30 Days						
House, mobile home, apartment	76.0					
Group quarters	5.8					
Hospital or care facility	1.7					
Incarceration Facility	2.5					
Shelter	0.0					
No Fixed Residence	12.4					
Other	1.7					

Current Employment Booked Arrestee	
Current Work Status	
Working full time/ active military status	23.0
Working part-time/ seasonal Unemployed	16.8
(looking for work) Unemployed (not	25.7
looking for work)	22.1
In school only	2.7
Retired Disabled for work	0.0 9.7
DISABled for Work	9.7

Current Health Insuran Booked Arrestees (Current Health Insurance	%)
No Insurance	39.7
Individually Purchased	1.7
Employer or Union Funded	11.6
State Government Funded	44.6
Retirement Medicare	0.0
Disability Medicare	1.7
Multiple Types	0.8

Self Reported Use of Five Primary Drugs

Past 12 Month Use for Booked Arrestees (%)					
Crack Cocaine	34.7				
Powder Cocaine	20.7				
Marijuana	38.8				
•					
Heroin	22.3				
Methamphetamine	36.4				

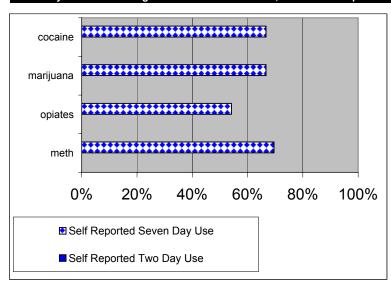
Average Number of Days Used Past Year by Drug among Self-Reported 12-Month Users

Crack Cocaine	78
Powder Cocaine	66
Marijuana	82
Heroin	133
Methamphetamine	103

Past 30 Da	Use for Booked Arrestees (%)

Crack Cocaine	24.6
Powder Cocaine	14.4
Marijuana	30.5
Heroin	18.6
Methamphetamine	28.8

Sensitivity Indicator: Among Female Who Test Positive, Rate of Self Report



Self-Reported Arrests in Past Year for Booked Arrestees (%)

None	41.2%
1-2	44.5%
3-5	11.8%
6 or more	2.5%

Injected Drugs in Past Year for Booked Arrestees (%)

22.9
44.9
32.2

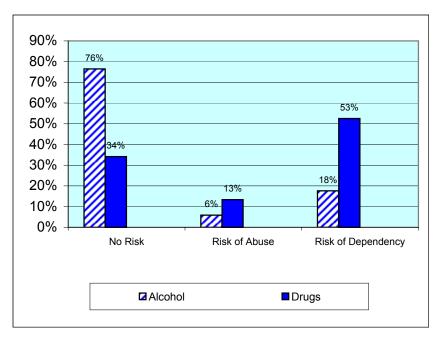


Self-Reported Female Drug Users and Their Past Experience with Treatment

Percent Treatment Time by Type of Treatment										
	Percent Any		Inpatient		Outpatient			Mental Health Treatment		
	Treatment Ever	Ever	% Last	Ave. # Mos.	Ever	% Last	Ave. # Mos.	Ever	% Last	Ave. # Mos.
			Year*	Last Year		Year*	Last Year		Year*	Last Year
Crack Cocaine Users	71.4	64.3	16.2	3.0	42.9	27.4	3.0	19.0	3.8	1.0
Powder Cocaine Users	80.0	68.0	5.6	1.0	44.0	30.6	4.0	24.0	3.8	1.0
Marijuana Users	70.2	48.9	2.7	1.0	34.0	36.1	4.0	27.7	3.8	1.0
Methamphetamine Users	72.7	52.3	3.2	1.0	47.7	32.3	4.0	20.5	3.8	1.0
Heroin Users	92.6	77.8	4.6	2.0	55.6	34.2	4.0	25.9	3.8	1.0

^{*}Rate based on those who reported ever receiving inpatient, outpatient, or mental health treatment, respectively.

Female Risk of Dependency and Abuse



Defining Dependence & Abuse** -----

Dependence: Pattern of alcohol or drug use resulting in a combination of three or more indicators, including using more than intended, neglecting responsibilities, wanting to cut down, others object to use, frequently thinking about using, and using to relieve emotions; provided that thinking about using or relieving emotions is included in the three or more indicators. If both thinking about using and relieving emotions are the only two indicators, this indicates dependence. Abuse: Pattern of alcohol or drug use resulting in a combination of two indicators from those listed above; except, if the two indicators are both thinking about drinking/using drugs and relieving emotions. Also, abuse is indicated if three or more are indicated but neither thinking about use nor relieving emotions is reported. Note: For both dependence and abuse, positive responses to using more than intended and neglecting responsibilities represent only one indicator. Further, designations are mutually exclusive.

**Based on American Psychiatric Association DSM-IV criteria.

PORTLAND

2001 ADULT FEMALE PROGRAM FINDINGS



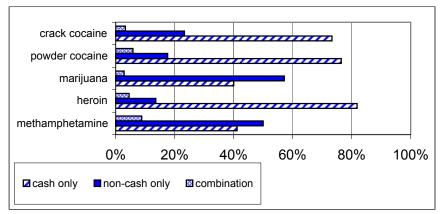
Dynamics of Drug Markets in Past 30 Days for Female Arrestees

% Reporting Circumstance of Last Drug Buy							
	n	Public Building	House Apartment	Outdoor Area	Other Area		
Crack Cocaine	22	0.0	31.8	63.6	4.5		
Powder Cocaine	14	0.0	7.1	85.7	7.1		
Marijuana	11	27.3	45.5	27.3	0.0		
Heroin	16	0.0	18.8	75.0	6.3		
Methamphetamine	14	7.1	50.0	35.7	7.1		

Methods of Obtaining the Five Primary Drugs



n = 17



Reasons Why Drugs Not Purchased by Events

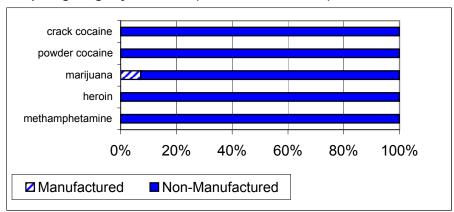


% Reporting Other than Cash Transaction Trade Trade Trade n **Drugs** Property Sex Other* **Crack Cocaine** 17 0.0 0.0 23.5 76.5 **Powder Cocaine** 90.0 10 0.0 10.0 0.0 Marijuana 96.4 28 0.0 0.0 3.6 0.0 Heroin 12 8.3 0.0 91.7 Methamphetamine 24 0.0 4.2 0.0 95.8

*Credit, fronted, manufactured, transport/steal drugs, gift, other)

Acquiring Drugs by Non-Cash (Manufacture or Other)

n = 56



Location of Drug Purchase

n = 46

