Public Safety Coordinating Council of Multnomah County

Public Safety Trends Summary

The Public Safety Trends document provides an executive level summary of operational data for many of the decision points and agencies in Multnomah County's public safety system. The statistics in the Report are compiled from the Decision Support System – Justice (DSSJ) data warehouse.

December 2012

Dear Reader,

Welcome to the Public Safety Trends Summary Report produced by Multnomah County's Local Public Safety Coordinating Council. The purpose of this report is to provide an executive level summary of operational data for many of the decision points in the County's Public Safety System for the Council's Executive Committee, partner agency staff, and members of the public.

The statistics detailed in this report are sourced from the County's Decision Support System – Justice data warehouse (DSSJ). The data contained in DSSJ is sourced from the host agency systems and is regularly audited for accuracy. Additionally, the data presented in this report is regularly reviewed by the owner agency analysts for consistency and clarity.

The Report provides both long term trend data and near term descriptive statistics. The long term trends section provides a description of how certain types of events, case types, and charge levels have changed over time. The short-term trends section provides a more detailed description of the data presented in the long-term trend section. Measures of reported Incidents, Arrest, Disposition, and Sentencing are reported at the case unit level. Measures for Booking and Custody are reported at the person level.

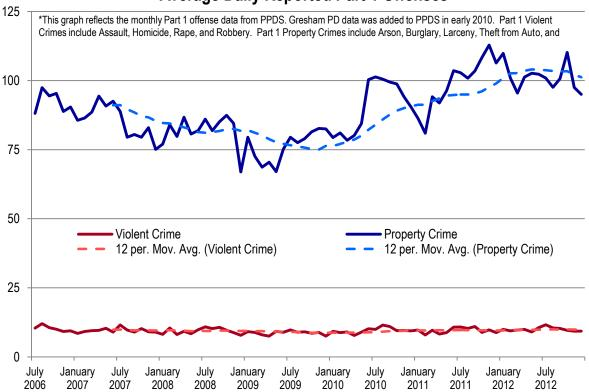
The Public Safety Trends Report is produced on a regular basis and serves as a starting point for broader investigations of trends in local public safety. Frequently, the Report will contain a special analysis section providing a systems perspective of specific areas in the local public safety system.

Matt O'Keefe Lauren Brown Keith Falkenberg
Public Safety System Analyst Research Analyst Policy Advisor

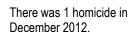




Average Daily Reported Part 1 Offenses*



Average Daily Reported Part 1 Offenses for December 2012

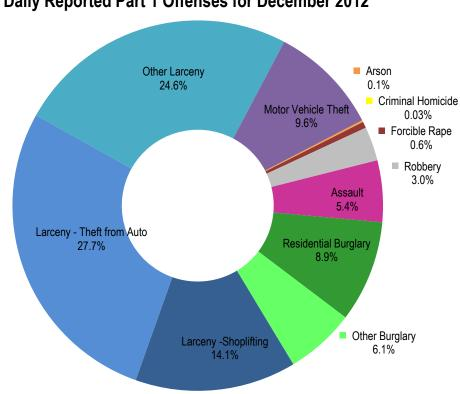


Violent crime represented 8.9% of the reported Part 1 offenses in December 2012, which is comparable to the prior month.

There was a 23% decrease in reported motor vehicle thefts from the previous month.

Average daily Part 1 offenses in December 2012= 104.3

Source: DSSJ/PPDS

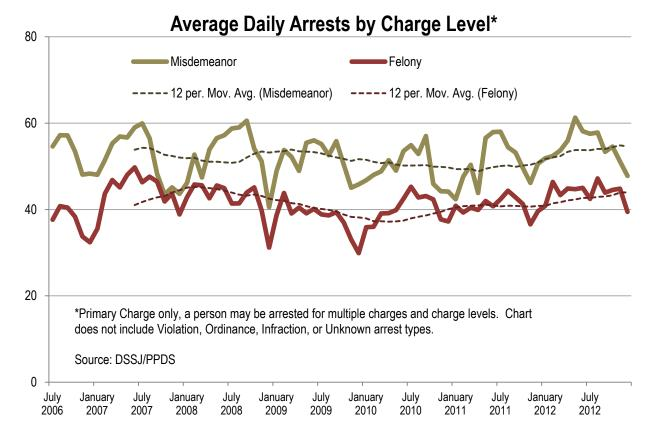


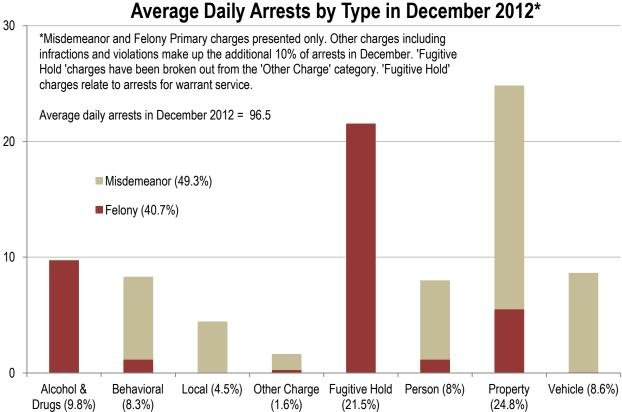
Source: DSSJ/PPDS



Contact Lauren Brown with questions or concerns lauren.brown@multco.us
Current and past editions of this report are available at www.lpscc.org



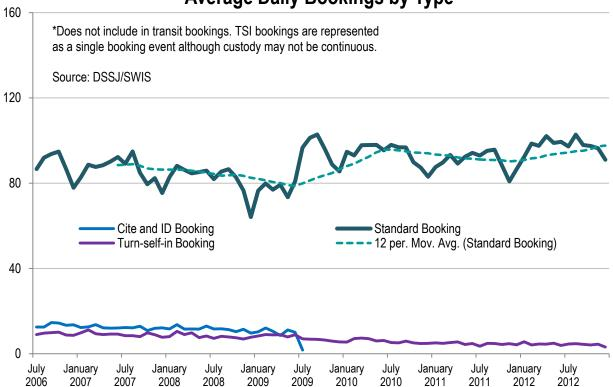




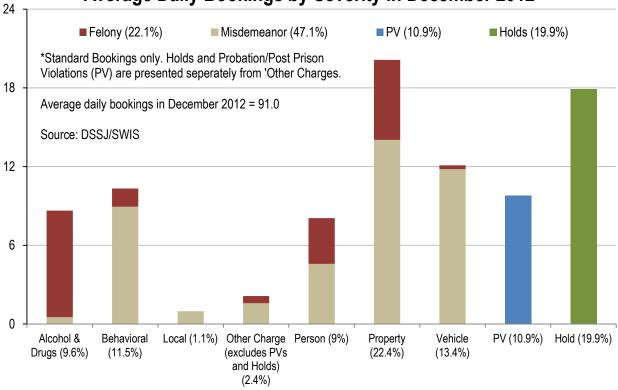






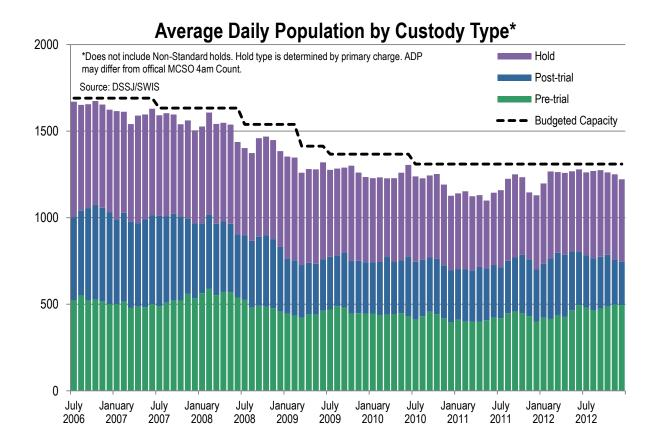


Average Daily Bookings by Severity in December 2012*

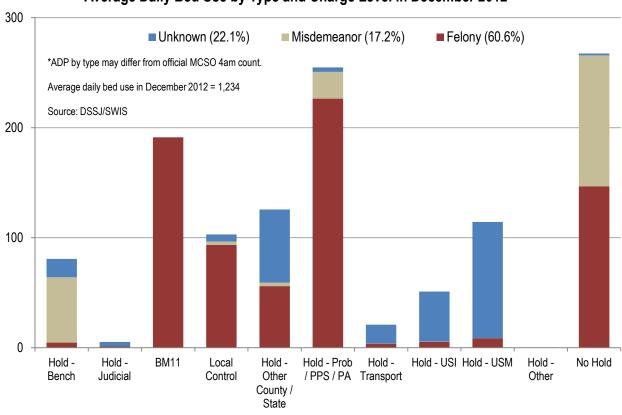








Average Daily Bed Use by Type and Charge Level in December 2012





PUBLIC SAFETY
COORDINATING
COUNCIL OF
MULTNOMAH
COUNTY

Average Daily Cases Disposed by Charge Level*

