## Public Safety Coordinating Council of Multnomah County Public Safety Trends Summary

The Public Safety Trends document provides an executive level summary of operational data for many of the decision points and agencies in Multhomah County's public safety system. The statistics in the Report are compiled from the Decision Support System – Justice (DSSJ) data warehouse.

## July 2013

Dear Reader,

Welcome to the Public Safety Trends Summary Report produced by Multnomah County's Local Public Safety Coordinating Council. The purpose of this report is to provide an executive level summary of operational data for many of the decision points in the County's Public Safety System for the Council's Executive Committee, partner agency staff, and members of the public.

The statistics detailed in this report are sourced from the County's Decision Support System – Justice data warehouse (DSSJ). The data contained in DSSJ is sourced from the host agency systems and is regularly audited for accuracy. Additionally, the data presented in this report is regularly reviewed by the owner agency analysts for consistency and clarity.

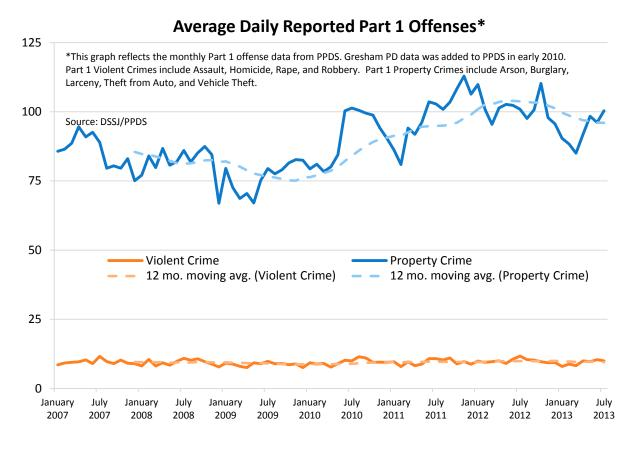
The Report provides both long term trend data and near term descriptive statistics. The long term trends section provides a description of how certain types of events, case types, and charge levels have changed over time. The short-term trends section provides a more detailed description of the data presented in the long-term trend section. Measures of reported Incidents, Arrest, Disposition, and Sentencing are reported at the case unit level. Measures for Booking and Custody are reported at the person level.

The Public Safety Trends Report is produced on a regular basis and serves as a starting point for broader investigations of trends in local public safety. Frequently, the Report will contain a special analysis section providing a systems perspective of specific areas in the local public safety system.

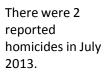
Matt O'Keefe Public Safety System Analyst Lauren Brown Research Analyst





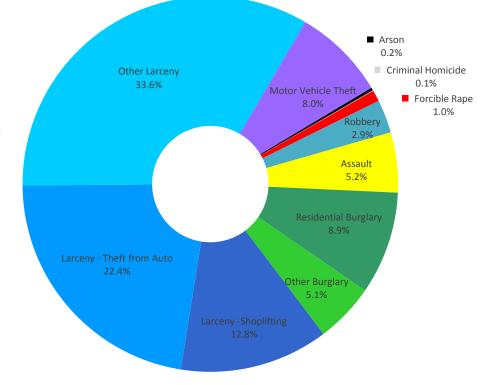


Average Daily Part 1 Offenses for July 2013



Reported Part 1 Offenses are down by an average of 10.3 reported incidents per day in 2013 when compared to January-July of 2012.

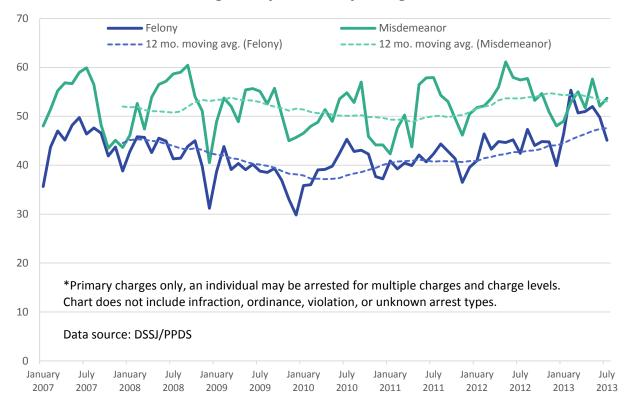
Average daily Part 1 offenses in July 2013 = 110.3







40



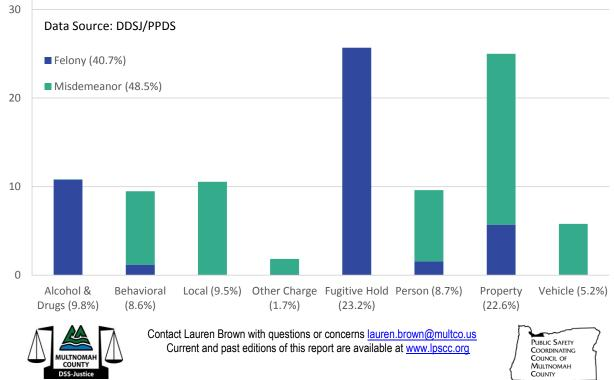
## Average Daily Arrests by Charge Level\*

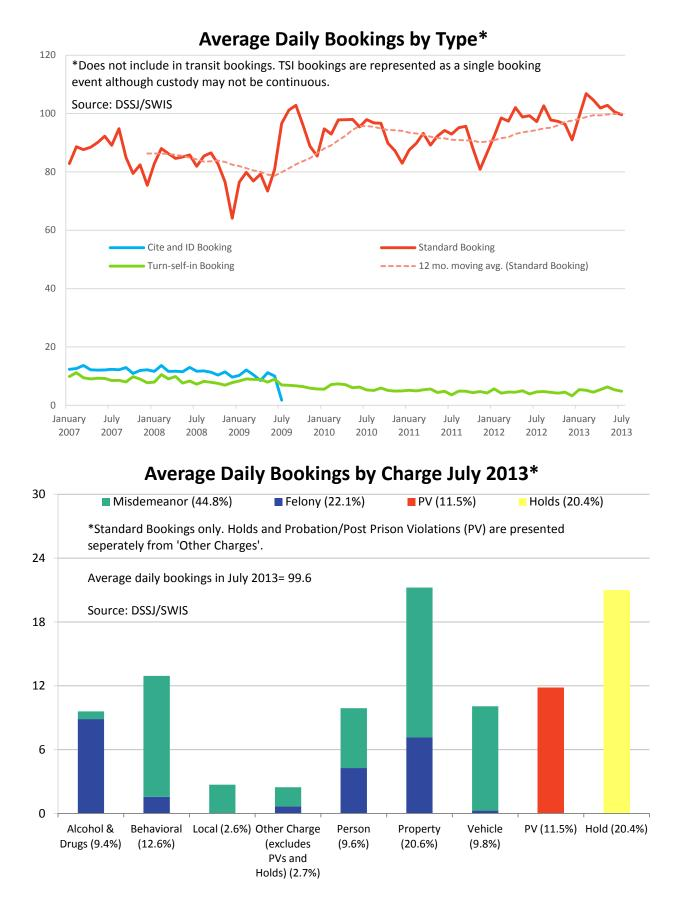
## Average Daily Arrests by Type in July 2013\*

\*Felony and misdemeanor primary charges presented only. Other charges including infractions and violations make up the additional 10.8% of arrests in July. 'Fugitive Hold' charges have been broken out from the 'Other Charge' category. 'Fugitive Hold' related to arrests for warrant service.

```
Average daily arrests in July 2013 = 110.8
```

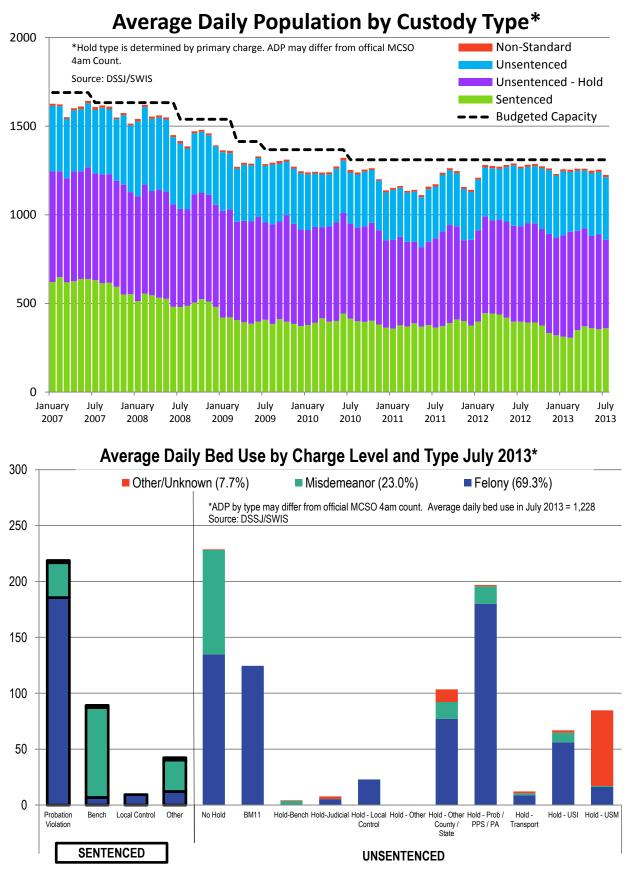
OUNTY





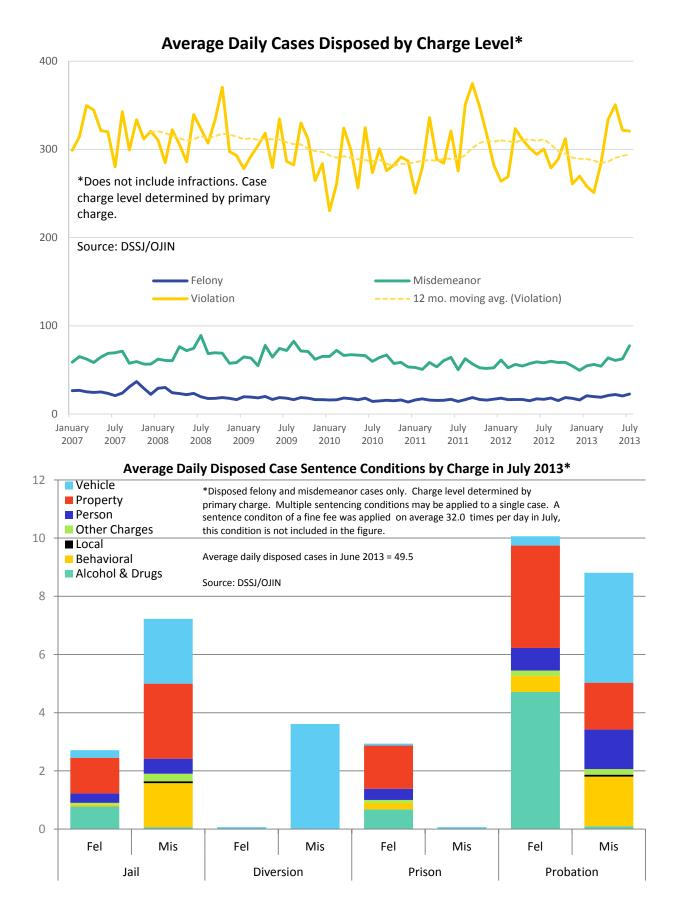






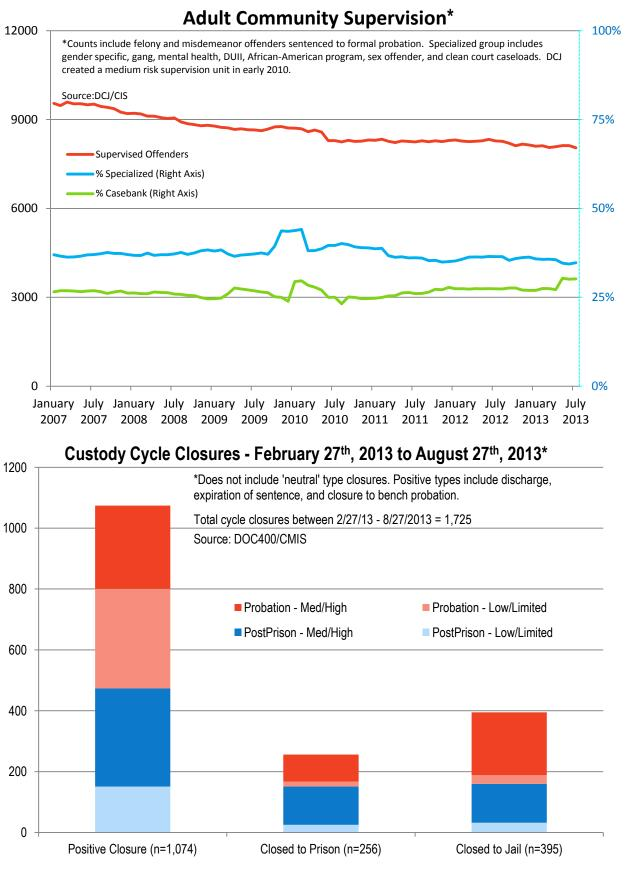
MULTNOMAH COUNTY DSS-Justice











MULTNOMAH COUNTY DSS-Justice

