Public Safety Coordinating Council of Multnomah County

Public Safety Trends Summary

The Public Safety Trends document provides an executive level summary of operational data for many of the decision points and agencies in Multnomah County's public safety system. The statistics in the Report are compiled from the Decision Support System – Justice (DSSJ) data warehouse.

April 2013

Dear Reader,

Welcome to the Public Safety Trends Summary Report produced by Multnomah County's Local Public Safety Coordinating Council. The purpose of this report is to provide an executive level summary of operational data for many of the decision points in the County's Public Safety System for the Council's Executive Committee, partner agency staff, and members of the public.

The statistics detailed in this report are sourced from the County's Decision Support System – Justice data warehouse (DSSJ). The data contained in DSSJ is sourced from the host agency systems and is regularly audited for accuracy. Additionally, the data presented in this report is regularly reviewed by the owner agency analysts for consistency and clarity.

The Report provides both long term trend data and near term descriptive statistics. The long term trends section provides a description of how certain types of events, case types, and charge levels have changed over time. The short-term trends section provides a more detailed description of the data presented in the long-term trend section. Measures of reported Incidents, Arrest, Disposition, and Sentencing are reported at the case unit level. Measures for Booking and Custody are reported at the person level.

The Public Safety Trends Report is produced on a regular basis and serves as a starting point for broader investigations of trends in local public safety. Frequently, the Report will contain a special analysis section providing a systems perspective of specific areas in the local public safety system.

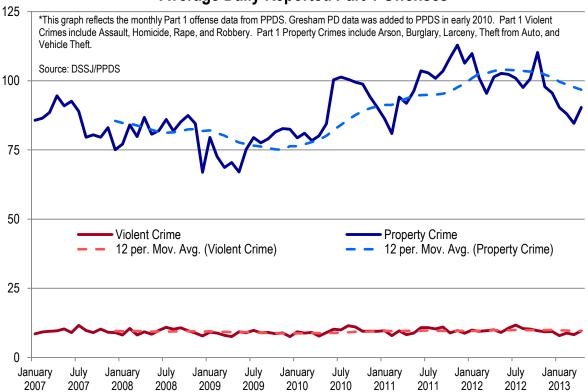
Matt O'Keefe
Public Safety System Analyst

Lauren Brown Research Analyst

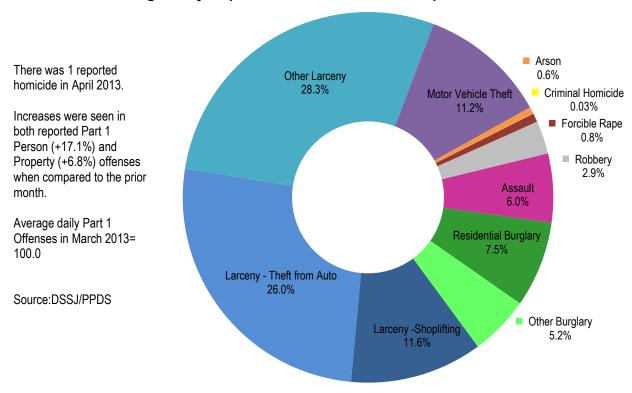




Average Daily Reported Part 1 Offenses*



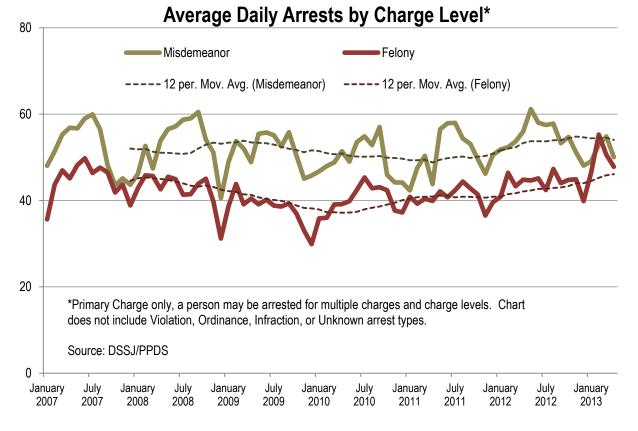
Average Daily Reported Part 1 Offenses for April 2013

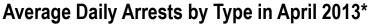




Contact Lauren Brown with questions or concerns lauren.brown@multco.us
Current and past editions of this report are available at www.lpscc.org

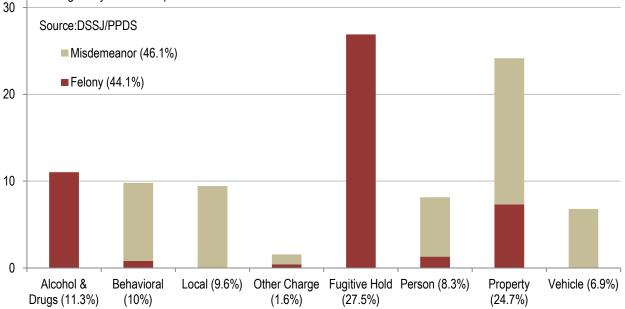






*Misdemeanor and Felony primary charges presented only. Other charges including infractions and violations make up the additional 9.7% of arrests in April. 'Fugitive Hold 'charges have been broken out from the 'Other Charge' category. 'Fugitive Hold' charges relate to arrests for warrant service.

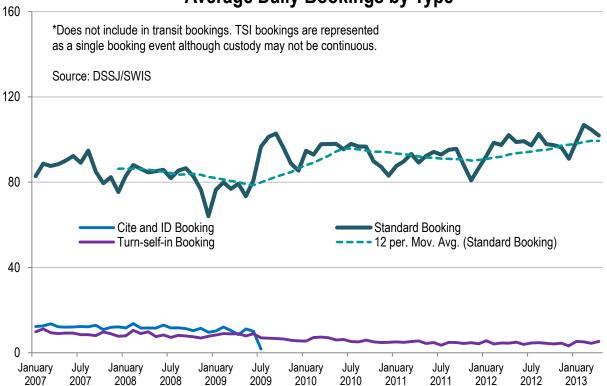
Average daily arrests in April 2013 = 108.4



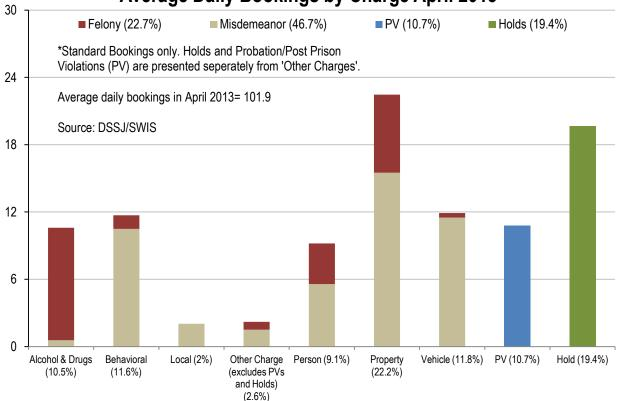








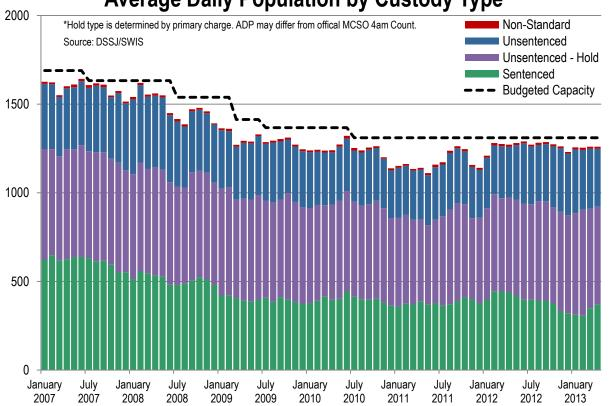




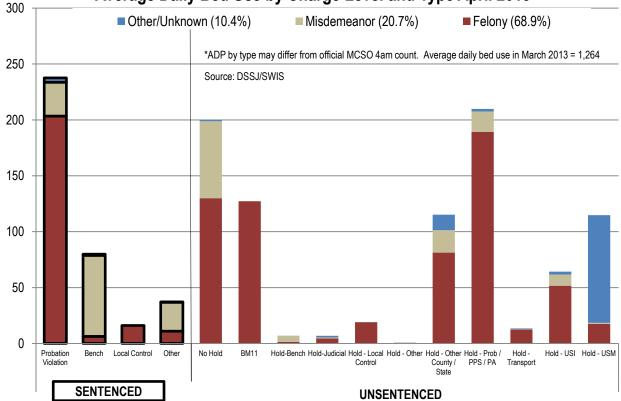


PUBLIC SAFETY
COORDINATING
COUNCIL OF
MULTINOMAH
COUNTY













Average Daily Cases Disposed by Charge Level*

