Budget Preparation Manual

FY 2018

December 09, 2016 Version 1.0

Multnomah County Budget Office

Budget Office Staff:

Adam Brown Shannon Gutierrez Ching Hay Mike Jaspin Dianna Kaady Jeff Renfro Allegra Willhite Chris Yager

Section 1: Budget Overview and Resources

Introduction	1
Financial Context for Budget Policy Decisions	1
Policy Direction from the Chair's Office	2
Department General Fund Allocations	
State Starting Point	3
What's New	4
Key Reminders	5
Multnomah County Budget Process	7
How to Use This Manual	8
Budget Process and Questica Documents	
Budget Calendars	.10
Budget Trainings	
Budget Office Contacts	.11
Indirect Rates	
Internal Service Allocations	.12
Budget Submission Checklist	.12

Section 2: Department Requested Budget Part A: Budgeting in Questica

Introduction	15
Program Offers 101	
What Makes a Good Program Offer?	15
Scaling Programs	
Program Offer Creation in Questica	17
Starting Point	17
Finding a Program Offer Document	17
Preparing Program Offer Documents	19
General Document Information	19
Program Offer Name and Number	19
Documents	19
Notes	20
Program Offer Details	20
Program Contact	20
Program Offer Types	21
Related Program Offers	22
Program Characteristics	23
Executive Summary	27
Program Description	28
Legal and Contractual Obligations	28
Explanation of Revenues	29
Last Year this Program Was	30
Significant Program Changes	31
Performance Measures	32
Entering Performance Measures	32
Performance Measure Types	33

Performance Measure – Description	34
Performance Measure Reporting	35
Reviewing Program Offers	36
Budget Detail: Expenditures, Revenue, and Position Allocations	39
Entering Expenditures and Revenues	39
Entering Multiple Lines of Data	42
Importing and Exporting Expenditures and Revenues	42
Contracted Services	42
Contracted Services Report	43
Costing and Allocating Positions	44
Authorized Positions	
Position Costing	44
Assumptions behind Position Costs	45
Types of Positions	46
Update or Change Positions	46
Allocating Positions to Program Offers	47
Position List Report	48
Where are Position Costs?	49
Allocating Positions to Multiple Cost Objects or Program Offers	49
Under/Over Allocated Positions	50
Vacant Positions and Manual Adjustments to Position Costs	51

Section 3: Department Requested Budget Part B: Accompanying Documents

Budget Submission Documents	53
Department Narratives	53
Department Overview	53
Budget Overview	54
Successes and Challenges	
Diversity and Equity	
Budget by Division Table	54
Division Narrative	55
Current Year Estimate (CYE)	55
History Crosswalk	
Department Director's Transmittal Letter	58
Bed Inventory	

Section 4: Preparing the Proposed Budget: Budget Adjustments

Budget Adjustments	61
Budget Adjustment Documents Overview	61
Preparing Budget Adjustment Documents	62
General	62
Documents and Notes	62
Adjustment Description	62
Expenditures and Revenues	63
Adding Indirect, Risk Fund, and Internal Services	64

Contracted Services	64
Position Allocations	64
Editing Narrative and Performance Measures	65
Adding a New Program Offer	66
Adding a Program Offer that was Created but Never Submitted	66
Remove a Program Offer	67
Budget Adjustment Reporting	67
Include Department Submit Parameter	68

Section 5: Preparing the Adopted Budget: Budget Amendments

Budget Amendments	70
10% Rule	70
Amendment Types	70
Board Amendments	70
Program Amendments	71
Technical Amendments	71
Staffing Amendments	71
Revenue Amendments	72
Carryover Amendments	
Budget Amendment Documents Overview	72
Preparing Budget Amendment Documents	73
General Information	73
Program Offer Amendment Section	
Expenditures and Revenues	74
Adding Indirect, Risk Fund, and Internal Services	75
Contracted Services	75
Position Allocations	75
Editing Narrative and Performance Measures	75
Adding a New Program Offer	76
Adding a Program Offer that was Created but Never Submitted	
Remove a Program Offer	77
Amendment Reporting	77
Include Department Submit	78

Section 6: Changes after Adoption: Budget Modifications

Formal Budget Modifications (Budmods)	80
Internal Budget Modifications	
Contingency Requests	81
Notices of Intent (NOI) to Apply for Grants	
Supplemental Budget	

Appendix A: Cost Element Definitions

Expenditures	83
Personnel Costs	
Direct Materials & Services	

Internal Service Reimbursements & Cash Transfers	98
Table of Commonly Used ISR Cost Elements	98
Revenues	103
Restricted or Program Revenues: Grants & Contributions	103
Restricted or Program Revenues: Fees & Charges for Services	106
Unrestricted or General Revenues: Taxes	109
Other Revenues	112

Appendix B: Performance Measurement

Introduction to Performance Measurement	115
Developing Performance Measures	
Performance Measurement Challenges	

Appendix C: Style Guide

Style Guide	
Multnomah County Specific Guidelines121	
General Style Guidelines	

Appendix D: Questica Reports

Reports in Questica	
Aggregate Reports	
Contract Services Report	
Exp/Rev Detail for Excel – All Stages	
Exp/Rev Detail for Excel – Current State	
Position Allocations by Program Offer for Excel – Current S	tate127
Position List	
Performance Measures by Program Offer	
Position Over/Under Allocation	
Program Offer Report – Multiple Officers	
Individual Document Reports	
BudMod APR	
BudMod Exp/Rev/FTE	
Budget Adjustment Detail Report – Contextual	
Amendment Detail Report	
Program Offer Report Contextual	

Section 1 FY 2018 Budget Overview and Resources

Introduction	The Budget Manual is a guide to assist Multnomah County departments with budget development. It provides important budget policy information and step-by-step instructions on how to build and submit a department budget in Questica, the County's budgeting software. Please remember that updates and changes may occur during the budget process. In order to keep departments informed of any changes, the Budget Office uses email communications, website updates (www.multco.us/budget), and direct person-to-person communication.
Financial Context for Budget Policy	The County's FY 2018 budget will be marked by transitions at the Federal, State, and local level, including three new Board members who will be sworn-in January 2017 and participate in the FY 2018 budget adoption process.
Decisions	Financially, the County's General Fund picture is relatively strong and stable by historical standards. This is due to the continued strength in the Portland metropolitan area economy and prudent financial management by the Board.
	While the County can fund current services for several years, we are transitioning into a period of faster labor cost growth, due in part to PERS, and slower revenue growth due to the structure of our property tax system. Additionally, the County will face increased debt payments associated with the Downtown Courthouse, the Health Department Headquarters, and the ERP implementation project.
	The result is that that the County will be unable to sustain, over the long- term, any additional or expanded programs in FY 2018.
	At the State level, the Governor and Legislature face a \$1.7 billion gap that will impact the County and its residents. It is unlikely we will have any certainty about the State budget until after the County adopts its budget.
	At the Federal level there is also transition. A new Congress and Presidential Administration brings great uncertainty as to what the impact will be on the economy, regulations, funding for County programs, or other services for County residents.
	The challenge for the County in preparing its FY 2018 budget will be to address our long-term capital needs, provide for services today, and prepare to address uncertainty at the State and Federal level, all while maintaining financial resiliency in preparation for the next recession.

To provide the Chair with flexibility and options, departments will be asked to submit General Fund budgets that reflect a 2% reduction from current service levels as a starting point. Departments should also expect a significant amount of one-time-only funds to be dedicated to capital needs. Not only is this Board policy, but it is also a proactive approach to manage debt and capital needs while providing for ongoing services.

For reference, the full FY 2018 General Fund forecast can be found at <u>https://multco.us/budget/economic-forecasts-and-revenue-information</u>.

Policy Direction from the Chair's Office

General Fund Allocation – The Chair is asking departments to submit General Fund budgets that reflect a 2% reduction from current service level budgets as a starting point.

Additional, New, Ongoing Funds and Backfill of Grants – Departments should focus on accomplishing their goals with existing resources or by reallocating within existing resources. Potential requests should be limited and discussed with the Chair's Office and the Budget Office at the January check-in. *The same holds true for backfilling of grant funds with General Fund.*

One-Time-Only Requests – Requests for one-time-only General Fund resources should be limited and discussed with the Chair's Office and Budget Office at the January check-in or sooner.

Restoration of Proposed Reductions – Program offers requesting restoration of a proposed reduction to meet the 2% constraint will be accepted. They should be clearly scaled from the main program offer and marked out of target (page 16).

(Note: Departments are not required to provide scaled offers for every reduction, but will be asked as part of the January check-in how the 2% General Fund reduction was met.)

All of the above should be documented in the department's transmittal letter (page 58).

COLA for General Fund Human Services Contractors – **2.25% for FY 2018** This COLA is included in the materials and supplies inflation rate in the General Fund constraint.

Department General Fund Allocations

The Budget Office provides General Fund Allocations to departments on December 9, 2016 as part of the "Big Release", when budget submission materials are made available to departments.

General Fund Allocations

Departments are being asked to constrain their General Fund budgets (including Video Lottery funds) by 2% for FY 2018. Below are some general principles to keep in mind when developing the budget:

- 1. Preserve direct services.
- 2. Re-examine what programs do in light of the County's core mission.
- 3. Look for innovative ways to do business.
- 4. Avoid changes that reduce revenues.
- 5. Resist the temptation to be overly optimistic about revenues.
- 6. Avoid one-time-only solutions to bridge into the next year.
- 7. Consider the effect of budget decisions on workforce, morale, safety, and recruitment/retention.
- 8. Consider collaboration with other departments.

Reductions may not be taken in:

- Internal services: Internal services often change when programs change (e.g. if an office closes, facility expenses are reduced). Coordinate changes with Internal Service providers and the Budget Office.
- Calculated personnel costs: Labor agreements govern employee salary and benefits and cannot be changed. FTE counts may be increased or decreased.

State Starting Point

For consistency, please use the Governor's Budget (released in December) as the baseline for State-funded programs. If you believe a different baseline is more appropriate, please discuss with your central budget analyst. We expect the State budget to be very fluid this year.

A few notes about State funding:

- Be pragmatic about revenues. For information on the State's economic condition, read their blog <u>oregoneconomicanalysis.com/</u> or forecast site <u>www.oregon.gov/DAS/OEA/pages/forecastecorev.aspx</u>.
- **Document assumptions.** Explain the assumptions used for major revenue sources (page 29) and include a description of assumptions in the department transmittal letter (page 58).
- **Document significant changes.** Explain major changes in State funding and how it impacts program operations and outcomes and include the information in the department transmittal letter (page 58).

What's New

ERP Cost Allocation – The County is planning implementation of a new cloud-based enterprise resource planning (ERP) system called Workday. The cost of implementing the new system has been allocated based on departments' Adopted FY 2017 FTE, similar to how SAP costs are recovered today. Departments will need to budget for the allocated cost, which can be found with the IT internal service allocation worksheets. The allocation includes two components. The first is an amount equal to the existing FY 2017 charge to cover the East County data center debt payment. This debt has been paid off, and the amount has been pulled out of IT rates and will now be used to cover the ERP costs. The second component is the additional cost. While a flat, aggregate amount will be charged, the amount per FTE is \$1,323.

Departmental General Fund allocations will include an additional allocation to cover the General Fund's share of project's cost. Costs attributable to non-General Fund resources will be need to be budgeted within those funds.

ERP Staff Backfill Costs – Do not budget to backfill departmental staff that may be participating in implementation efforts. It is anticipated that approved staff will charge their hours to the project, freeing up resources for departments to cover overtime or limited duration positions to backfill staff working on the project. More information will be provided as the project proceeds.

Microsoft Office Upgrade – Microsoft will be discontinuing support for Office 2007 in October 2017, requiring either an upgrade or staff to use Google Apps. IT has provided information on the upgrade to departments and additional information can be found at https://commons.multco.us/it-help. Departments should determine the appropriate software for staff, and plan to purchase upgraded licenses in FY 2017 as departmental budgets and savings allow. If unable to cover these costs in FY 2017, departments should plan for these costs in FY 2018.

Budget Kick Off – Come join us on December 13th at 1:30 pm in Multnomah Building Room 126 for the FY 2018 Budget Kick-Off. This meeting is your chance to learn about financial context for the upcoming budget year, hear about new items for FY 2018, and ask any budget-related questions.

COLA and Contracted Services – Department General Fund allocations include an assumption of a 2.25% COLA increase for contracted services. For consistency across the County, departments should pass this amount onto contractors as applicable. However, the County is ultimately buying

services, and the cost of those services may increase at a faster or slower rate than the COLA. When departments plan increases, they should focus on paying a fair price for services and understanding what the County is buying. Lastly, the COLA is only an estimate for budgeting purposes. The final COLA given to contractors may need to be adjusted based on the actual CPI/COLA.

Cost Element Description Clarifications – General Ledger has clarified many cost element descriptions for this iteration of the Budget Manual. Some of the most substantive changes are in the following:

- Travel & Training (60260) clarifies personal travel reimbursements.
- Software License & Maintenance (60290) clarifies definitions of software, maintenance, etc.
- Supplies (60240) includes new details on sponsorships.

Three cost elements have new titles (names are updated in SAP as well):

- Software License & Maintenance (60290) is now Software, Subscription Computing & Maintenance.
- Direct Program & Client Assistance (60155) is now Direct Client Assistance.
- Drugs (60210) is now Pharmaceuticals.

Shredding Services – Shredding services are no longer included as part of routine building costs; they are now budgeted as an enhanced service in 60430 Facilities & Property Management. For more details on enhanced services, please see page 100.

Style Guide – This year the Budget Manual includes a new appendix with a list of some common style formats to use when writing program offers and other budget documents (page 121).

Key Reminders

State Budget Assumptions – It is the beginning of a new biennium for the State. Please use the FY 2017–2019 Governor's Requested budget as a starting point for budgeting State-funded programs.

Scaling program offers – When submitting program offers as out of target, please ensure that it is "stand-alone", meaning that no other programs will be impacted if the program is not selected. For example, do not split FTE across in target and out of target program offers.

Calculating Indirect – In 2017, the County began <u>charging indirect rates only</u> <u>on personnel related expenditures</u>. Materials and Services will not be charged an indirect rate. Per county Financial and Budget policies, if a grantor agency only allows a fixed amount or a maximum percentage indirect cost rate, departments are required to first fully recover the central indirect cost rate prior to recovering the department indirect cost rate.

Using the "Description" field in Questica – There are multiple ways to document budget details, assumptions, notes, and reminders in Questica. The easiest and most visible is the "Description" field located in the Operating Changes grid. This is a required field for:

- Contracted services (page 42)
- Budgeting for other internal services (page 101)
- Budgeting for cash transfers (page 102)
- Manual adjustments to position costs (page 51)

The description field is also recommended for:

- Delineating costs for distribution and records in cost center 60460 (page 101).
- Enhanced Services for Facilities (page 100).

The Fee Schedule – This is a comprehensive list and description of the fees charged in the County (note: some exceptions may occur, e.g. the Health department's clinical fees for service). The final fee schedule is posted at <u>multco.us/budget</u>. **The Budget Office will send out due dates and templates for the fee schedule in January 2017.**

Electronics – 60420 Electronics is retired. Charges are now budgeted as part of Facilities and Property Management (60430). For questions about this cost element, email <u>dca.budget@multco.us</u>.

The Budget and SAP – There are two key areas where the budget and SAP intersect:

- **SAP Upload** After the budget has been adopted by the Board, it is uploaded by the Budget Office and maintained as the legal budget in SAP Funds Management module (FM).
- **Downloading Actuals from SAP to Questica** Actuals are imported to Questica on a regular basis. When importing actuals, any cost objects not in Questica will be created by the Budget Office. Actuals are imported by cost object/cost element at the summary level.

The Budget Office is here to help! If you have a question, please don't hesitate to call.

Multnomah County Budget Process

Multnomah County's Board of Commissioners adopts an annual budget to plan for the effective delivery of services to its citizens and to responsibly manage the public resources that support these services. The Multnomah County budget process has five major stages:

Phase I – Department Requested (Mid-December to Mid-February) Departments prepare and submit budget requests.

Phase II – Chair's Proposed (Mid-February to Mid-March) The Chair reviews department budgets and develops the Chair's Proposed

The Chair reviews department budgets and develops the Chair's Proposed budget.

Phase III – Approved (March to May/June)

The Board of Commissioners approves the Chair's Proposed budget. (Approval is necessary for discussion on the budget to begin).

Phase IV – Adopted budget (May/June)

After deliberation, work sessions and public hearings, the Board adopts the budget. During deliberation of the budget, the Board can request changes through budget amendments. The Board can also request budget notes, which document policy discussions and decisions during work sessions. Budget notes are published as part of the Adopted budget document.

Phase V – Revised budget (July 1st to June 30th)

As soon as the budget is adopted, any changes to the budget must be approved by the Board using the budget modification process.

How to Use This Manual

Note: Department budget submissions are due in February. The budget submission has two components – building the budget in Questica and completing accompanying documents. The budget is a plan for how departments anticipate spending funds in the upcoming fiscal year. This document provides guidance for preparing the necessary parts for each stage of the budget process. For questions regarding this manual or preparing your budget, please contact your budget analyst (page 11).

This document is split into six sections: an overview, policy and resources section and five sections that correspond with the phases of the County budget process.

Section 1: Budget Overview and Resources – Provides an overview of the budget process and key policy information – this section changes from year to year and provides important deadline information (current section).

Section 2: Preparing the Department Requested Budget Part A: Budgeting in Questica – Instructions for entering expenditures, revenues, and position allocations into Questica and submitting documents to assist with building the narrative portions of the budget book (page 19).

Section 3: Preparing the Department Request Budget Part B: Accompanying Materials - Instructions on creating non-Questica related materials needed to finish a department budget submission. Documents include department narratives, current spending year estimates, budget history crosswalk, director's transmittal letter, and bed inventory (page 53).

Section 4: Preparing the Proposed Budget – Instructions for using budget adjustments to create the Proposed budget (page 61).

Section 5: Preparing the Adopted Budget – Instructions for using budget amendments to create the Adopted budget (page 70).

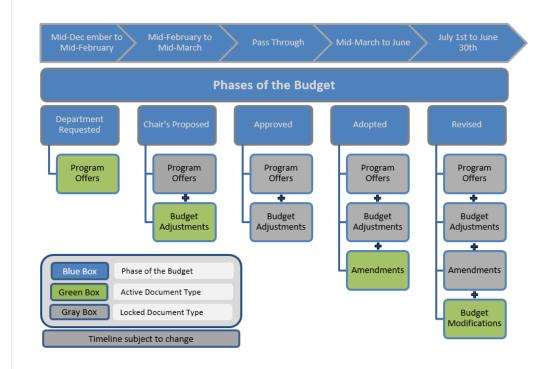
Section 6: Changes after Adoption – Instructions for using budget modifications to update the budget after adoption (page 80).

Budget Process and Questica Documents The County uses Questica budgeting software to prepare the budget. Each phase of the budget includes a corresponding "document" in Questica that we use to enter budget information.

le Jocument buoget keports iools nep								
Document	2018	2018 76318-18 - IT Cyber Security (2018) - Main Document Stage: Department Sandbox						
General	_							
Documents	Docum	Document Information						
Notes	Docume	nt Name (PO Name, Amend Name, etc.)	IT Cyber Security					
Program Offer Details								
Program Offer Performance	Docume	nt Number	78318-18					
Budget	Department		78 - County Assets	Ŧ				
General	Document Type		Program Offer	Ŧ				
Operating Changes (3)								
Position Changes								
Wage Adjustments								
Projects								
Capital Changes								
Operating Impacts								
Security								
Document Roles								

This is a program offer document in Questica. Other Questica documents include budget adjustments, amendments, and modifications.

The first budget phase is built by departments using program offer documents. As we move through each stage of the process, the County makes changes to the budget that must be approved by the Chair and/or the Board of County Commissioners. When a change is needed, departments create new Questica documents to combine with the documents from previous stages; this is how the budget is built and how we maintain a record of what changes have happened during the process.



Details on how to create each of these Questica documents are in sections 2 through 6.

Budget Calendars	Budget creation is a combination of many interdependent processes, from Board work sessions to each department's internal procedures and timelines. The calendars below describe major budget milestones, budget process technical tasks, and Board work sessions. All the dates shown are subject to change, so please check the Budget Office website for updates.			
Major Milestones	 November 2 December 9 February 10 April 20 May 17 May 25 	9 "Big) Depa Chai Tax	eral Fund Forecast Release" of Budget Materials artment Submitted Budget Due ir's Executive/Proposed Budget Released Supervising & Conservation Commission Hearing get Adopted	
Budget Process	Month	Date	Description	
Technical Calendar	November	22	General Fund Forecast	
(subject to change)	December	9	Big Release	
		12-13	Questica Training	
		13	Budget Kickoff Presentation	

December	9	Big Release
	12-13	Questica Training
	13	Budget Kickoff Presentation
January	16-27	Chair Meetings w/Departments #1
	30	History Crosswalk Files Due to Budget Office
February	10	Departments Submitted Budgets Due
	21	Program Offers Posted to Web
	2/13 to 3/3	Chair Meetings #2
	27	Budget Adjustments Open in Questica
March	9	General Fund Forecast Update
	13-17	Chair Meetings #3
	17	Chair Decisions Finalized
	24	Budget Adjustments/Program Offer Narratives Due
	31	Department/Division Narratives Due
April	20	Chair's Proposed Budget Released
	24	Budget Amendments Open in Questica
May	5	Department Only Amendments Due
	16	Department Amendments Presented to Board
	17	TSCC Hearing
	25	Budget Adoption
June	2	Board Amendments/Program Offer Narratives Due
	9	Department/Division Narratives Due
	30	Budget Complete/Upload to SAP

Budget Work Sessions and Hearings	Four to six weeks of budget work sessions and public hearings are scheduled prior to adopting the budget. Work sessions are open to the public but no public testimony is taken. Public hearings are open to the public and testimony is taken.			
	Government, I are scheduled	Public Safety, and by the Board Cler	gned around three service areas: Ger Health and Human Services. Work se k; details available online at n/ViewPublisher.php?view_id=3.	
Google Calendar	(page 70) and the budget pro The Budget Of	budget notes (pag ocess, please cont fice maintains a c	mbers can introduce budget amendr ge 7). For more information on these act your budget analyst (page 11). ountywide Google Calendar for budg <u>/budget/calendar</u> .	parts of
Budget Trainings			asures – learn to create program offe sures, bookmark program offers, and	
	includes refres allocations. More informat	her on entering e	ning for users familiar with Questica; xpenditures, revenues, and position <u>https://multco.us/budget/fy-2018-qu</u> <u>ces</u> .	
	Individual assi	stance is always a	vailable from the budget office analy	/sts.
Budget Office Contacts	responsible fo analyzing depa can assist with	r helping departm artmental budgets questions about	Central Budget Office analyst who is ental staff prepare department budg for the Chair and Commissioners. An the budget process or Questica.	•
	Name Mike Jaspin Adam Brown Allegra Willhite Ching Hay Chris Yager Dianna Kaady Jeff Renfro Shannon Gutierrez	<u>Title</u> Budget Director Sr. Budget Analyst Sr. Budget Analyst Sr. Budget Analyst Sr. Budget Analyst Admin Analyst Principal Analyst Principal Analyst	Assignment Non-D, DCHS, Budget Production MCSO, DA, Budget Production DCA, DCM DCJ, DCS, Budget System, Special Projects Admin Services and Public Notices Health, Library, Forecasting, Questica Questica Budget Software Operations	Ext. 87696 87987 88283 87988 87581 87967 89788 87989

Indirect Rates	Rates are available here: <u>https://commons.multco.us/general-ledger/fy18-</u>
	indirect-cost-rates-and-countywide-cost-allocation-plan. For more
	information, see multco.us/finance/cost-allocation-plans. The full indirect cost
	allocation plan will be published near the end of December.
Internal	Internal service allocations will be published on December 09, 2016 at
	multco.us/budget/fy-2018-budget.
Service	Internal convision [Elect. Equilities and Drevents Management. Descute
Allocations	Internal services [Fleet, Facilities and Property Management, Records, Distribution, and Information Technology (including Telecommunications)] are funded through service reimbursement revenue credited to Internal Service Funds. The Department of County Assets prepares internal service allocations for departments and County departments and agencies use these allocations in creating their budgets.
	Internal service providers are responsible for meeting with departments to discuss levels of service, the department's needs for the upcoming year, and how costs are allocated to departments. If departments budget an internal service in an amount that is different than the allocation sheets provided by Internal Service providers, document the differences and discuss them with the providers and the budget analyst.
	There is only one publication date for internal service allocations. However, in some situations there may be additional changes during the Chair's Proposed budget development.
	Cost element descriptions in Appendix A (page 98) provide extended detail on where to budget for Internal Service costs.
	For questions regarding Internal Services, email <u>dca.budget@multco.us</u> .

Budget Submission Checklist

In addition to building the budget in Questica (page 15), each department will submit a package of documents via email to their budget analyst. See below for the complete list of materials necessary for budget submission.

Budget Submission Checklist

By January 30, 2017

□ Final History Crosswalk for program offers – p. 57

By February 10, 2017

- □ Department Director's Transmittal Letter (Word or PDF) p. 58
- □ Program offers promoted to Budget Office Review (Questica) p. 51
- □ Department/Division Narratives (fillable PDF forms) p. 53
- □ List of program offers by division (Excel or Word) p. 54
- □ Verify vendor names Contracted Services report (Questica) p. 42
- □ Verify descriptions for Other ISR's (Questica) p. 101
- □ Verify descriptions for Cash Transfers (Questica) p. 102
- □ FY 2017 Current Year Spending Estimates (Excel) p. 55
- □ FY 2018 Bed Inventory (Excel)¹ p. 59

¹ The Chair's Office requested information on the beds the County is proposing to provide in FY 2018. At this time, only the Health department, Community Justice, the Sheriff's Office and County Human Services need to include a bed inventory.

Section 2

Department Requested Budget Part A: Budgeting in Questica

Introduction	Department budget submissions are due in February. The budget submission has two components: a) entering expenditures, revenues, and position allocations in Questica and b) submitting documents to assist with building the narrative portions of the budget book. This section provides instructions for assembling department budget submissions in Questica. Please contact your budget analyst (p.11) with any questions. For			
	Questica technical support and training handouts or resources, please go to <u>https://multco.us/budget/training-materials</u> .			
Program Offers 101	All County functions—from operating programs to the General Fund contingency account—request funding through a program offer. Program offers combine information on program descriptions, budgets, and performance data for a given set of services. The Chair and the Board use this information to build the County's budget.			
What Makes a Good Program	Conceptually, a good program offer is easy to understand. It should show the relationship between the program and the results it produces for the community. To do that well, program offers should:			
Offer?	Be unique from other program offers.			
	• Include a clear, concise description of the program in the narrative.			
	Describe desired outcomes.			
	 Show specific results for specific customers (for example, separate program offers for adult and child services). 			
	 Be a manageable size for decision-makers by having a General Fund cost of less than \$3.5 million.² (Internal Service program offers should have a cost of less than \$5 million.) 			
	Demonstrate the value provided for the cost.			
	 Use performance measures that accurately monitor the program's outcomes. 			
	 Describe the link to existing county/departmental policy. 			
	 Cite research, experience, logic, or other data that support the program. 			

² Program offers for programs operating in large single-purpose facilities that cost more than \$3.5 million to the General Fund (e.g. jail facilities) are acceptable. Contact the Budget Office for further instructions if this applies to the department. Additionally, see the next page for scaling options and for assembling program offers.

Scaling Programs	 Scaling programs by creating separate program offers for different levels of service provides transparency and allows decision makers to choose a particular level of service. Scaled program offers are typically used to: Budget for large facilities, such as jails. Specify that General Fund was used to backfill other funds. Expand services beyond their existing current service level. Provide levels of services for a program.
	For example: An Alcohol and Drug (A&D) Treatment program could be scaled to offer 100, 150, or 200 slots.
	To propose a scaled program offer:
	 Determine the base level of service. In the example above, the base level of service is 100 A&D slots. Assemble a program offer for this base level of service.
	 Determine incremental levels of service. In the A&D treatment example, one increment is 50 additional beds, and another, separate increment is 100 additional beds, giving decision-makers a choice between adding either 50 or 100 beds. Assemble individual program offers for each discrete increment.
	 Services must be scaled in increments small enough to allow choice but large enough to keep the number of offers at a reasonable level. In the A&D treatment example, 10 offers of 50 beds is probably too small but one offer with 500 beds does not provide any choice. Contact your analyst for guidance.
	Naming Scaled Offers: Scaled offers have a letter at the end of their program offer numbers (e.g. 60035 A -18 and 60035 B -18). Department business managers determine when a program should be scaled or combined and work with the Budget Office to achieve these changes.

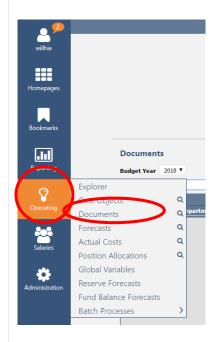
Program Offer Creation in Questica	 The County uses Questica, a web-based budgeting program, to assemble the components of the budget. Narrative, expenditures, revenues, position costs, and performance measures are all entered in Questica. In general, the process to build a program offer is as follows: Find the program offer in Questica (see below). If needed, update the program offer name in the General tab. (page 19) Update/populate the "Program Offer Details" section of the program offer document. (page 27) Update/populate the "Operating Changes" section of the program offer document. (page 39)
	The following sections walk through each step in building a program offer. The sections follow the left hand menu in Questica from top to bottom and include screen shots. ³
Starting Point	Department business managers determine what information from the previous budget year is copied to FY 2018 program offers (e.g. narrative, performance measures, revenues, expenditures, and positions) and create the initial program offer structure. Direct questions on starting point to the department's business manager.
	Individual departments determine who has access to the program offers; contact the department business manager for questions.
Finding a	To locate a program offer document, log in to Questica and:
Program Offer Document	Current and an an and an an an and an an an and an
	1. Select the budget year with the drop down menu.
	Type a search term such as the program offer number, name, or key word into the box.

3. Click search.

³ Screenshots may be from previous fiscal years for expediency.

Alternatively,

- 1. Click on the operating icon on the left hand toolbar and select "Documents".
- 2. Type a search term such as the program offer number, name, or key word into the box.
- 3. Click search.



To open a program offer, double click anywhere on the row.

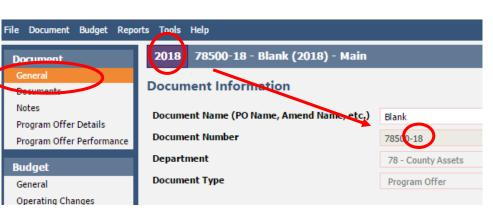
	ear 2017							
dca			Search	Advanced 👻				
	Budge	. Department 🕈		Document Numb	Document Name (PO Nam.	Document Type	Document Stage	Lock Sta
🗉 Denart		County Assets						
>	2017	78 - County Assets	7	8000-17	DCA Director's Office	Program Offer	[Program Offer] D partment	Sai Unlocked
	2017	78 - County Assets	7	8100-17	Administrative Hub Budget & Pl	ar Program Offer	[Program Offer Department :	Sai Unlocked
	2017	70 - County have be	-	8101-17	Administrative Hub Procuremen	+ Drogram Office	[Program Offer] Department	Sai Unlocked
	2017	78 - County Assets	7	8102-17	Administrative Hub Finance	Program Offer	[Program Offer] Department	Sai Unlocked
	2017	78 - County Assets	5	8103-17	Administrative Hub Human Res	o. Program Offer	[Program Offer] Department	Sai Unlocked
	2017	78 - County Assets	5	8207-17	Facilities Building Materials and	S Program Offer	[Program Offer] Department	Sai Unlocked
	2017	78 - County Assets	5	78301-17	IT Innovation & Investment Pro	oj Program Offer	[Program Offer] Department	Sai Unlocked
	2017	78 - County Assets		78311-17	IT General Government Applica	ti Program Offer	[Program Offer] Department	Sai Unlocked
	2017	78 - County Assets		78405-17	Countywide Strategic Sourcing	Program Offer	[Program Offer] Department	Saulinlocked

Preparing Program Offer Documents

The following sections walk through each step in building a program offer, following the left hand menu in Questica from top to bottom.

Once you have a program offer open, select "General" in the program offer document menu (found in the "Document" menu on the left side of the screen). Program offer numbers and names are unique to each program and from year to year. You will see the following screen:

General Document Information

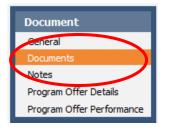


Program Offer Name and Number

Fields in Questica:

- Document Name enter or edit the program offer name.
- Document Number Informational only. Program numbers start with the department's two digit SAP number (e.g. 72 = Department of County Management). The "-18" indicates the fiscal year. This text box is not editable; contact business manager for changes.
- Department Informational only. This is the department SAP number.
- **Document Types** Informational only. Indicates if document is a program offer, adjustment, amendment or budget modification (see page 9 for more details on Questica documents). If there is an error please contact your business manager.

Documents



This section is not required, but departments can use it for internal purposes. Departments can attach documents (Word, Excel, PDF, JPEG) related to the program offer by clicking on "Choose File." (Attached documents will not be published as part of the final budget and will remain internal.)

2018	78500-18 - Blank (2018) - Main				
Documents					
0	at Turn				
Docume	nt Type The				
File	Choose File No file chosen				
Descrip	tion				

Notes Document General Documents Notes Program Offer Details Program Offer Performance	This section is not required, but departments can use it for internal purposes. Only those with access to the program offers in Questica can view notes. 2018 78500-18 - Blank (2018) - Main Notes		
Program Offer Details	DocumentGeneralDocumentsNotesProgram Offer DetailsProgram Offer DetailsProgram Offer PerformanceThe following paragraphs correspond with the fillable fields in the "Program Offer Details"section of the program offer document:		
Program Contact	 The "Program Contact" field indicates someone with direct responsibilit for the program who can answer program specific questions. To add/change a program contact: Select the "Program Offer Details" tab. Use the drop-down box under "Program Contact" to type in the program contact name and search (list is preloaded and sorted alphabetically by first name. If a name is missing, contact your business manager). Click on the desired contact name. 		
	File Document Budget Reports Tools Help Document 2018 78500-18 - Blank (2018) - Main General Program General Program Contact Program Offer Details Program Offer Type Related Programs Budget In/Out of Target In/Out of Target NOTE: User names followed by "(disabled)" are displayed at the bottom of the program contact list. These are users are no longer with the County or assigned to program areas and should not be selected.		

Program Offer Types

There are seven types of program offers used by the County. The most commonly used are Operating and Administration. To select a type, use the drop-down menu. Typically, this field will be selected by a department's business manager.

	File Document Budget Reports Tools Help		
	Document General	2018 78500-18 - Blank (2018) - Main	
	Documents	Program General	
	Notes Program Offer Details	Program Contact	
	Program Offer Performance	Program Offer Type	
	Budget	Related Programs	
	General	In/Out of Target	
	Operating Changes		
Administration	Administration program offers cover department or division-level administration/management and related expenses (e.g. office space, supplies, telephones, etc.). Note: Direct program supervision is not considered to be administration.		
Support	Support program offers provide services directly to some or all operating programs within a department. Examples include the Health department's pharmacy, which supports the various health clinics, or a department's Human Resources unit.		
Existing Operating Program	Existing Operating programs are "on the ground" activities that directly serve members of the public, including supervisors or program managers with specific responsibilities for operating programs. Consider a program existing if it was funded as ongoing in the previous fiscal year.		
Innovative/New Program	 Innovative/New Programs are either operational, administrative, or support activities that the County currently does not do. This includes requests for expansions of service that would significantly change the size or scope of the existing program. IMPORTANT: Departments should focus on accomplishing their goals within existing resources and internal reallocations whenever possible. Any potential new or ongoing request(s) should be discussed with the Chair's Office and Budget Office at the January check-in with the Chair's Office (page 1). 		

Program Alternative/ Reconstruction	Program Alternative/Reconstruction programs are current or former programs that a department is proposing to operate in a different way, using different providers, or with a different business model. Alternative program offers must:		
	• Be feasible in the (relatively) short term; meaning alternatives must be implemented at the start of the fiscal year, and be operational within three months.		
	• Document all new or enhanced revenue estimates or sources.		
	• NOT make changes that require negotiating labor contracts. In most cases, labor agreements limit the County from outsourcing services currently performed in-house. If departments are considering this option, contact Steve Herron in Labor Relations at ext. 84333.		
Internal Service	Internal Service programs belong only to the Department of County Assets and include Fleet, Information Technology, Facilities, and Distribution Funds.		
Revenue/Fund Level/Tech	There is a second to be deal discoutions of the deal of the second s		
Related Program Offers	Programs inside or outside a department can be related. Related programs should:		
	• Have an <i>important operational link</i> that is <i>not intuitive or obvious</i> , for instance linking the Corrections Health programs in the Health Department to the jail programs in the Sheriff's Office.		
	• Not be programs that are in the same division.		
	File Document Budget Reports Tools Help		
	Document 2018 78500-18 - Blank (2018) - Main General Documents Program General Notes Program Offer Details Program Offer Type Program Offer Performance Related Programs Budget In/Out of Target		
	TIP: To enter a related program, enter the five digit number of the program in the text hey (only the number net the name) and do not		

TIP: To enter a related program, enter the five digit number of the program in the text box (only the number, <u>not</u> the name) and do not include the fiscal year suffix. When using more than one program offer number, separate them by commas (e.g. 72001, 72002).

Program Characteristics

There are five program characteristics that are used to refine and define program offers (see screenshot below). They are a quick signal to the audience about what to expect from the program or the status of the program. (A program can have more than one characteristic.)

In/Out of Target			•
One-Time-Only Reque	est 📄 Measure 5 f	Education 🗌 Backfill Sta	te/Federal/Grant 🗌

In/Out TargetIn/Out of Target identifies if a program offer is within a department's
General Fund allocation (page 3). If a program is not funded within a

General Fund allocation (page 3). If a program is not funded within a department's allocation, discuss with the Chair's Office and Budget Office prior to submittal.

- In target program offers are funded within the department's General Fund allocation (or by Other Funds).
- **Out of target** program offers are **not funded** within the department's General Fund allocation. These might include new or expanded programs or proposed program reductions (page 1).

To select "In/Out of Target", click the drop down box and choose an option.

Reminder: This is a required field; all program offers must be marked as either in or out of target.

File Document Budget Reports Tools Help			
Document	2018 78500-18 - Blank (2018) - Main		
General			
Documents	Program General		
Notes	Program Contact		
Program Offer Details			
Program Offer Performance	Program Offer Type		
Related Programs			
Budget	In/Out of Target		
General			
Operating Changes			

Note: Program offers can be scaled so that the base offer (offer A) is in target and additional offers (B-Z) are out of target (page 16).

One-Time-Only (OTO) One-time-only (OTO) refers to expenditures that only require funding for a single fiscal year. Indicate one-time-only by marking the checkbox.

2018	78500-18 - Blank	(2018) - Main	Document Stage: Depa	artment Sandbox
Progra	m General			
Program	m Contact			•
Program	n Offer Type			•
Related	l Programs			
In/Out	of Target			•
One-Tir	ne-Only Request 📃	Measure 5 Education	Backfill State/Federal/Grant	

IMPORTANT: Requests for one-time-only General Fund should be limited and discussed with the Chair's Office and Budget Office at the January check-in or sooner (page 1).

One-time-only programs must describe the following in the program offer:

- Funding: Source of dollars for the request.
- Description of project and goals: Is this a new process/project or an improvement to a current process? How is it different?
- Start-up costs: What is the initial cost required prior to the project becoming fully operational (e.g. capital, licenses, training, installation, additional staff, etc.)?
- Timeline: How soon before the project is fully operational? How certain is the timeline?
- Ongoing costs: What is the ongoing cost? Ongoing costs continue after the project is fully operational – maintenance, ongoing staff, licenses, etc. How certain are these costs? How will these costs be paid for in the future?
- Potential savings: Description of the amount saved as a result of funding this project. When will the benefits be realized?
- Performance benefits: Is this a cost removal, cost avoidance, or performance improvement proposal? Any benefits derived from efficiency gains, productivity improvements, risk reduction, increased convenience for employees and customers, revenue generation, etc? How certain are the benefits and when will they happen?
- Performance measures for expected program benefits (Appendix B).

Backfill State/Federal/ Grant Backfill refers to using discretionary dollars (General Fund) to fund a program formerly funded by grant, State, Federal, or other outside funds. Indicate backfill using the checkbox.

2018	78500-18 - Blank (20)18) - Main	Document Stage: Department Sandbox
Progra	am General		
Program	n Contact		×
Program	m Offer Type		T
Related	l Programs		
In/Out	of Target		T
One-Tir	ne-Only Request 📃	Measure 5 Education	Backfill State/Federal/Grant

Reminder: Any potential backfill requests should be discussed with the Chair's Office and Budget Office at the January check-in with the Chair's Office (page 1).

Some possible backfill scenarios are:

- If the grant goes away entirely and the department proposes continuing the program with General Fund, check the "Backfill State/Federal/Grant". Also indicated in or out of target as well.
- If only a portion of the grant goes away, and the department proposes continuing the program at the same level by supplementing with General Fund dollars, scale the program (page 16). The base program offer (A) should be funded by the grant. This is <u>not</u> backfill. The second program offer (B)—the General Fund portion—<u>is</u> backfill.

Backfill is <u>not</u> used to propose an **increase** to a General Fund program. Please contact the Budget Office with questions about whether a program includes General Fund backfill or needs to be scaled for backfill.

Measure 5 Education

Questica has a checkbox to demonstrate the County's compliance with the constitutional limitation on spending for educational services. This box will only apply to departments that provide services that could be seen as educational service. Co-curricular activities conducted in school should be considered educational services for this purpose.

	78500-18 - Blank (2018) - Main	Document Stage: Department Sandbox
Program	n General	
Program	Contact	×
Program	Offer Type	T
Related F	Programs	
In/Out of	Target	•
One-Time	e-Only Request 📄 Measure 5 Education 📄	Backfill State/Federal/Grant

Educational services include:

- Establishment and maintenance of schools.
- Support services such as clerical, administrative, professional and managerial services.
- Property maintenance.
- Transportation.
- Counseling.
- Training.
- Any other services performed in connection with the delivery of educational services.

Educational services *do not* include:

- Community recreation programs.
- Civic activities.
- Public libraries.
- Programs for custody or care of children.
- Community welfare activities if those programs are provided to the general public and not for the benefit of students.

Executive Summary

In 50 words or less, write a clear and concise description of the program offer. Imagine having a few minutes to explain this activity to a neighbor.

2018	78500-18	- Blank (2018) - Main	Document Stage: Department Sand	box
Progra	m General	l.		
Program	n Contact		•	
Program	n Offer Type		۲	
Related	l Programs			
In/Out	of Target		T	
One-Tin	ne-Only Reque	est 📄 Measure 5 Education	Backfill State/Federal/Grant)
Progra	m Details			
Executi	ive Summary			

Tip: Questica displays a character count for <u>all</u> the narrative sections $(20/\infty)$. Questica will allow you to enter unlimited text, but only a limited amount of text is visible in the printed program offers. The box on your screen is a rough guide to how much space is available for each section.

In order to accurately view the text, view the PDF version of the program offer and confirm that the text fits (instructions on page 36).

Program Description



The "Program Description" text box is used to briefly and clearly describe the activity or set of activities in a program offer.

Tips:

- Describe how the offer supports department strategies for achieving results in the community.
- Use language that is understandable for the layperson.
- Indicate partnerships with other departments or organizations.
- Describe changes in current practice (reorganization, staffing levels, service hours, etc.) and the nature of the change.
- If proposing new services, briefly describe how cost estimates were determined (e.g. historical costs, conversations with other jurisdictions or departments, or some other methodology).
- Cite research, experience, logic, or other evidence for the program.
- If the program offer supports a department-specific strategic plan, such as the Emergency Management Plan, Health Insurance Portability and Accountability Act (HIPAA), the Facilities Disposition Plan, the Climate Action Plan, the Five Year Capital Plan, or the Asset Preservation Plan, note the linkage.

Legal and Contractual Obligations

Program Details- Page 2

Legal/Contractual Obligations

If a program offer is affected by a legal or contractual mandate, note the mandate and its authorizing document (statute, a contract, etc.). Consider grantor requirements, State legislation or rules, charter requirements, and other requirements. Explain **only** those things the County Commissioners must comply with and describe the consequences of failure to comply.

Reminder: Not all program offers have legal or contractual obligations.

Explanation of Revenues

Program Details- Page 2	
Legal/Contractual Obligations	
Explanation of Revenues	

Use this section to describe in detail how revenues were estimated and how they support the program. For your own reference, we would also recommend including a note in the description field for any revenue line items you enter in the operating changes grid (page 39).

In the "Explanation of Revenues" box, for any grants, fees, or other non-General Fund revenues, describe how estimates were prepared, including a description of any assumptions behind State revenue estimates. For example:

- Estimated number of client visits multiplied by funding rate per client (\$X/client rate).
- Estimated caseload for the upcoming year and how the grantor apportions funding to the estimated caseload.
- Description of biennial split for State funding, e.g. what percent of the funding is budgeted in this fiscal year.
- Size of the grant award and length of award and/or the percentage of the grant to be received in the current fiscal year.
- State share of tax revenue (e.g. the County receives 22% of the State Department of Corrections funding which equals \$X).

Be sure the description includes ALL non-General Fund revenues supporting the program by totaling numbers in the "Explanation of Revenues" description to ensure it matches the total in the revenue/expense detail.

If the program uses both General Fund and other revenue sources, describe how funding sources work together. For example:

• General Fund dollars are included because the State matches those two-for-one.

- Program outcomes are strengthened by County funding of "wraparound" services supporting a State-funded program.
- The program is a joint effort between the County and another jurisdiction, which provides a percentage of the program's funding.
- Grant funding enhances a General Fund service or obligation.

QUESTICA TIP: You can save revenue detail (Excel, Word, PDF) in the "Documents" tab (page 19). (The explanation of revenues section must still be filled out). Any attached documents in this section will **not** print with the program offer; this is supplemental information for departments to use internally.

Program Details- Page 2	
Legal/Contractual Obligations	
Fundamention of Devenues	
Explanation of Revenues	
Significant Program Changes	
	Legal/Contractual Obligations Explanation of Revenues Last year this program was: Program has Significantly Changed

Questica links program offers from one year to the next using a dropdown menu with the previous year's Adopted program offers in numerical order. If a program offer is missing, contact your central budget analyst.

Reminder:

- Program offer numbering can change between fiscal years.
- New program offers should not have a link to a previous year program offer and should be left blank.

When a new program offer is a combination of two previous program offers, choose the previous year's program offer that best represents the current year program. Reference the other offer(s) in the "Significant Program Changes" text box.

Last Year this Program Was

Significant Program Changes

Last year this program was:	•
Program has Significantly Changed	
Significant Program Changes	

Use this section to explain significant programmatic changes that affect the program. Mark the check box if the program has significantly changed in your opinion. Please discuss with your central budget analyst if you are uncertain if a change qualifies as "significant."

Include the following information:

- Increases or decreases in the scope or level of services.
- Increases or decreases in net position resources (FTE).
- Revenue increases or decreases.
- How this change affects other departments and/or service delivery.

Note: Division narratives (page 53) also have a significant changes section to provide an overview of all significant changes in a particular division.

Performance Measures

Document General Documents Notes Program Offer Details Program Offer Performance Performance data is entered in the "Program Offer Performance" tab. Performance measurement involves developing meaningful and objective indicators which are systematically monitored to assess progress made in achieving predetermined goals. Performance measures explain how a program

is producing its intended outcomes and desired results.

Entering Performance Measures

At a minimum, each program offer is **required** to have one output and one outcome measure (see next page for definitions). Departments have the discretion to use two additional measures. Information on drafting performance measures is in Appendix B (page 115).

The following describes performance measure components that departments enter in Questica:

Measure Type – Select the measure type with the drop down (definitions on next page). Options for measure type include: input, output, outcome, efficiency, and quality indicators.

Measure – Provide a clear and simple performance measure definition. Avoid technical language, acronyms, and jargon.

Performance Data – Performance measurement numbers.

- Enter performance data for the following fields: Previous Year Actual (actual output/outcome for last fiscal year), Current Year Purchased (output/outcome included in the current fiscal year), Current Year Estimate (estimate of actual output/outcome for the current fiscal year), Next Year Offer (planned output/outcome for coming fiscal year).
- All fields should be filled in for existing programs. For new or substantially redesigned programs, some performance measure fields can be left blank.
- Use % or \$ symbols for each number and consistent number formatting (e.g. the same number of decimal places).
- Use commas to separate thousands (e.g. \$1,000,000 and \$5,000).
- Enter FTE to the second decimal place (e.g. 1.00 or 0.50).

Note on Scaled Offers – Each scaled offer's performance measures should report <u>only</u> services that the scaled offer supports. For example, if the base offer is for 10 residential treatment beds, the performance measure must reflect only those 10 beds. If the second scaled offer is for an additional 10 residential beds, additional performance measures must reflect only those additional 10 beds, and not the combined 20 beds.

Performance Measure Types	Performance measure types include input, output, outcome, efficiency, and quality indicators. Each of these describes a different aspect of the service being delivered. A good performance measurement system should include a combination of some or all of these measures. For performance measure training, please contact the Budget Office.
Input Indicators	Input indicators describe available resources for a specific service or program. Revenue/expense and FTE detail are reported in other sections of the program offer, so input indicators should cover other program resources that are managed or consumed. Input measures illustrate scope of work, not actual activities performed. Data are typically reported as numbers and not percentages.
	 Examples of Input Indicators Square feet of building space
	Number of computer workstations
	Number of clinics
<i>Output Indicators</i> (Required Measure)	Output indicators report the number of units produced or services provided and describe activities a program has completed. Programs often have more than one output indicator. Data are typically reported as numbers and not percentages.
	Examples of Output Indicators
	 Number of treatment episodes delivered Number of purchase orders issued
	 Number of vaccinations given to children
<i>Outcome Indicators (Required Measure)</i>	Outcome indicators report the results of providing a service. Types include short-term (e.g. percent of enrollees completing treatment), intermediate (e.g. percent of completions remaining drug free at six months), or long- term (e.g. percent of completions remaining drug free at one year). Outputs and outcomes should logically connect and be meaningful. They can be reported as numbers, percentages or rates.
	Examples of Outcome Indicators
	 Percent reduction of juvenile recidivism Reduction in incidence of disease (rates)
	 Reduction in repeat calls for service

Efficiency Indicators	The two types of efficiency indicators examine how effectively a program is performing by measuring resources consumed per unit of output.
	 <u>Simple efficiency indicators</u> focus on the ratio of outputs to the dollar cost of output production. For example, "cost per vehicle repair". <u>Productivity measures</u> focus on rate of output per unit of input. For example, "vehicles repaired per labor hour".
	Good efficiency measures incorporate efficiency and productivity; for example "labor hours per successful vehicle repair." This measure includes the costs (labor-hours) of all vehicle repairs, including faulty repairs, in the numerator, but only successful repairs are counted in the denominator. Comparing total cost to number of successful repairs encourages both efficiency and outcomes.
	Examples of Efficiency Indicators
	Cost per jail bed day
	Labor-hours per successful vehicle repair
	Cost per completed assessment
Quality Indicators	Quality indicators measure effectiveness in meeting the expectations of customers and stakeholders. Measures of quality include reliability, timeliness, safety, accuracy, courtesy, accessibility, responsiveness, and completeness associated with the product or service. Lack of quality can also be measured, e.g. percent of jobs requiring rework, error rates, or number of complaints per total service provided.
	Examples of Quality Indicators
	Percent of reports that are error free
	 Percent of records entered accurately in a data system
	 Percent of customers that rank service as exceeding their expectation
Performance Measure – Description	This text box describes the performance measure. If performance measures have changed, explain the new measure and why it is being changed. Also report data on any previous year's measures that are no longer used.

Performance Measure Reporting

The Questica report titled 'Performance Measures by Program Offer' provides users with a quick look at all of a department's performance measures.



Screenshot of "Performance Measures by Program Offer" report exported to Excel.

Department	Stage	Program Offer	Measure Number	Measure Type	Measure	PYActual	CYPurchas ed	CYEstimat e	NYOffer	Description
40 - Health Department	Revised	40000-17 - Health Department Director's Office		1 Output	Increased access to Health Dept. services as measured by # of clients served.	161,016	166,210	163,592	166,210	Including Men increase in the
40 - Health Department	Revised	40000-17 - Health Department Director's Office		2 Outcome	Annual Federal and State resources \$ leveraged for services (expressed in millions.)	\$102 mil	\$234 mil	\$111 mil	\$234 mil	
40 - Health Department	Revised	40000-17 - Health Department Director's Office		3 Output	# of times MCHD is in local and national news media	63	90	90	90	
40 - Health Department	Revised	40001-17 - Public Health Administration and Quality Management		1 Output	Number of Multnomah County Public Health Advisory Board meetings.	NA	NA	10	12	1) New measu documents an achievement
40 - Health Department	Revised	40001-17 - Public Health Administration and Quality Management		2 Outcome	Number of required products completed for Public Health Accreditation across 12 service domains,	130	NA	200	300	
40 - Health Department	Revised	40002-17 - Tri-County Health Officer		1 Output	Contract deliverables are met by the end offiscal year.	90%	90%	90%	90%	2) measured b program staff delivery, prog Contract deliv These will pro
40 - Health Department	Revised	40002-17 - Tri-County Health Officer		2 Outcome	County stakeholders express satisfaction in program delivery and results.	90%	100%	100%	100%	

Reviewing **Program Offers**

To preview the program offer, use the top tool bar in the program offer document and select "Reports" \rightarrow "Program Offer Report Contextual".

File Document Budget	Reports Tools Help		
Document	Amendment Detail Report - Contextual Budget Adjustment Detail Report - Contextual	tions Office (2017	7) - Main
General	BudMod APR		
Documents	Budmod Exp/Rev/FTE		
Notes	Program Offer Report Contextual		
Program Offer Details Program Offer Perform	Webtool- Program Offer Detail - Current State	Cost Element	Description
File Document Budget	Reports Tools Help		
File Document Budget	Amendment Detail Report - Contextual		
Document	· ·	tions Office (2017	7) - Main
Document General	Budget Adjustment Detai Report - Contextual Budget Adjustment Detail Report - Contextual BudMod APR	tions Office (2017	7) - Main
	Budget Adjustment Detail Report - Contextual	tions Office (2017	7) - Main
General	Budget Adjustment Detail Report - Contextual BudMod APR	tions Office (2017	7) - Main

Show In/Out of Target:	Yes
Include Department Submit?	© True False
Run Report	E

Show In/Out of Target – You can display program offers with or without the In/Out of Target designation (page 23). Changing the designation on the report does not change the program⁴.

Include Department Submit - Click "False"5.

I4 4 1 of 2 ? ▶	▶1	Find Next	- 🔑	٢
Multnomah				XML file with report data
County				CSV (comma delimited)
Program #10007 - Comn	nunications Office			PDF
Department:	Nondepartmental	Pro		MHTML (web archive)
Program Offer Type:	Existing Operating Program	Pro		Excel
Related Programs:				TIFF file
Program Characteristics	: In Target			Word

Preview as a PDF – To ensure the narrative fits and the document is correctly formatted, view the PDF version of the program offer by clicking the disk with the green arrow icon and selecting PDF.

A sample program offer is shown on the next two pages.

⁴ This function is for the Budget Office—when the submitted programs are published to the County's website the In/Out of target is displayed.

⁵ This is immaterial until later in the budget process. See Budget Adjustment section (page 57).

Page 1

	#72001 - Budge	et Office				7/21/2015
Departme	nt:	County Management	Program Contac	t: Karyr	ne Kieta	
Program	Offer Type:	Existing Operating Program	Program Offer St	tage: As Ac	lopted	
	rograms:					
Program	Characteristics	3:				
Executive	Summary					
Chair and plan with t communic	the Board of Co he priorities. It a ating policy dire	the development of the County's Bu bunty Commissioners with their budg also serves as a liaison between dep rction and program priorities, coordin nagement analysis.	eting decisions by help artments, elected offici	oing align the	e County's ani community in	nual spending
Program	Summary					
	et Office leads ti of policy and/o	he countywide budget process, evalu r resources.	lates County policies a	and operation	ns, and recom	nmends
 Prepare Maintair 	s the supplement	nd evaluation and cost control analys ntal budget; get throughout the course of the yea				
 Provides Staff also managem related to Relations The Budge include: co Human Re dashboard Over the p Budget An 	s budget suppor assist departme ent, planning, bi budget, finance in collective ban et Office continu ontinued analysi asources; Home d; and other stat past 13 years, th inual Award. Th	t to the Department of County Mana ints in measuring performance of Co- udgets, and expenditure and revenu- and other policy or fiscal matters; id gaining research and detailed cost a tes to engage in expanding countywi s of workforce analytics for County M for Everyone Housing Initiative; Cer istical analysis or research as assign the County has received the Governm he award represents a significant act	gement and Nondepart unty programs; providir e forecasting. Budget s entify and resolve probi- nalysis. de research and evalue tanagement (DCM), Cr tral Human Services n ed. ent Finance Officers A- ievement by the Count	ng information taff serve or lems; and su ation. Poten ounty Asset: netrics and t ssociation's ty. It reflect:	on and trainin n countywide upport County tial projects for s (DCA) and (racking; the C (GFOA) Disti s the commitr	task forces / Labor or FY 2016 Central Chair's Office nguished
 Provide: Staff also managem related to Relations The Budge nclude: co Human Re dashboarc Over the p Budget Ar Multnomal 	s budget suppor assist departme ent, planning, bi budget, finance in collective ban et Office continu ontinued analysi sources; Home it, and other stat past 13 years, th nual Award. Th h County's gove	t to the Department of County Mana ints in measuring performance of Co udgets, and expenditure and revenu and other policy or fiscal matters; id gaining research and detailed cost a res to engage in expanding countywi is of workforce analytics for County M for Everyone Housing Initiative; Cer istical analysis or research as assign the County has received the Governm	gement and Nondepart unty programs; providir e forecasting. Budget s entify and resolve probi- nalysis. de research and evalue tanagement (DCM), Cr tral Human Services n ed. ent Finance Officers A- ievement by the Count	ng information taff serve or lems; and su ation. Poten ounty Asset: netrics and t ssociation's ty. It reflect:	on and trainin n countywide upport County tial projects for s (DCA) and (racking; the C (GFOA) Disti s the commitr	task forces / Labor or FY 2016 Central Chair's Office nguished
 Provide: Staff also managem related to Relations The Budge nclude: cc Human Re dashboard Over the p Budget An Multhomal Performal 	s budget suppor assist departme ent, planning, bi budget, finance in collective ban et Office continu ontinued analysi asources; Home d; and other stat past 13 years, th inual Award. Th	t to the Department of County Mana ints in measuring performance of Co- udgets, and expenditure and revenu- and other policy or fiscal matters; id gaining research and detailed cost a tes to engage in expanding countywi s of workforce analytics for County M for Everyone Housing Initiative; Cer istical analysis or research as assign the County has received the Governm he award represents a significant act	gement and Nondepart unty programs; providir e forecasting. Budget s antify and resolve probi- nalysis. de research and evalua (anagement (DCM), Ca trail Human Services n ied. ent Finance Officers A ievement by the Count nest principles of gover	ng informatik taff serve or lems; and su ation. Poten ounty Asset: metrics and t ssociation's ty. It reflect: mmental buc	on and trainin n countywide upport County tial projects for s (DCA) and 0 racking; the 0 (GFOA) Disti s the commitr ggeting.	task forces / Labor or FY 2016 Central Chair's Office nguished nent of
 Provide: Staff also managem related to Relations The Budge include: co Human Ré dashboard Over the p Budget Ar Multhomal Performal Measure Type 	s budget suppor assist departme ent, planning, bi budget, finance in collective ban et Office continu past of the stat past 13 years, th nual Award. Th h County's gove nce Measures Primary Meas	t to the Department of County Mana ints in measuring performance of Co udgets, and expenditure and revenu- and other policy or fiscal matters; id gaining research and detailed cost a les to engage in expanding countywi is of workforce analytics for County M or Everyone Housing Initiative; Cer istical analysis or research as assign the County has received the Governm he award represents a significant ach irrning body and staff to meet the high sure	gement and Nondepart unty programs; providir e forecasting. Budget s antify and resolve probi- nalysis. de research and evalua fanagement (DCM), Ca trail Human Services n ied. ent Finance Officers A ievement by the Count nest principles of gover FY14 Actual F	ng information taff serve or lems; and su ation. Poten ounty Asset: metrics and t ssociation's ty. It reflect: mmental buc FY15 Purchased	on and trainin n countywide upport County tial projects for s (DCA) and (racking; the C (GFOA) Disti s the commitre dgeting. FY15 Estimate	task forces / Labor or FY 2016 Central Chair's Office nguished nent of FY16 Offer
 Provide: Staff also managem managem related to C Relations Relations The Budge Human Ré Judget Ar Yourt he p Budget Ar Wultnomal Performal Weasure Type 	s budget suppor assist departme ent, planning, bi budget, finance in collective ban et Office continu portinued analysi asources; Home t; and other stat past 13 years, th inual Award. Th h County's gove ince Measures Number of bud	t to the Department of County Mana ints in measuring performance of Co- udgets, and expenditure and revenu- and other policy or fiscal matters; id- gaining research and detailed cost a les to engage in expanding countywi is of workforce analytics for County M for Everyone Housing Initiative; Cer istical analysis or research as assign the County has received the Governm he award represents a significant act irrning body and staff to meet the high	gement and Nondepart unty programs; providir e forecasting. Budget s antify and resolve probi- nalysis. de research and evalua fanagement (DCM), Ca trail Human Services n ied. ent Finance Officers A ievement by the Count nest principles of gover FY14 Actual F	ng information taff serve or lems; and su ation. Poten ounty Assets netrics and t ssociation's ty. It reflects mmental buck FY15	on and trainin n countywide upport County tial projects for s (DCA) and (racking; the C (GFOA) Disti s the commit dgeting.	task forces / Labor or FY 2016 Central Chair's Office nguished nent of FY16
 Provides Staff also managem related to Relations The Budge nclude: cc Human Re dashboarc Over the p Budget Ar Multhomal Performal Measure Type Dutput 	s budget suppor assist departme ent, planning, bi budget, finance in collective bars et Office continu ontinued analysi asources; Home t; and other stat past 13 years, th inual Award. Th h County's gove ince Measures Primary Meas Number of bud internal)	t to the Department of County Mana ints in measuring performance of Co- udgets, and expenditure and revenu- and other policy or fiscal matters; id gaining research and detailed cost a uses to engage in expanding countywi s of workforce analytics for County M for Everyone Housing Initiative; Cer istical analysis or research as assign the County has received the Governm the award represents a significant act errning body and staff to meet the high aure dget modifications processed (include iodifications entered into SAP within	gement and Nondepart unty programs; providir e forecasting. Budget s entify and resolve problem halysis. de research and evalue fanagement (DCM), Critral Human Services n ed. ent Finance Officers Ar- ievement by the Count nest principles of gover FY14 Actual F 28 182	ng informatid taff serve or lems; and su ation. Poten ounty Asset: metrics and t ssociation's ty. It reflect: mmental buc FY15 Purchased	on and trainin n countywide upport County tial projects for s (DCA) and (racking; the C (GFOA) Disti s the commitre dgeting. FY15 Estimate	task forces / Labor or FY 2016 Central Chair's Office nguished nent of FY16 Offer
Provides Staff also managem related to Relations The Budge nclude: cc Human Re dashboarc Over the p Budget Ar Multnomal Performal Measure Type Output Output	s budget suppor assist departme ent, planning, bi budget, finance in collective bar- et Office continu- ontinued analysi asources; Home d; and other stat asst 13 years, th hnual Award. Th h County's gove nce Measures Primary Meas Number of bud internal) % of budget m weeks of Boar	t to the Department of County Mana ints in measuring performance of Co- udgets, and expenditure and revenu- and other policy or fiscal matters; id gaining research and detailed cost a uses to engage in expanding countywi s of workforce analytics for County M for Everyone Housing Initiative; Cer istical analysis or research as assign the County has received the Governm the award represents a significant act errning body and staff to meet the high aure dget modifications processed (include iodifications entered into SAP within	gement and Nondepart unty programs; providir e forecasting. Budget s entify and resolve probl nalysis. de research and evalue fanagement (DCM), Cr tral Human Services n ed. ent Finance Officers At ievement by the Count nest principles of gover FY14 Actual F 25 182 4	ng information taff serve or lems; and su ation. Poten ounty Assets netrics and t ssociation's ty. It reflects mmental buck FY15 Purchased 150	on and trainin n countywide upport County tial projects for s (DCA) and (racking; the C (GFOA) Disti s the commitre igeting. FY15 Estimate 180	task forces / Labor or FY 2016 Central Chair's Office nguished nent of FY16 Offer 180
Provides Staff also managem related to Relations The Budge include: cc Human Re dashboard Over the p Budget Ar Multnomal Performal Measure Type Output Outcome Quality	s budget suppor assist departme ent, planning, bi budget, finance in collective bar- et Office continu- ontinued analysi asources; Home d; and other stat bast 13 years, th inual Award. Th h County's gove nce Measures Number of budget Number of budget m weeks of Boar Percent error i	t to the Department of County Mana ints in measuring performance of Co- udgets, and expenditure and revenu- and other policy or fiscal matters; id gaining research and detailed cost a tes to engage in expanding countywi is of workforce analytics for County M for Everyone Housing Initiative; Cer istical analysis or research as assign the County has received the Governm the award represents a significant ach terning body and staff to meet the high aure diget modifications processed (include to difications entered into SAP within d approval in General Fund Revenue Forecast is rating Budget Office efforts as eith	gement and Nondepart unty programs; providir e forecasting. Budget s entify and resolve probi- nalysis. de research and evalue lanagement (DCM), C4 trai Human Services n ed. ent Finance Officers A2 ievement by the Coun- iest principles of gover FY14 Actual F es 182 4 94% 5	ng informatik taff serve or lems; and su ation. Poten ounty Assets metrics and t ssociation's ty. It reflect: mmental buc FY15 Purchased 150 90%	on and trainin n countywide upport County tial projects for s (DCA) and (racking; the C (GFOA) Disti s the commitri tgeting. FY15 Estimate 180 95%	task forces / Labor or FY 2016 Central Chair's Office nguished nent of FY16 Offer 180 95%
Provides Staff also managem related to Relations The Budge include: co Human Re dashboarc Over the p Budget Ar Multnomal Performa Measure Type Output Outcome Quality Quality	a budget suppor assist departme ent, planning, bi budget, finance in collective bar- et Office continu- ontinued analysi asources; Home d; and other stat past 13 years, th inual Award. Th h County's gove nce Measures Number of budget m weeks of Boar Percent error i % of customer	t to the Department of County Mana ints in measuring performance of Co- udgets, and expenditure and revenu and other policy or fiscal matters; id gaining research and detailed cost a les to engage in expanding countywi s of workforce analytics for County M for Everyone Housing Initiative; Cer istical analysis or research as assign the County has received the Governm he award represents a significant act rrning body and staff to meet the high diget modifications processed (include indifications entered into SAP within d approval n General Fund Revenue Forecast s rating Budget Office efforts as eith ellent"	gement and Nondepart unty programs; providir e forecasting. Budget s entify and resolve probi- nalysis. de research and evalue lanagement (DCM), C4 trai Human Services n ed. ent Finance Officers A2 ievement by the Coun- iest principles of gover FY14 Actual F es 182 4 94% 5	ng informatik taff serve or lems; and su ation. Poten ounty Assets metrics and t ssociation's ty. It reflects mmental buc FY15 Purchased 150 90% 2.0%	on and trainin n countywide upport County tial projects for s (DCA) and (racking; the C (GFOA) Disti s the commitre dgeting. FY15 Estimate 180 95% 2.2%	task forces / Labor or FY 2016 Central Chair's Office nguished nent of FY16 Offer 180 95% 2.0%

Page 2

Legal / Contractual Obligation

The Budget Office is not mandated, but the County is subject to Oregon Budget Law, ORS Chapter 294 & sections of ORS Chapters 280 & 310 related to filing and ballot title wording. The office is responsible for producing a financially sound budget that complies with the law and communicating the outcome from public funds entrusted to the County.

Revenue/Expense Detail

	Proposed General Fund	Proposed Other Funds	Proposed General Fund	Proposed Other Funds	
Program Expenses	2015	2015	2016	2016	
Personnel	\$1,486,801	\$0	\$1,729,145	\$0	
Contractual Services	\$10,000	\$0	\$26,000	\$0	
Materials & Supplies	\$88,900	\$0	\$74,000	\$0	
Internal Services	\$190,167	\$0	\$311,528	\$0	
Total GF/non-GF	\$1,775,868	\$0	\$2,140,673	\$0	
Program Total:	\$1,77	5,868	\$2,140,673		
Program FTE	11.00	0.00	12.00	0.00	

\$0

\$0

\$0

\$0

Program Revenues Total Revenue

Explanation of Revenues

This program is supported by General Fund revenues.

Significant Program Changes

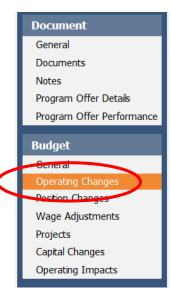
Last Year this program was: FY 2015: 72001 Budget Office

Responsibility for budget support for the Department of County Management and Nondepartmental Offices is being transferred from the DCA Hub to the Budget Office. An increase of 1.00 FTE Budget Analyst Principal will add capacity for overall budget support.

The Budget Office has increased Professional Services for TeamBudget training and continuing technical improvements, reports, and contracting to enhance the system. The Department of County Assets changed the drivers and methodology for allocating Information Technology charges, which resulted in a \$120,000 increase to the Budget Office internal service line item.

Budget Detail: Expenditures, Revenue, and Position Allocations

Entering Expenditures and Revenues



The County's budget is comprised of expenditures and revenues.

Expenditures are what the County spends to provide services to the community. Expenditure categories include personnel, materials and supplies, internal services, contracted services, and capital.

Revenues are tax and non-tax generated resources that are used to pay for services.

Expenditures and revenues are further categorized by cost elements used to organize costs and revenues into general categories. For a complete list of cost elements and descriptions, see Appendix A (page 83). The

County uses cost objects (WBS elements and cost centers) to organize revenues and expenditures in further detail.

Cost objects and cost elements are used to track all expenditures and revenues. All expenditure and revenue line items entered in Questica are required to have a cost object, cost element and 2018 budget amount.

Note: Prior to releasing Questica, department business managers determined what revenue and expenditure information was copied from the previous year's Adopted budget; please contact your business manager for details.

Enter expenditures and revenues by selecting the "Operating Changes" grid located in the "Budget" side menu of the program offer document. The following briefly describes the operating changes grid (additional training documents are available at https://multco.us/file/7786/download).

IMPORTANT: DO NOT enter personnel costs for positions (cost elements 60000, 60130, 60140) directly in the operating changes grid. These costs are auto-generated by Questica when you allocate a position in the position changes grid (page 47). Manual adjustments are used in limited circumstances (page 51).



Fund Description – Auto generated field in Questica that gives the name and number of the fund associated with the cost object you enter. If incorrect, please contact your central budget analyst. If a new five digit fund is needed, request online at <u>multco.us/budget/questica-formerly-</u> <u>teambudget-support-page</u>.

Cost Objects – Type the cost object (cost center or WBS element) name or number and a dropdown selection list appears – click on the desired cost object to select it. When finished, use the "Tab" key to move to the next field ("Cost Element").

Notes:

- Cost objects are updated at the request of departments. If data is missing or you need a new cost object, request online at <u>multco.us/budget/questica-formerly-teambudget-support-page</u>.
- We recommend using individual cost centers for each program offer (except for scaled program offers).
- Departments can request new cost centers or WBS elements as needed to maintain a one-to-one relationship between cost objects and program offers.
- You can create WBS elements/cost centers for new programs as placeholders in Questica before creating the cost object in SAP.

Cost Element – To enter the correct cost element, use the same method as above and enter data in the operating changes grid.

Position – Auto-generated field. Questica will populate this field when you allocate a position in the position changes grid (page 47).

Vendor # - Vendor Name – For use with contracted services. See page 42 for details.

Description – there are multiple ways to document budget details, assumptions, notes, reminders etc. in Questica. The easiest and most visible is the "Description" field located in the grid.

This is a required field for:

- Contracted services (page 42)
- Budgeting for other internal services (page 101)
- Budgeting for cash transfers (page 102)
- Manual adjustments to position costs (page 51)

The description field is also recommended for:

- Delineating costs for distribution and records in cost center 60460 (page 101).
- Enhanced Services for Facilities (page 100).

2018 Budget Amounts – Enter the expenditure and revenue budget amounts. All expenditures and revenues are entered as *positive* amounts. Questica does not calculate beyond the decimal point so please enter whole numbers.

Questica Tip – Text notes and documents can be added directly to the expenditure or revenue line item by clicking the paper clip (attach a document) or pencil (text note) symbols next to the line item. **Note:** this field is not published.



Note on Saving Data – Select the Shift + Enter keys or tab one additional time to save the data into the Operating Changes grid.

Entering Multiple Lines of Data

Multiple lines of data can be entered for the same cost object/cost element in a program offer. In the example below, cost object 70100 has three separate contracts. Each contract is entered as an individual line. Questica aggregates cost elements into the correct expenditure and revenue amounts on the program offer report (page 36).

Cost Element	Vendor# - Vend.	Description	2018
60170 - Professional Svcs	00001 - Vendor A	Training Contract	10,000
60170 - Professional Svcs	00002 - Vendor B	100 Outpatient Treatment Beds	100,000
60170 - Professional Svcs	00003 - Vendor C	Client Job Training	50,000
			(160,000)
			(160,000)

Tip: You can enter multiple contracts from a single vendor as a single line when program offer, cost object, cost element and description are the same.

Importing and Exporting Expenditures and Revenues You can enter data directly into Questica, but users often prepare budget data in Excel first and then upload it to Questica. Due to strict data formatting requirements, you cannot directly upload a spreadsheet you prepared yourself. You must first download a spreadsheet from Questica, paste in the Excel data, and upload the spreadsheet back to Questica.

The Budget Office developed an Excel add-in ("Upload Helper Tool") to assist users in validating data. Contact the Budget Office for installation.

Contracted Services The County budgets contracted services in cost elements 60150 (County Match and Revenue Sharing), 60155 (Direct Client Assistance), 60160 (Pass-Through and Program Support) and 60170 (Professional Services). As part of the budget submission process, the Board of County Commissioners receive a list of all contracted services included in the budget. Questica generates a list of contracted services from expenditure information entered in the cost elements above. In order to meet the reporting requirement for the Board, it is important to include complete information on all budgeted contract services.

The following fields are required to populate the report:

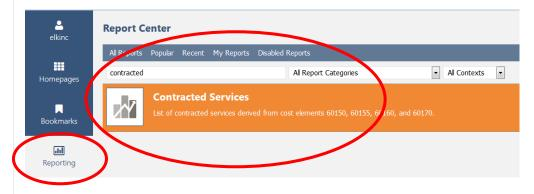
Vendor#-Vendor Name – Enter in the same format as the column title, including the dash, "–" (e.g. 12345-contractor). If you haven't identified a vendor, used TBD.

Description – Enter a meaningful description of the provided service (e.g. 100 A&D residential treatment beds). Do not include the information from the vendor column.

Contracted Services Report

This report provides a summarized list of a department's contracted services. Departments submit this report as part of the budget submission.

Select "Reporting" on the left hand menu of the main Questica screen and then select Contracted Services \rightarrow Run Report.



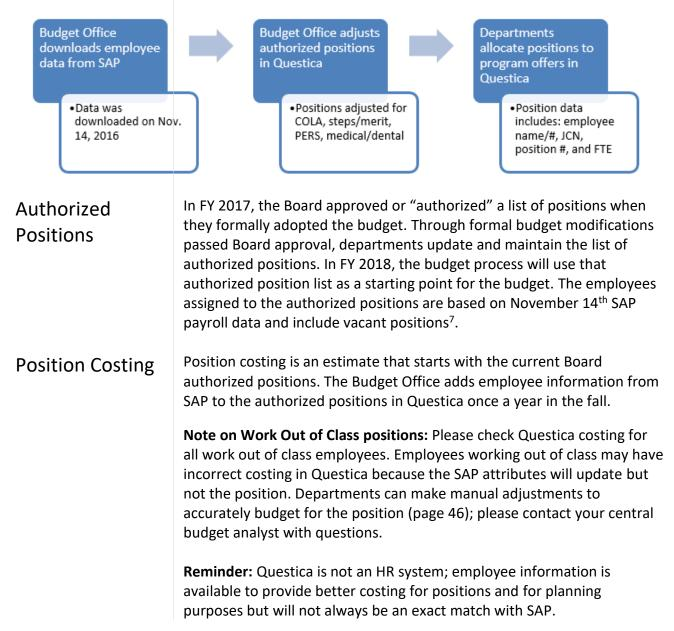
Export and save the report by selecting the disk with the green arrow icon and select the format.

Multnomah County,	D.US Oregon			and Program Offers)		Budget Year: 2015 In/Out of Target: All	
		Depar	tment: 1000 - N	ondepartmental - All C	Other	Include Department Submit: No Program Offer Stage: Revised	
Program Offer	Cost Object	Cost Element	Five Digit Fund	Vendor Number - Name		• 🚯	Total
10007A-15 - Communications Office	108925	60170 - Professional Svcs	1000 - General Fund		Ĩ	XML file with report data	26,1
10011-15 - Office of the Board Clerk	109001	60170 - Professional Svcs	1000 - General Fund		Int	CSV (comma delimited) PDF	5,0
10012A-15 - Office of Emergency Management	703001	60170 - Professional Svcs	1000 - General Fund			MHTML (web archive) Excel	30,0
10016-15 - Government Relations Office	108717	60170 - Professional Svcs	1000 - General Fund			TIFF file Word	110,0
10017A-15 - Office of Diversity and Equity	707000	60160 - Pass- Thru & Pgm Supt	1000 - General Fund				20,0

Costing and Allocating Positions

Countywide, total personnel costs accounted for over \$604 million⁶ and 5,169 FTE in the FY 2017 Adopted budget, making them one of the largest and most complicated aspects of the budget.

Budgeting for position costs has two components: 1) The Budget Office setting up position costs in Questica, including Permanent Pay (60000), Salary Related Expenses (60130), and Insurance Benefits (60140), and 2) Departments allocating positions to a program offers. The flow chart below details the process.



⁶ Includes cost elements 60000-60145.

⁷ On-call, limited duration, or temporary are NOT included in the upload. See Appendix A (page 73).

Assumptions behind Position Costs

Below are the assumptions used for position planning. The full rate tables for Salary Related Expenses (60130) and Insurance Benefits (60140) are in Appendix A (page 83).

60000 (Permanent Pay)

<u>Represented Employee Position Costs</u>: The Budget Office builds wage scales using calculated base pay for FY 2018. Base pay includes: step/merit pay increases, any recently added/adjusted steps, and briefing pay adjustments. The wage scale assumes 2,080 hours for hourly positions. Cost of living adjustment (COLA) increases were calculated at 2.25%.

Notes:

- Corrections Deputy Association: Wage scale costs are based on the current average wage of employees for that step. Wage scale also assumes 2.8% Security Briefing pay adjustment.
- *Deputy Sherriff's Association*: Wage scale assumptions are based on the current average wage of employees for that step.

<u>Non-represented/Management Position Costs</u>: Wage scales built assuming merit increases and a 2.25% COLA increase.

60130 (Salary Related)

The following groups receive VEBA:

- Deputy Sheriff's 1%
- FOPPO 1%
- Non-represented 1%
- Electricians Local 48 3%
- HVAC Engineers Local 701 3%
- Physicians Local 88-4 1%

60140 (Insurance Benefits)

The County estimates total countywide benefit costs and then uses a flat composite (average) rate per employee for budgeting purposes. Annual medical/dental insurance (60140) flat amounts are as follows:

- \$15,600 per full-time employees
- \$11,700 per Local 88 three-quarter-time employees
- \$8,904 per half-time employees.

Note: Position cost numbers are assumptions based on the best information available in December; numbers are subject to change.

Types of Positions	Permanent Full-Time: Any employee working 32 hours per week or more on a regular basis. Full time employees are entitled to full benefits.
	Permanent Three-Quarter Time (Local 88 ONLY): Any employee working 30 hours per week on a regular basis. Three-Quarter Time employees are entitled to three-quarter benefits for health and dental insurance, and full life insurance.
	Permanent Part-Time (EXCEPT Local 88): Any employee working 20 to 32 hours per week on a regular basis. Entitlement to step increases may vary by bargaining unit; check the appropriate contract. Permanent part-time employees are entitled to half-time benefits for health, dental, and <u>full</u> life insurance; the Questica system will calculate this as part of the position costing.
	Temporary: Any employee working less than 20 hours per week or working full-time for less than half the year. Also includes the salary related expenses (60130) associated with FICA, Tri-Met tax, workers' compensation, and unemployment.
	Limited Duration Employees : Any employee assigned for a defined period of time for a special project, a grant, or to perform duties that have other limited funding.
Update or Change Positions	Departments can request changes to positions by using electronic forms: <u>multco.us/budget/questica-formerly-teambudget-support-page</u> . The form types are as follows:
	 Adjusting FTE: To change a position's FTE (up or down), use the "Request a JCN (Reclass) or FTE Change to a Position."
	• Add a Position: To request a NEW position, use the "Request a New Position."
	 Reclassify Positions: To change a position's JCN, use the "Request a JCN (Reclass) or FTE Change to a Position."
	DO NOT budget for salary savings. If there is a need to reduce position costs to balance the budget, positions should be reduced or eliminated.

Allocating Positions to Program Offers

"Allocation" – the act of assigning a percent of a position to a program offer. Questica does all position cost planning. In general, position costs are **not** manually entered in the operating grid. Departments "allocate positions" (i.e. assign a percent of the position cost) to a program offer or offers. Questica auto-calculates the cost and adds it to the operating changes grid.

The following provides instructions on how to allocate positions to program offers, starting with how to identify a list of all available positions in the Questica system.

Position List Report

Step 1: Position List Report

This report allows users to see a list of all the positions assigned to the department. Select "Reporting" from the left hand menu, select the "Position List" report, and click run report.

elkinc	Report Center						
	All Reports Popular Recent My Reports Disabled Reports						
Homepages	Position List	Al Report Categories Al Contexts					
R ookmarks	New Positions List List of New Positions for a budget year.						
Reporting	Position List List of al postions in the system by department, includes postions not allocated to a Program Offer.						

The default report parameters displays positions, FTE, JCN, position allocations, and position costs for the department. Vacant positions are included. A sample is shown below.

4 4 2	of 4	▶ ▶।	Find Next	₽ - ③				
		Pos	ition List		Budget Ye	ar: 2015		
	(Total	s for Selected Bargaini	ng Units, JCNs and Pos	ition Types)	Filled/Vac	ant Status:	Vacant	
		Departm	ent: 60 - Sheriff		Allocation	Status: All		
Number	Status	Bargaining Unit	JCN	Employee Name (Number)	Start Date	End Date	Document Allocations	FTE
700174	Existing	04 - Corr Officers Assoc	2029 - Corrections Officer	VACANT	7/1/2014	None	60041G-15, Revised, 601422, 16%; 60041H-15, Revised, 601422, 84%	1.0
700338	Existing	04 - Corr Officers Assoc	2029 - Corrections Officer	VACANT	7/1/2014	None	60040E-15, Revised, 601410, 100%	1.0
700342	Existing	04 - Corr Officers Assoc	2029 - Corrections Officer	VACANT	7/1/2014	None	60033A-15, Revised, 601450, 100%	1.0



Step 2: Allocate Positions to Program Offers – Within the program offer document select the "Position Changes" tab on the Budget side menu. The entry grid for position data looks similar to the expenditure/revenue grid.

	201	18 78500-18 - Blank (2	2018) - Main	Docume	nt Stage: Dep	artment Sandbox
	Posi	ition Allocation chang	ges			
						Tools 👻
<	F	iund Description	Cost Object	Position	Allocation	Allocated FTE
	* Pl	lease click here to add new row.				
	3	505 - Facilities Namt Fund	902050 - DCA FPM Fiscal	78 - 6026-BUDGET ANALYST (703908)	100	1

Complete the following fields:

Cost Object – Begin typing the cost object name or number to view the dropdown list and select a cost object (page 40)

Position – Type the position number.

Allocation – This is the <u>percent</u> of the position budgeted to the cost object. <u>ALL</u> positions included in the budget must be allocated at 100% but can be split across multiple program offers (page 49).

Description – Optional field.

FTE – Questica automatically calculates this field based on the allocation percentage and the FTE linked to the position. For example, allocating 50% of a position with a 0.80 FTE results in 0.40 FTE.

Saving Data – Select the "Shift" + "Enter" keys or tab one additional time.

Importing and Exporting Data – Use this function to upload position data into Questica using Excel spreadsheets. Details on the import/export feature are on page 42.

Reminder: Allocation does not equal FTE. Questica calculates FTE based on the allocation percentage.

Where are Position Costs?

Budget
General
Operating Changes (16)
Position Changes (11)
Wage Adjustments
Projects
Capital Changes
Operating Impacts

After positions are allocated in the position changes grid, they automatically populate the operating changes grid with Permanent Pay (60000), Salary Related Expenses (60130), and Insurance Benefits (60140). Additionally, the FTE totals are automatically filled in the expenditure/revenue detail (on page 2 of the program offer report, see page 37 for more details).

0	0	.11	701000 - DCM Budget	60000 - Permanent	57,815
U	0	_1_	701000 - DCM Budget	60140 - Insurance Benefits	19,193
U	0	.11	701000 - DCM Budget	60130 - Salary Related Expns	18,333

Why can't I edit position costs?

Allocating a position on the position changes grid automatically generates the costs of the positions on the operating grid. Position costs can only be changed by:

- Adjusting a position allocation.
- Changing position attributes (through a reclassification action or FTE change, page 46)
- Adding manual adjustments (page 51).

When allocating a position to more than one cost object, determine the percent to allocate (e.g. 50% to cost object #1 and 50% to cost object #2) in order to allocate the position at 100%. The same principle applies for a position with less than 1.00 FTE. All positions, regardless of FTE amount, must be be allocated at 100%.

TIP: You can split positions across more than one program offer. **DO NOT** budget position splits smaller than 0.10 FTE.

Allocating Positions to Multiple Cost Objects or Program Offers

Under/Over Allocated Positions Once positions are allocated, use the "Position Under/Over Allocation" report to confirm that every position is allocated at 100%.



Use the Allocation % column to identify under/over allocated positions.

	County, Oregon	Position	Under/Over	Allocation	Budget Year:	2016	
		Departm	nent: 78 - County	Assets	Program Off	er Stage: Depart	tment Sandbox
					Include Depa	artment Submit	: No
Position Number	JCN	Position FTE	Program Offer Number	Document Number	Cost Object	Allocation %	Allocated FTE
1 700003 ⊡	6015-Contract Specialist	1.00			Position Total:	100 %	1.0
€ 700009	6456-Data Analyst/Sr	1.00			Position Total:	100 %	1.0
	9748-Human	1.00			Position Total:	100 %	1.0
100110 ⊡	Resources Analyst, Senior						

Vacant Positions and Manual Adjustments to	There are <i>limited</i> instances in which manual adjustments are made to position costs outside of allocating a position. Manual adjustments are entered directly in the operating changes grid. Some examples include:
Position Costs	Vacant Positions : Vacant positions have no employee attributes (e.g. PERS tiers, seniority, or wage); therefore, all vacant positions are costed at the bottom of the salary range and at PERS Tier 3. If a position will be hired higher than the bottom of the range, a manual adjustment to increase 60000 (Permanent), 60130 (Salary Related Expenses), and 60140 (Insurance Benefits) is appropriate (see Appendix A page 83).
	Overtime (60110) and Premium/Lead Pay (60120) : When budgeting overtime, premium, and lead pay for permanent positions, users manually calculate and budget for 60130 (Salary Related Expense) and 60140 (Insurance Benefits) (see Appendix A page 83).
	Limited Duration Positions: Limited Duration positions are temporary assignments. Costs are budgeted in temporary cost elements, and are not allocated as a permanent position or counted in the department's FTE.
	Manual Adjustments to Positions: For any manual adjustments enter the position number and reason in the Description field. For example, <i>"increases vacant position 123456 to step 6".</i>
	Exception: Adjustments to a large group of positions can be entered as one line item with a brief description. (No need for individual position numbers.)
	IMPORTANT : Manual adjustments <u>are not</u> shown in any of the position reports because they are not associated with positions. This information is only available in the in the expenditure detail reports.
Promoting/ Demoting Program Offers	When the department budget documents are complete, business managers will promote the program offers from the "Department Sandbox" stage to "Department Requested". Please contact your central budget analyst or review Questica training materials at <u>https://multco.us/budget/training-materials</u> for further details on promoting or demoting program offers. ⁸

⁸ Questica uses document "stages" to distinguish between the different versions of the budget, including drafts of the budget (i.e. Department Sandbox stage). Typically business managers manage the promotion and demotion of program offers and other Questica budget documents (e.g. budget adjustments, amendments, and modifications), although in some cases other employees may use the Dept. Submit stage as part of their workflow as well.

Section 3

Department Requested Budget Part B: Accompanying Documents

Budget Submission	There are two parts to budget submission – first, the submission of budget documents through Questica described on the preceding pages, and second, the creation of documents to email to the Budget Office.				
Documents	The following pages describe how to create the submission documents, including department narrative, current year spending estimates, the budget history crosswalk, Director's transmittal letter, and the bed inventory.				
Department Narratives	Department narratives provide overviews of department activities and budget. The department narrative provides readers the following:				
	Mission, vision, and values that guide the department's work,The department's budget,				
	 The past year's successes and the upcoming year's challenges, and The department's diversity and equity activities. 				
	Departments submit narratives using fillable PDF forms located at. <u>https://multco.us/budget/fy-2018-budget-manuals-forms-calendars-and-other-resources</u> .				
	NOTE: Save the forms to the desktop BEFORE entering text, if text is entered before saving the document it will not save. All of the narrative forms text boxes are locked in all aspects (length, font size, and margins) for consistency.				
Department Overview	 The department overview introduces the department and should include the following: the main work of the department, its role at the County, and goals and objectives, as well as any strategic plan. 				
	strategic plan. Relate your department's goals and objectives/strategic plan to the County's overall Mission, Vision, and Values (MVV), found at <u>multco.us/board/mission-vision- values-statement</u> . Identify which areas of the MVV are relevant to the department's activities contribute to those areas.				
	The department overview is limited to the white space shown in the circle. The organization chart at the bottom of the page is submitted via your Department Director's transmittal letter.				

Budget Overview	The budget overview is prepared by the Bud department's policy decisions and budget. T the Chair's decisions are finalized and update budget. Departments have the opportunity t it is published.	he summary is written after ed again for the Adopted
Successes and Challenges	This section identifies key successes of the previous fiscal year as well as any anticipated challenges in the upcoming fiscal year.	<text><text><text><text><text><text><text><text></text></text></text></text></text></text></text></text>
Diversity and Equity	This section explains how the department's programs contribute to the County's diversity and equity goals of "Ensuring that Multnomah County's internal operations support and build the diversity of our workforce" and "ensuring that our investments in the community build a more just and equitable Multnomah County." More information can be found at <u>multco.us/diversity-</u> equity. Please contact Ben Duncan at 503.988.9090 for any questions.	<section-header><section-header><section-header><section-header><section-header><section-header><section-header><section-header><section-header><section-header><section-header><section-header></section-header></section-header></section-header></section-header></section-header></section-header></section-header></section-header></section-header></section-header></section-header></section-header>
Budget by Division Table	Departments should provide an Excel spread program offers organized by division. The Bu information to populate the "Budget by Divis book.	Idget Office will use this

Division Narrative	This section describes how the department's programs are organized operationally. Download the template https://multco.us/budget/fy-2018-budget-manuals-forms-calendars-and-other-resources and save a copy for each division. Enter the name of the division in the space shown in the red circle. The division narratives should describe:
	 The division's strategic plan.
	 The division's strategic plan. The division's work.
	 The community need or problem the division addresses.
	• The division's clients.
	• The division's successes.
	 The significant changes section is a place to note operational changes at the division level: Reorganizations. Service delivery model changes. New programs. Programs that were eliminated. Note: Please include a reference to related program offers so readers can find additional information about the changes.
Current Year Estimate (CYE)	The budget is a plan for how the department anticipates spending funds. Budgets set financial goals; current year spending estimates allow users to review actual performance against these goals.
	 Departments submit the current year spending estimates as part of the budget submission (page 13). Due to variation among departments, funding sources and lines of business, there is no "one size fits all" template. Some general guidelines: The CYE should compare the department's current year budget to current year spending and identify changes. Substantive differences between budget and actuals should have explanations included.

CYEs are required for expenditures, revenues, and FTE – see next page for examples.

Expenditure CYE – categorize by fund and division for the following categories: personnel services, contractual services, materials and supplies, capital outlay, and internal services.

Example Expenditures	5					
	Fund	Expenditures	Budget	CYE	\$ Change	% Change
Division A	1000	Personnel	18,712,398	18,900,000	187,602	1%
		Contractual Services	341,590	302,703	(38,887)	-11%
		Materials/Supplies	811,651	783,883	(27,768)	-3%
		Internal Services	1,752,565	1,752,565	0	0%
		Capital Outlay	0	0	0	0%
	1505	Personnel	4,929,539	4,823,543	(105,996)	-2%
		Contractual Services	673,228	663,833	(9,395)	-1%
		Materials/Supplies	61,912	4,196	(57,716)	-93%
		Internal Services	515,602	515,602	0	0%
		Capital Outlay	0	0	0	0%
Division A Tota	I		27,798,485	27,746,325	(52,160)	0%
Division B	1505	Personnel	4,929,539	4,823,543	(105,996)	-2%
		Contractual Services	673,228	663,833	(9,395)	-1%
		Materials/Supplies	61,912	4,196	(57,716)	-93%
		Internal Services	515,602	515,602	0	0%
		Capital Outlay	0	0	0	0%
	1516	Personnel	233,650	175,933	(57,716)	-25%
		Contractual Services	1,342,910	1,342,910	0	0%
		Materials/Supplies	885,012	945,782	60,770	7%
		Internal Services	2,268,167	2,268,167	0	0%
		Capital Outlay	4,929,539	4,823,543	(105,996)	-2%
Division B Tota	I		15,839,559	15,563,508	(276,051)	-2%
Grand Total			43,638,043	43,309,832	(328,211)	-1%

Revenue CYE – categorize by fund, division, and revenue source.

Note: If you expect revenue change of more than 10% (minimum difference of \$25,000) from budget, please provide a brief explanation.

Example

	Fund	Revenue Source	Budget	CYE	\$ Change	% Change
Division A	1000	Inspection Fees	442,936	442,936	0	0%
		Permits	212,634	212,634	0	0%
	1505	State Medicaid	171,738	171,738	0	0%
Division A Total		827,308	827,308	0	0%	
Division B	1505	State Medicare	885,012	945,782	60,770	7%
		Parental Rights	1,256,896	1,238,447	(18,449)	-1%
		Transportation	192,907	220,592	27,685	14%
		Veteran's Services	285,703	276,404	(9,299)	-3%
	1516	Tri-Met	2,015,900	1,977,699	(38,201)	-2%
Division B Total		4,636,419	4,658,924	22,505	0%	
Grand Total		5,463,726	5,486,232	22,505	0%	

FTE CYE – Provide the current year FTE using the Revised budget amount (e.g. Adopted FTE plus any changes made through budget modifications as of December 31st of the current year).

History Crosswalk

The history crosswalk is an Excel spreadsheet edited by departments to reflect accurate budget history for program offers. The Budget Office uses the crosswalk to populate the prior year Adopted budget columns in program offers. Typically, the previous fiscal year's entire budget is crosswalked to the current year program offers with some noted exceptions:

- One-time-only programs.
- New programs.
- Program offers proposed to be cut.

Revenue/Expense Detail

Revenuel Expense Detail				
	Proposed General Fund	Proposed Other Funds	Proposed General Fund	Proposed Other Funds
Program Expenses	2015	2015	2016	2016
Personnel	\$391,235	\$0	\$556,233	\$0
Contractual Services	\$50,000	\$0	\$50,000	\$0
Materials & Supplies	\$25,646	\$0	\$10,500	\$0
Internal Services	\$182,496	\$0	\$36,713	\$0
Total GF/non-GF	\$649,377	\$0	\$653,446	\$0
Program Total:	\$649,3	77	\$653,	446
Program FTE	2.00	0.00	3.00	0.00
Program Revenues				
Other / Miscellaneous	\$646,932	\$0	\$646,932	\$0
Total Revenue	\$646,932	50	\$646.932	\$0

The Budget Office will load history into Questica for program offers. In late January, the Budget Office will send the business managers detailed crosswalk files and instructions. The crosswalk is due on **January 30**, **2017**.

Department Director's Transmittal Letter

The Department Director's transmittal letter formally conveys the
department's budget proposal to the County Chair. See
https://multco.us/budget/fy-2018-questica-training-registration-and-
resources for a recommended outline. The transmittal letter should:

- 1. Give the strategic context for the department's budget submission.
 - Explain how programs and services help the department reach long-range goals, and note issues that have gained importance over time.
 - Explain how the department aligns with the County's Mission, Vision, and Values located at <u>multco.us/news/board-adopts-</u> <u>mission-vision-values-statement</u>.
 - Explain how the department met its General Fund allocation target. At a high level, describe the department's assumptions and impacts related to State/Federal funding and large grants.
- 2. Describe major program changes.
 - Explain the rationale behind new, innovative, or alternative program offers.
 - Identify one-time-only or backfill programs.
 - Describe any reallocation of resources among program offers or due to reorganization of services.
- 3. **Report on program reductions.** Identify and explain any programs that are not offered and identify funding reductions.
- 4. **Describe changes in organizational structure and management.** Include an organization chart down to the division level. (The Budget Office will include the chart in the published budget).
- 5. **Describe the department's equity efforts.** Describe how the department enhances diversity and equity in the County. More information can be found at <u>multco.us/diversity-equity</u>.
- 6. **Provide span of control ratio for the department**. Discuss any changes from last year. Instructions on how to calculate the span of control are at <u>multco.us/file/33777/download</u>.
- 7. **State Funding.** Explain any major changes to State funding. Explain impacts to program operations and outcomes.

Bed Inventory

At the request of the Chair's Office, the Budget Office collects the data necessary to quantify the number and type of proposed beds provided by the County or third-party contractors funded through the County. Please use the template at https://multco.us/budget/fy-2018-bed-inventory to prepare the data; the spreadsheet is due with the departmental budget submission on February 10, 2017.

Definition of Beds:

- Beds provided directly by department if it is available for use for the full year, unless otherwise noted. Examples include beds in warming shelters, beds in jails, beds in rehabilitation facilities, etc.
- Beds provided by third party contractors funded through Multnomah County. Only include beds paid for through the County, not the total number of beds provided by the contractor.
- For funds provided directly to target population, only beds resulting from funds intended to be spent directly on beds should be counted. As an example, if a renter received rental assistance the beds in their apartment *would* count. If a renter received utility bill assistance, the beds in their apartment *would not* count.

Data Entry Notes:

- Data is organized by type of bed.
- Make multiple entries for the program offer, using a separate row, if the portion of the program offer dedicated to providing beds uses more than one of any of the following:
 - Revenue source other than General Fund,
 - Cost object,
 - o Bed/Facility type, or
 - \circ $\;$ Expected third party vendor providing beds.
- For revenue sources other than General Fund, please specify if the funding is Federal, State, local, or other and specify the program providing funding if available.
- If the daily bed capacity fluctuates, report an annual daily average.
- Under population served, please make entries only if the program offer directly targets certain populations. The spreadsheet gives help in defining target populations.
- If the program offer provides beds to multiple, discrete groups, please list the groups with entries separated by a comma (e.g. low-income families, homeless adults).
- If the program offer specifically targets an underserved population, list it in the "Underserved Populations..." column.

For questions or assistance, please contact Jeff Renfro in the Budget Office at ext. 89788 or Anna Plumb at ext. 85836.

Section 4

Preparing the Proposed Budget Budget Adjustments

Budget Adjustments	After departments submit their budgets, work begins on the Chair's Proposed budget. The Chair's Proposed budget is the budget the Chair produces based on department submissions. The County makes changes in this phase through budget adjustment documents in Questica. Budget adjustment documents alter the program offer documents submitted in the Department Requested budget as needed to update the budget to reflect Chair changes. Changes include updating, adding, or removing expenditures, revenues, and position allocations.
	Budget adjustments are typically limited to Chair-directed decisions or technical issues identified by the Budget Office. All budget adjustments are approved by the Budget Office and the Chair's Office.
Budget Adjustment Documents Overview	 Budget adjustment documents are similar to program offer documents: Same structure. Same technical process to add/change/delete revenues, expenditures and positions. Similar workflow to promote/demote program offers (page 51).
	There is one key difference in workflow for promotion and demotion – for budget adjustments, departments have two Questica stages to promote and demote between to help manage internal workflow (Department Sandbox and Department Submit). Some departments use these stages to manage internal workflow; for example, a department budget analyst might build the budget adjustment in the Dept. Sandbox and then promote to Dept. Submit for business manager approval. When finalized, the department's business manager promotes the document to the Budget Office Review stage. Unlike program offers, budget adjustments can be demoted back to departments by the Budget Office if additional updates are necessary.
Budget Adjustment	Budget adjustment document workflow:

Preparing Budget Adjustment Documents

This section provides instructions for assembling budget adjustment documents in Questica. Headings in the sidebar of this section of the manual correspond to sections in Questica; the process for completing a budget adjustment is very similar to completing a program offer.

Tip: You can use budget adjustments to change multiple program offers. Group changes into amendments in a logical way (unrelated changes should not be all in one amendment).

General

To begin filling out an adjustment document, start in the "Document" side menu of the adjustment document screen. The "Document" menu (includes General, Documents, Notes, and Adjustment Description) allows users to add and edit description and narrative language for the adjustment. In the General section (below), users can enter or edit the name of the budget adjustment.



Choose a document name that describes what the budget adjustment will accomplish and enter it in the "Document Name" box.

Budget adjustment numbering convention: BudAdj-Dept Abbreviation-Budget Adjustment Number-Fiscal Year, e.g. BudAdj-NOND-01-18. The documents and notes sections are used at the department's discretion for attaching relevant documents or recording notes.

Documents and Notes

Adjustment Description

Use the adjustment description to explain changes that will occur if the budget adjustment is accepted. Descriptions are not printed as part of the budget document but are released to the Chair's Office and so should provide detailed information on the changes the adjustment makes.

2018	BudAdj-DCM-02-18 - Include Additional Ta Main	Updating DART to ax Assessors (2018) -	Document Stage: Department Sandbox
Budge	t Adjustment		
Budget Adjustment Description (174/∞)			se provide detailed information; the n to the Chair's Office the changes made if .epted.

Expenditures and Revenues	Expenditures and revenues are entered in the operating changes grid (page 39), identical to the process used for program offers with one notable exception, which is that you must include a program offer for each expenditure/revenue line.		
Important: Include a program offer for each expenditure/revenue line.	 Examples of common expenditure/revenue changes executed through budget adjustments: Changing a Cost Object/Cost Element – Move budgets from one cost object or cost element to another. Generally only for policy impacts, not to fix technical errors. (Technical errors can be remedied post adoption with an internal budget modification.) Increase or Decrease General Fund Expenditures – Make changes to General Fund expenditures. Note: similar to contingency requests, balancing this transaction requires a corresponding offset to expenditures in the General Fund Contingency cost element (60470). Increase or Decrease Revenues/Expenditures in Other Funds – A similar process to adding a grant during the year, you can increase or decrease revenues and corresponding expenditures. Use the dropdown field in the program offer number column to assign a program offer. Make sure to select the program number with the correct 		
	fiscal year (e.g. for FY 2018 select the program offer ending in -18). Tip: If the program offer number column is not displayed, right click on any of the column headers, select columns, and click program offer number, then apply changes. BudAdj-DCM-02-18 - Updating DART to Include Additional Tax Assessors (2018) - Document Stage: Department Sandbox Main		
	Operating Budget Image: Please c Image: Please		

ded 0 of 0 | 🍫 🖷

Program Offer Number

Apply Changes

Decet

T

Adding Indirect, Risk Fund, and Internal Services	Like budget modifications, budget adjustments can affect indirect, the Risk Fund, or Internal Services, requiring corresponding expenditures and revenues to be included in the transaction. The Budget Office will provide a "cheat sheet" for the service area, program offer number, and cost center data needed to enter transactions for indirect and risk funds ('FY 2018 Cheat Sheet Related Documents'). This will be available at <u>multco.us/budget/training-materials</u> under the Chair's Proposed Phase section after the budgets have been submitted.
Contracted Services	Budget adjustments that include cost elements 60150, 60155, 60160 and 60170 require information in the columns titled Vendor#–Vendor Name and Description. For more information see (page 42).
Balanced Transactions	From a technical perspective, budget adjustments work like budget modifications, meaning departments balance all expenditures and revenues at the fund level and include changes to indirect and internal services. Please consult with the Budget Office if a document is purposefully unbalanced.
Position Allocations	Departments can remove, add, or update positions from the Department Submitted budget through budget adjustments.
	Examples of common position changes executed through budget adjustments:
	 Allocate a Position or Create a New Position – If the position exists in Questica but was not allocated to a program offer in the Submitted Budget, allocate the position in the budget adjustment.
	• Remove or Unallocate a Position – To remove a position allocated in a submitted program offer, duplicate the allocation using a negative percentage to remove the position (e.g100%).
	This screenshot shows a user removing a budget analyst senior position from program offer 78100-18 and adding a program manager 1 position.
	2018 BudAdj-DCA-06-18 - Remove 1.0 FTE from Admin Hub (2018) - Main Documen Position Allocation changes Documen
	Fund Description Cost Object Position Description? Allocation Allocated FTE Program Offer Number 1000 - General Fund 709101 - DCA Budget 78 - 9730-Budget Analyst, Senior (702857) -100 -1 78100-18 - Administrative H 1000 - General Fund 709101 - DCA Budget 78 - 9615-Program Manager 1 (716677); Ale 100 1 78100-18 - Administrative H

Reclassify a Position or Change an FTE – Request a reclassification
using the online forms (page 46). The Budget Office will create a
position record using R#-[original position record] indicating that the
original position record is retired. The original number for the position
record will have the updated JCN or FTE. In the budget adjustment,
unallocate the retired position record from the program offer and
allocate the position record with the updated JCN or FTE.

Positions are allocated to budget adjustments in the position changes grid, just as with program offers. For more information on position allocations, see page 47. To request a new record or change to a position record, use the same forms as during the Department Submitted phase (page 46).

REMEMBER:

- View the original allocation of a position in the Position Allocation for Excel report to ensure changes to a position are occurring in the correct cost objects. This is especially important for positions split across multiple cost objects or program offers.
- <u>All</u> positions are allocated at 100% or 0% total. Use the "Position Under/Over report" and the "Include Department Submit" parameter to validate that all positions are correctly allocated prior to submitting budget adjustments (page 47).
- If manual adjustments were made to a position they may need updating. Review the original program offer for any manual adjustments.

Editing Narrative and Performance Measures

All narrative changes as a result of budget adjustments are done directly in the submitted program offers.

To edit narrative and performance measures, departments request that their Budget Office analyst promote the offer to the Dept. Edit Proposed stage. The Department Edit Proposed stage only allows a user to make edits to narrative and performance measures. Changes to expenditures, revenues, or positions are done in a budget adjustment document.



Preparing the Proposed Budget – Budget Adjustments

NOTE: Users who had narrative editing rights during the Department Submit phase will continue to have editing rights on program offers while they are in the Department Edit Proposed stage, unless otherwise indicated by the department's business manager.

Adding a New Program Offer



Adding a Program Offer that was Created but Never Submitted Some changes require a new program offer document. The process to add a new program offer in the Chair's Proposed phase is as follows:

- 1. Department requests a new program offer through the Budget Office.
- 2. Budget Office creates a program offer document (that will start in the Dept Edit Proposed stage) and a corresponding budget adjustment document (that begins in Dept Sandbox).
- 3. Department adds *only* the narrative and performance measures to the program offer document.
- 4. Department adds expenditures, revenues, and positions in the budget adjustment document.
- 5. Department promotes both documents to the same stage (Department Submit or Budget Office Review). When in the same stage, Questica combines the narrative and budget in the program offer report (see next page).

In some instances, departments create a program offer but do not promote it as part of their Submitted Budget. To promote a program offer from the sandbox to Budget Office Review stage, do the following:

- 1. Department notifies the Budget Office that it will be including the program offer in the Proposed budget.
- 2. Budget Office creates a budget adjustment that corresponds to the program offer.
- 3. Departments subtract expenditures, revenues, and positions from the original program offer and add them to the budget adjustment document.
- 4. Budget Office verifies there are no expenditures, revenues, or position allocations and promotes the program offer document to the Department Edit Proposed stage.
- 5. Departments make any necessary narrative changes in the program offer document.
- 6. When finished, departments promote the program offer document from Department Edit Proposed to Budget Office Edit Proposed and the budget adjustment to Budget Office Review.

Preparing the Proposed Budget – Budget Adjustments

Remove a Program Offer

Budget

Adjustment

Reporting

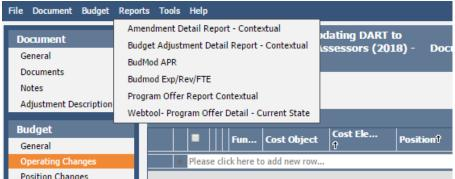
If a program offer is not included in the Chair's Proposed Budget, the program will stay in the Budget Office Review stage; **it does not need to be deleted.**

Budget Adjustment Detail Report

The budget adjustment report allows you to review a summary document including all the details of the budget adjustment. The report is generated from within the budget adjustment document. The report includes three pages:

- Page 1 is a summary of the general information and description.
- Page 2 provides the expenditure/revenue changes.
- Page 3 is a list of the position changes.

To see the detail of your budget adjustment, go to the top tool bar and select Reports \rightarrow Budget Adjustment Detail Report.



Changes to Program Offer Reports due to Budget Adjustments

When a budget adjustment document and a program offer document are in the same stage, the program offer report combines information in the program offer document and changes in the budget adjustment document in the program offer report.



Page 67

Preparing the Proposed Budget – Budget Adjustments

Include Department Submit Parameter "Include Department Submit" Parameter to Review Adjustment Impact

To view the impact of a budget adjustment on a program offer before submitting to the Budget Office for review, use the "Include Department Submit" parameter. This parameter pulls in any related documents, such as budget adjustments, to merge with the original program offer. If this parameter is not selected the reports will only display documents in the current stage, that is, only the original program offer. To use this parameter, set the parameter to "True" on the report.

How to Use the "Include Department Submit"

- 1. Make sure the budget adjustment is in the Department Submit stage.
- 2. Go to the program offer. From the top menu select Reports → Program Offer Report Contextual.
- 3. When asked whether to 'Include Department Submit' select True. This will combine the information from the budget adjustment document with the program offer document.

Other Related Reports

Budget Adjustment List Report

This report provides a list and summary of all the department's budget adjustments entered in Questica.

Expenditure Revenue Detail for Excel - Current State and Position Allocations by Program Offer for Excel - Current State

Both of these reports contain the line item detail for all amendment documents that correspond to the selected program offer stage. These reports allow you to see the detail of the Adopted budget once all documents are in the Adopted stage or later stages. Again, departments can use the 'Include Department' submit parameter to override the stage logic and include related documents in the Department Submit stage.

Section 5 Preparing the Adopted Budget: Budget Amendments

Budget Amendments	Each year, the County makes changes to the budget after it has been approved but before it is adopted. These changes are made through two categories of budget amendments that the Board votes on during the budget adoption process:							
	 Board amendments: must be sponsored and presented by a Commissioner during budget work sessions. 							
	• Department amendments : subcategories include program, technical, staffing, revenue, and carryover.							
	All amendments require a majority vote of the Board during budget adoption.							
	The primary purpose of the amendment process is for the Board to make changes to the Approved budget. All budget amendments must be presented and explained to the Board; please prepare department amendments for clear and simple presentation.							
10% Rule	The sum of all departments' amendments approved by the Board cannot increase a fund by more than ten percent (10%) from the Approved budget. Changes that increase a fund by more than 10% must be implemented via a supplemental budget after the Board adopts the budget (page 81).							
Amendment Types	The County uses six types of budget amendments. In the amendment document, use the "Document" side menu to navigate to the "Program Offer Amendment" screen. Select the type from the dropdown options.							
	File Document Budget Reports Tools Help							
	Document Amend-Lib-03-18 - Increase ebook General Amend-Lib-03-18 - Increase ebook Main Document Stage: Department							
	Documents Notes Program Offer Amendment							
	Budget Amendment Type							
	General Description (Dept Use)							
Board	Members of the Board can sponsor an amendment to a department's budget up until the final vote to adopt the budget. In practice, Board							
Amendments	members work with departments to propose changes. Departments are responsible for entering the technical detail for a Board Amendment.							

Program Amendments	Program amendments make a programmatic or policy-driven change. For example:
Amenuments	 Changing a service delivery model from in-house to contracted services.
	 Adding a new school-based health center due to increased grant funds.
	Program amendments also require a supplemental staff report supporting the requested change (contact the Budget Office for details).
Technical Amendments	Technical amendments make adjustments between cost object codes that do not change the bottom line in a department, fund, or staffing levels. For example, adjusting materials and services between a department's divisions in the same fund.
	The Budget Office approves all technical amendments. Because the Board has limited time to review amendments, departments should consider using an internal budget modification after budget adoption in lieu of technical amendments whenever possible.
Staffing Amendments	Staffing amendments are technical amendments that only affect positions and reflect no bottom-line changes in a department's FTE count at the 4- digit fund level. In general, there are two groups of staffing amendments:
	 The countywide staffing amendment implementing reclassifications already approved by the Board between budget proposal and adoption; and
	 Department staffing amendments detailing changes to positions not yet approved by the Board.
	In the amendment description, indicate the date the position change was approved by the Board. The Budget Office will determine if the amendment is part of the overall county staffing amendment or a department staffing amendment.
	The Budget Office uses the following criteria/timelines to evaluate staffing amendment requests:
	 February 10th – May 5th Board approvals can be included in the Overall Staffing Amendment.
	 May 6th – June 30th Board approvals will be included as a department staffing amendment.

	 Post June 30th – Reclassifications with no scheduled Board approval need to be approved by the Board through the regular budget modification process.
Revenue Amendments	Revenue amendments recognize revenues not included in the Approved budget. For example:
Amenuments	 A grant awarded in April, after the department's program offers were submitted, that does not equate to a programmatic change or increase an overall county fund by more than 10%.
	 Beginning working capital in excess of the amount in the department's submitted budget that does not equate to a programmatic change or increase an overall County fund by more than 10%.
Carryover Amendments	Carryover is a one-time-only re-appropriation in the new year of an expenditure authorized in the prior year. Carryover amendments are limited to the General Fund. The department's current year ending balance (unspent appropriation) must cover the purchase in the new year.
	Carryover is ONLY accepted for items purchased but not received by June 30th. Provide your budget analyst with the SAP Purchase Order number.
Budget	Budget amendment documents are similar to program offer and budget adjustment documents ⁹ :
Amendment Documents Overview	 Same structure. Same technical process to add/change/delete revenues, expenditures and positions. Same workflow as budget amendment documents (page 61).
	Budget Amendment Workflow:
Amendment Dept. Sandbox Promote	Dept. Submit Office Review Pending Adoption Adopted
•	

⁹ Budget adjustments, budget amendments, and budget modifications are often referred to as related documents.

Organizing Budget Amendments – You can use budget amendments to change multiple program offers or address a single policy issue. Each amendment document should correspond with the amendment being proposed to the Board. A single amendment document should not address multiple policy or programmatic changes across a variety of programs.

Preparing Budget Amendment Documents

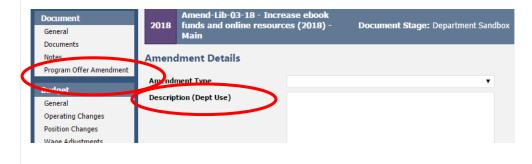
General Information This section provides instructions for assembling budget amendment documents in Questica. Headings in the sidebar correspond to sections in Questica. These sections are nearly identical to program offers, with some minor changes. For information on how to find a document in Questica, refer to page 17. Budget amendment training documents are located at https://multco.us/file/33932/download.

In this section, users edit the document name. For a description of the remaining fields, please see page 19.

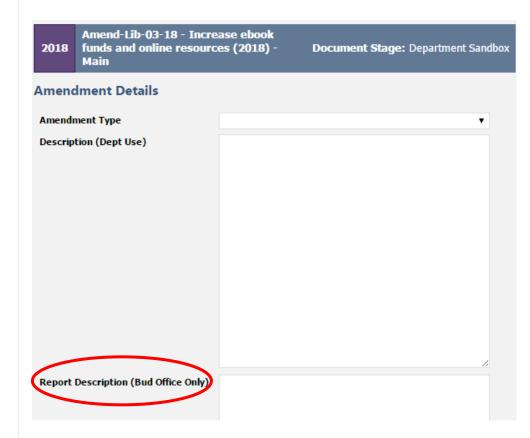
Document	2018	Amend-Lib-03-18 - Increase ebook funds and online resources (2018) - Main							
General									
Documents	Docum	Document Information							
Notes	Deserves	ent Name (PO Name, Amend Name, etc.)							
Program Offer Amendment	Docume	ent Name (PO Name, Amend Name, etc.)	Increase ebook funds and online resources						
-	Docume	ent Number	Amend-Lib-03-18						
Budget	Departr	nent	1000 Newdowertreetel All Other						
General	Departi	nent	1000 - Nondepartmental - All Other						
Operating Changes	Docume	ent Type	Amendment						
Position Changes									

Budget amendments use the following numbering convention: Amend-Department Abbreviation-Series Number-Fiscal Year, e.g. Amend-NOND-01-17.

Program Offer Amendment Section **Description (Dept Use):** Use this field to describe the changes that will happen if the amendment is adopted. Begin the description with two or three executive-summary-style sentences (who, what, why, and how). The Budget Office will use your description when preparing the amendment for Board review.



Report Description (Bud Office Only): The Budget Office will use the department description as a basis for the Report Description (Bud Office Only) field that will be presented to the Board for review during the amendment work session.



Expenditures and Revenues

Expenditures and revenues are entered in the operating changes grid, identical to the process used for budget adjustments (page 39).


From a technical perspective, budget amendments work like budget modifications. All expenditures and revenues are balanced at the fund level and include changes to indirect and internal services. Please consult with the Budget Office if a document is purposefully unbalanced.

Examples of common changes executed through budget amendments:

• Changing a Cost Object/Cost Element – move budgets from one cost object or cost element to another. Amendments are only for policy impacts, not to fix technical errors. You can remedy technical errors after adoption with an internal budget modification.

	 Increase or Decrease Revenues/Expenditures in Other Funds – similar process to adding a grant during the year, you can increase or decrease revenues and corresponding expenditures. Increase or Decrease General Fund Expenditures – similar to contingency requests, balancing this transaction requires a corresponding offset to expenditures in the General Fund Contingency cost element (60470).
Adding Indirect, Risk Fund, and Internal Services	Like budget adjustments and modifications, budget amendments can affect indirect, the Risk Fund, or Internal Services, requiring corresponding expenditures and revenues to be included in the transaction. The Budget Office will provide a "cheat sheet" for the service area, program offer number, and cost center data needed to enter transactions for indirect and risk funds ("FY 2018 Cheat Sheet Related Documents"). This will be available at <u>multco.us/budget/training-materials</u> under the Chair's Proposed Phase section after the budgets have been submitted.
Contracted Services	Budget amendments that include cost elements 60150, 60155, 60160 and 60170 <u>require</u> information in the columns titled Vendor#–Vendor Name and Description. For more information, see page 42.
Position Allocations	Using the same process as for budget adjustments, allocate positions to program offers in the position changes grid of budget amendment documents. Positions can be removed, added, or updated from the Department Submitted budget. For more information see page 70.
Editing Narrative and Performance Measures	All narrative changes resulting from budget amendments are done directly in program offers. To edit narratives and performance measures, departments request that their budget analyst promote the offer to the Dept. Edit Adopted stage. The Department Edit Adopted stage <u>ONLY</u> allows a user to make edits to narratives and performance measures. Changes to expenditures, revenues, or positions will be done in a budget amendment document.
Program Offer	Proposed Approved Pending Adoption Dept. Edit Adopted Adopted Adopted Adopted Adopted

Adding a New Program Offer



Adding a Program Offer that was Created but Never Submitted

Some changes, such as the addition of a new program, may require a new program offer. The process to add a new program offer in the Adopted phase is as follows:

- 1. Departments request a new program offer through the Budget Office.
- 2. Budget Office creates a program offer document (that will begin in the Dept Edit Adopted stage) and a budget amendment document (that begins in Dept Sandbox).
- 3. Department adds *only* the narrative and performance measures to the program offer document.
- 4. Department adds expenditures, revenues, and positions in the budget amendment document.

Department promotes both documents to Budget Office Edit Adopted or Budget Office Review stage where Questica combines the narrative and budget in the program offer report.

In some instances, departments create a program offer but do not promote it as part of their Submitted budget. The process to promote the program offer from the Sandbox to the Budget Office Review stage is as follows:

- 1. Department notifies the Budget Office that it will be adding the program offer to the Adopted budget.
- 2. Budget Office creates a budget amendment that corresponds to the program offer.
- 3. If present, departments move expenditures, revenues, and positions from the original program offer document to the budget amendment document.
- 4. Budget Office verifies there are no expenditures, revenues, or position allocations and promotes the program offer document to the Department Edit Adopted stage.
- 5. Departments make any necessary narrative changes in the program offer document.
- 6. When finished, the department promotes the program offer document from Department Edit Adopted to Budget Office Edit Adopted and the budget amendment to Budget Office Review.

Remove a Program Offer

Amendment Reporting If a program offer is not included in the Adopted budget, the program will stay in the Approved stage. **There is no need to delete the program offer.**

Budget Amendment Detail Report The report generates three pages:

- Page 1 is a summary of the general information and description.
- Page 2 provides the expenditure/revenue changes.
- Page 3 is a list of the position changes.

To see the detail of the budget amendment, go to the top tool bar in the amendment document and select Reports \rightarrow "Amendment Detail Report – Contextual".



Viewing Amendment changes with the Program Offer Report

When a budget amendment document and a program offer document are in the same stage, Questica takes all the information in the program offer document, any changes from a budget adjustment document, along with any changes in the budget amendment document, and combines all the information together into the Program Offer Report.



Include Department Submit Parameter **Include "Department Submit" Parameter to Review Amendment Impact** This parameter pulls in any related documents that are in the department submit stage when the parameter is set to "True" to accurately reflect the impact of an amendment. If this parameter is not selected, the reports will only display documents in the current stage, that is, only the original program offer.

To use the "Include Department Submit" parameter override:

- 1. Promote the budget amendment to Department Submit stage.
- 2. Open the program offer document. From the top menu select Reports -> Program Offer Report Contextual.
- 3. When asked whether to "Include Department Submit" select "True." This will combine information from the budget amendment document with the program offer document.

Other Related Reports

Budget Amendment List Report

This report provides a list and summary of all the department's budget amendments entered in Questica. This report is the basis for the report presented to the Board during the adoption process and is primarily used by the Budget Office.

Expenditure Revenue Detail for Excel - Current State and Position Allocations by Program Offer for Excel - Current State Both of these reports contain the line item detail for all amendment

documents that correspond to the selected program offer stage. These reports allow you to see the detail of the Adopted budget once all documents are in the Adopted stage or later stages. Again, departments can use the 'Include Department' submit parameter to override the stage logic and include related documents in the Department Submit stage.

Section 6 Changes after Adoption: Budget Modifications

Changes after Adoption – Budget Modifications

Formal Budget Modifications (Budmods)

Formal budget modifications (budmods) change appropriations at the department fund level and need Board approval. This includes:

- Transfers between funds.
- Transfers from contingency.
- Changes in revenues, appropriations, and FTE.
- Position reclassifications.

Budget modifications are presented to and approved by the Board of County Commissioners. See Multnomah County Administrative Procedures, BCC-1, Board Agenda Submissions and Process at <u>commons.multco.us/administrative-procedures-and-executive-</u> <u>rules/multnomah-county-administrative-procedures</u> for more information.

The Budget Office requires three days to review and approve an item before submitting it to the Board Clerk. The Budget Office submits an electronic copy of the agenda packet to the Board Clerk and the Chair's Office by noon on Wednesday at least two weeks prior to the requested Board meeting, except for elected officials and staff, who are required to submit the agenda package one week prior to the requested Board meeting. Contact the Budget Office for more information.

The Board Clerk will not place an item on the final agenda without prior approval by the Chair's Office.

Budmods stipulating a new revenue source, or a change of \$100,000 or greater in the existing revenue stream, must be accompanied by documentation from the revenue providing agency confirming the amount of revenue anticipated and the estimated date of receipt.

All budmods are done directly in Questica. Questica training materials are available at <u>multco.us/budget/training-materials</u> (see Revised Phase); Budget Modification documents follow the same general process for construction as adjustment and amendment documents(pages 61 and 70).

Departments are responsible for entering approved budmods in the CO/PS/HR modules of SAP within the financial period that they are approved by the Board. The Budget Office enters the budmods in the FM module of SAP.

Changes after Adoption – Budget Modifications

Internal	Internal Budget Modifications do not change the Adopted budget appropriation and do not:
Budget Modifications	 Increase or decrease total expenditures by fund, department, or FTE. Reclassify any budgeted positions.
	Internal budmods can be changes in cost elements (account codes), cost objects (cost centers and WBSs within the same fund), and between organizations within an appropriation unit. Internal budmods require approval from the Budget Office prior to making changes.
Contingency Requests	Contingency requests must be reviewed and approved by the Budget Office prior to submission for the Board agenda. Contingency requests must meet the required standards for a budmod. In addition, they must include a memo from the Budget Office addressing whether the request meets our Budget and Financial Policies regarding the appropriate use of contingency funds. A copy of the County's current Budget and Financial Policies is at <u>https://multco.us/budget/fy-2017-budget</u> .
Notices of Intent (NOI) to Apply for Grants	The Budget Office must review and approve Notices of Intent (NOI) to apply for grants prior to submission for the Board agenda. Requests for grant renewals may be permitted, but only if the renewal date falls within the NOI timeframe originally approved by the Board. Otherwise a new NOI must be submitted for Board approval.
	More information is available in Multnomah County Administrative Procedures, BCC-1, Board Agenda Submissions and Process at <u>commons.multco.us/administrative-procedures-and-executive-</u> <u>rules/multnomah-county-administrative-procedures</u> and at <u>commons.multco.us/document/224106/download</u> .
Supplemental Budget	A supplemental budget allows the County to make changes to the budget that are otherwise are not allowed by Oregon Budget Law. The most common changes include increases to a fund by more than 10%, adding non-grant revenues, or creating a new fund. A supplemental budget is an entire budget process in miniature, with public hearings and public notices.
	The Budget Office usually sponsors one supplemental budget during the fiscal year to appropriate excess beginning working capital and make other changes. Contact your central budget analyst for more information.

Appendix A¹⁰ Cost Element Definitions Expenditures & Revenues

¹⁰ The County does not budget in all available cost elements. For questions about budgeting in cost elements other than those identified, please contact the Budget Office.

Expenditures	The following cost elements are used to budget County expenditures.
Personnel Costs	Cost elements 60000, 60110, 60120, 60130, 60140, 60100, 60135, 60145 are all used to budget for personnel expenses. Since the County's largest expenditures and cost drivers are related to personnel, extra information has been included for these costs elements.
60000 Permanent	 This cost element accounts for employee base pay. Questica auto calculates the base pay for a position (current, new, or vacant) by doing the following: Bargaining Unit (Hourly) Employees: Multiplies the employee's base pay hourly rate by the total number of hours for the fiscal year. Total hours for full time are 2,080. If an employee is entitled to a step increase during the year, Questica determines how many work hours are paid at the beginning rate and how many work hours fall after the step increase. These figures added together equal the total base pay for that position.
	 Exempt Employees: Multiplies the employee's semi-monthly rate by 24. If an exempt employee is entitled to a merit increase, Questica applies it as of July 1st. Questica determines if an exempt employee is at the top of the range before determining whether to apply a merit increase. Limited Duration Employees: Permanent pay costs for limited duration employees should be budgeted in 60100 (Temporary Employees).
60110 Overtime	 This cost element accounts for employee payroll overtime payments. To determine how much overtime pay to budget, do the following: Evaluate the nature of the tasks that require overtime coverage and any other information that will justify the request. Estimate the amount you expect to need, and document your calculation. Calculate figures for Salary Related Expense and Insurance Benefits. Overtime pay for permanent employees includes the same Salary Related Expense and insurance. Budget these in 60130 and 60140. Overtime pay for temporary employees includes the same Salary Related Expense and Insurance components as for temporary employees. Budget these in 60135 and 60145. Find the appropriate rates by referring to the Salary Related Expense and Insurance rate tables on the following pages.

60120 Premium	This cost element accounts for premium pay employees receive in addition to base pay because of the type of work or hours of work involved. These categories include shift differentials, incentive pay, trainer pay, lock-up premiums, hazardous or obnoxious work, or lead work. Analysis includes:
	 Evaluating the need for this kind of pay. Computing the amount, and document your calculation. The base pay is allocated to cost element 60000 (Permanent). Only the amount in addition to the employee's regular rate is charged to Premium. Lead workers are no longer in a separate classification – you may list them here and budget for the premium pay. Some categories of work are compensated by a flat rate of premium pay. Estimate the total hours of work and multiply by the premium rate. Other categories receive a premium based on a percentage of base pay. In these, cases you will need to determine how many hours will be paid the premium and then multiply by the appropriate percentage.
Don't forget to calculate salary related and insurance benefits for premium	Note: When recording lead pay under 60120 (Premium), remember to calculate figures for Salary Related Expense and Insurance Benefits based on this amount. Premium pay for permanent employees includes the same Salary Related Expense and Insurance components as for permanent pay excluding medical/dental insurance. Budget permanent related amounts in 60130 (Salary Related) and 60140 (Insurance).
	Premium pay for temporary employees includes the same fringe and insurance rates for temps. Budget associated amounts for temp in 60135 (Salary Related/Fringe) and 60145 (Insurance). Find the appropriate rates in the Salary Related Expense and Insurance rate tables.

Expenditures

60130 Salary Related Expenses	 This cost element accounts for permanent employee benefit costs, including PERS and FICA (Social Security) benefits, VEBA and the Tri-Met payroll tax. Questica auto calculates these costs, by doing the following: 1. Determines the employee's bargaining unit and pension category (uniformed or not), and 2. Chooses which of the five rates applies from the table below. Don't know which rates apply? Check the employee's labor agreement at multco.us/employee-labor-relations/labor-contracts. Does the employee get a VEBA? Add the percent (see below). 60110 (Overtime) and 60120 (Premium) pay salary related benefits for permanent positions are manually calculated and budgeted here. Calculating benefits for temporary or overtime pay or for limited duration and temporary positions see 60110.
--	--

Components of Salary Related Expenses (60130)

For All Departments

Non-Uniformed					Uniformed					
	PERS Bond TO				TOTAL		PERS Bond TOTAL			
	FICA *	PERS**	Surcharge	Tri-Met	60130 PCT	FICA *	PERS**	Surcharge	Tri-Met	60130 PCT
Regular' Employees	7.65%	24.01%	6.25%	0.75%	38.66%	7.65%	29.60%	6.25%	0.75%	44.25%
OPSRP Employees	7.65%	17.29%	6.25%	0.75%	31.94%	7.65%	22.06%	6.25%	0.75%	36.71%

* FICA on first \$127,200 of salary is 0.0765; and 0.0145 for wages over \$127,200.

**Includes both the Employer cost and the 6.00% pick-up.

Certain employee groups receive a VEBA; see chart below for the rate.

Salary Related Expenses (60130) - VEBA

Deputy Sheriffs	1.00%
Federation of Oregon Parole and Probation Officers	1.00%
Non-represented	1.00%
Electricians Local 48	3.00%
HVAC Engineers Local 701	3.00%
Physicians Local 88-4	1.00%

60140 Insurance Benefits

This cost element accounts for medical, dental, and other insurance coverage for FTE's. Questica auto calculates insurance expense by doing the following:

- 1. Chooses the appropriate rates (see table below).
- 2. Adds an amount for medical and dental insurance. The County uses an average rate. The rates are flat amounts are:
 - **\$15,600** for full-time employees
 - \$11,700 for Local 88 three-quarter time employees
 - **\$8,904** for half-time employees.

Component Pieces of Insurance Benefits (60140) Rates

					Health/			
	Worker's	County			Benefits	Retiree	LTD/	Total 60140
	Comp	Attorney	Liability	Unemployment	Admin*	Medical	STD/ Life	RATE
NOND**	0.75%	1.40%	0.35%	0.25%	1.10%	2.00%	0.75%	6.60%
DA	0.75%	1.40%	0.35%	0.25%	1.10%	2.00%	0.75%	6.60%
DCHS	0.75%	1.40%	0.35%	0.25%	1.10%	2.00%	0.75%	6.60%
Health	0.75%	1.40%	0.85%	0.25%	1.10%	2.00%	0.75%	7.10%
DCJ	1.25%	1.40%	0.35%	0.25%	1.10%	2.00%	0.75%	7.10%
MCSO	1.75%	1.40%	2.10%	0.25%	1.10%	2.00%	0.75%	9.35%
DCM	0.75%	1.40%	0.85%	0.25%	1.10%	2.00%	0.75%	7.10%
DCA	0.75%	1.40%	0.85%	0.25%	1.10%	2.00%	0.75%	7.10%
Library	0.75%	1.40%	0.35%	0.25%	1.10%	2.00%	0.75%	6.60%
DCS	1.25%	1.40%	0.60%	0.25%	1.10%	2.00%	0.75%	7.35%

* Includes Countywide bus pass benefit cost.

** Includes Chair's Office, Commissioner Offices, Joint Office, Auditor, Attorney, CIC, & TSCC

Notes:

- Overtime and Premium pay insurance benefits for permanent positions are *manually* calculated and budgeted here.
- As per the Prosecuting Attorneys contract, prosecuting attorneys have an additional 0.55% modifier for 60140 included in Questica's calculations that is not included in the table above.

60100

Temporary and Limited Duration Employees This cost element is used to account for the cost of temporary AND limited duration employees. These positions are **not** auto calculated by Questica and must be manually budgeted in Questica. To estimate the amount to budget for temporary employees, do the following:

- 1. Document what you anticipate temporary employees will do (the nature of the work, or the project they will be working on).
- 2. **Document how you determined your budget.** Document your rationale if you base your budget figures on historical/projected usage rather than actual position-by-position calculations.
- 3. Calculate salary related expenses and insurance amounts for the temporary employees, and record them in 60135 and 60145.

Insurance rates for temporary employees include workers' comp, liability and unemployment. *See the <u>Personnel Rules</u> for more information.*

Notes:

- Temporary employees working at least 600 hours per year will begin receiving retirement benefits after a six-month waiting period. If temps work less than this they are not entitled to retirement benefits.
- If a temporary employee works for another PERS employer, and the combined hours reach 600 hours per year, then both employers pay retirement benefits. If the employee is already in the PERS system, their retirement benefits begin immediately.

IMPORTANT \$15 Hour Minimum Wage: – the Chair and the Board of County Commissioners agreed to a \$15 an hour minimum wage.

60135 Non-Base Fringe

This cost element accounts for fringe costs for temporary AND limited duration employees. *Use 60135 to budget fringe costs for lead, premium or overtime pay for temporary or limited duration employees.*

Salary Related Expense rates for temporary employees include FICA and Tri-Met payroll tax (and retirement if applicable).

FOR TEMPS: Components of Salary Related Expenses (60135)

For All Departments

			TOTAL
	FICA *	Tri-Met	60135 PCT
All Employees	7.65%	0.75%	8.40 %

* FICA on first \$127,200 of salary is 0.0765; and 0.0145 for wages over \$127,200.

60145 Non-Base Insurance

This cost element accounts for insurance costs for temporary AND limited duration employees. *Use 60145 to budget insurance costs for lead, premium or overtime pay for temporary or limited duration employees.*

Insurance rates for temporary employees include workers' comp, liability and unemployment (see table next page). Personnel Rules are found <u>here</u> for more information.

FOR TEMPS: Component Pieces of Insurance Benefits (60145) Rates

	Worker's			60145 Rate for
	Comp	Liability*	Unemployment	Temps
NOND**	0.75%	0.35%	0.25%	1.35%
DA	0.75%	0.35%	0.25%	1.35%
DCHS	0.75%	0.35%	0.25%	1.35%
Health	0.75%	0.85%	0.25%	1.85%
DCJ	1.25%	0.35%	0.25%	1.85%
MCSO	1.75%	2.10%	0.25%	4.10%
DCM	0.75%	0.85%	0.25%	1.85%
DCA	0.75%	0.85%	0.25%	1.85%
Library	0.75%	0.35%	0.25%	1.35%
DCS	1.25%	0.60%	0.25%	2.10%

Rates Rounded Up for Configuration in SAP

* Liability rate does not include County Attorney

** Includes Chair's Office, Commissioner Offices, Joint Office, Auditor, Attorney, CIC, and TSCC

Direct Materials & Services	The following cost elements are used for the non-personnel items departments' need: contracts, supplies, etc. Please read definitions carefully, as they may change slightly from year to year.
60150 County Match & Revenue Sharing	These are payments from funds the County is either required to make or has elected to obligate in support other jurisdictions or organization programs. For example, the County's share of budgets for "City-County Organizations", such as the County's support for Regional Arts & Culture Council activities.
	Questica details these payments in the Contracted Services report. Include details about who is providing the match and ratios in the Description column (page 42).
60155 Direct Client Assistance	Use this cost element for services or materials purchased by the County on behalf of clients within a County program. Expenses budgeted in this cost element meet the new Federal definition (Uniform Administrative Guidance, 2 CFR, Chapters I and II, Part 200, et al) (see <u>omni-circular</u>) of a contractor relationship rather than a sub-recipient relationship. The intent of this cost element is to consolidate non-sub recipient client services into one account for reporting purposes. This cost element also separates client expenses from County operational expenses. Examples include: rent assistance, food, bus passes, clothing, and
	prescriptions. Note : If a gift card is a stipend or incentive, budget under supplies.
	Questica details these payments in the Contracted Services report (page 42).
60160 Pass-Through & Program Support	These are funds passed through to other agencies, via a contract or grant. Expenses are for services and programs that meet the Uniform Administrative Guidance, 2 CFR, Chapters I and II, Part 200, et al, Federal definition of a sub-recipient, regardless of funding source (see <u>omni- circular</u>). The County is responsible for ensuring the funds under the contract, grant, or program are being spent as intended by the County and the funder. Most human service contracts are budgeted in this cost element. This cost element, along with 60155 (Direct Client Assistance), separates client

expenses from County operational expenses. Payments budgeted here may be subject to fiscal monitoring by Central Fiscal Compliance.

Sub-recipient payments should include the vendor name, contract number, and CFDA number for Fiscal Compliance monitoring.

Questica details these payments in the Contracted Services report (page 42).

Professional Services are services provided to the County by non-County employees and/or companies. Budgets can be for almost any service, and vary widely.

Notes:

- All costs associated with any type of repair or maintenance, including equipment maintenance contracts, are budgeted under cost element 60220 (Repairs & Maintenance). See 60220 description for list.
- Food service contracts are budgeted under cost element 60250 (Food).
- Contracts with human service providers are typically budgeted for in cost element 60160 (Pass-through & Program Support).
- Advertising services are budgeted here.
- Costs associated with insurance claims paid are budgeted in 60330 (Claim Paid).
- Gift cards purchased on contract or PO are budgeted in the appropriate operational supplies cost element, i.e. 60240 (Supplies).
- Costs associated with in-house training are budgeted in 60260 (Travel & Training).

Include a description of the type of service you propose to purchase and the anticipated dollar amount by type of service in Questica. These details will appear in the "Contracted Services" report (page 42).

NEW! Department General Fund allocations include a COLA assumption for contracted services. For consistency across the County, departments should pass this amount onto contractors as applicable. However, the County is ultimately buying services, and the cost of those services may increase at a faster or slower rate than the COLA. When departments plan increases, they should focus on paying a fair price for services and understanding what the County is buying. Lastly, the COLA is only an estimate for budgeting purposes. The final COLA given to contractors may need to be adjusted based on the actual CPI/COLA.

Page 90

60170 Professional Services

60180 Printing	This cost element is for all printing, photocopying, binding, graphics, and photography services provided by the County's printing contractor and other external vendors. This cost element includes leased or rented copier machines.
	Note: Toner and paper for copy machines is budgeted for in cost element 60240 (Supplies), unless specifically covered in a copier contract.
60190 Utilities	Use this cost element to budget costs for electricity, water, natural gas, fuel, oil, and waste removal not paid by Facilities Management. Facilities Management will pass through the cost of most utilities and will provide estimates for budgeting these costs along with the Facilities charges for each building. Contact <u>dca.budget@multco.us</u> with questions about utilities estimates.
	Note: Utilities paid for on behalf of others, for example by issuing utility vouchers for program clients, are budgeted in 60155 (Direct Client Assistance).
60200 Communi- cations	Use this cost element to budget expenses for moving/adding/changing telephone services, videoconferencing stations, internet service (purchased outside the County network) and employee reimbursement for personal mobile phone usage. These discretionary items are billed directly to departments. Contact the department Telecom Liaison or IT Help Desk to obtain equipment lists, prior year long distance bills, and moves/adds/changes estimates to use for budgeting purposes.
	All charges for mobile devices (cell phones, smart phones, tablets, pagers and iPads) data plan costs, and long distance charges are budgeted for in cost element 60370 (Telecom) except for reimbursements to employees, the Sheriff's Office, and District Attorney's Office.
	Note: Budget for most costs for telecommunications, including desktop telephones, fax services, alarm and elevator circuits, credit card terminals, videoconferencing, and long distance charges in cost element 60370 (Telecom).

60210 Rentals	 Use this cost element to budget rental/lease of space, booth or equipment from companies or individuals outside the County. Rentals with no sponsorship element should be budgeted here. Notes: Budget leased or rented copying equipment in 60180 (Printing). Budget equipment lease to purchase agreements as a purchase in 60550 (Capital Equipment). Notify Mark Campbell, CFO, Finance & Risk Management Division, ext. 86229 if the department plans to enter into any lease/purchase agreements. Under Federal Law, the County could be subject to IRS penalties if the total County debt issues, lease/purchase agreements, loans,
60220 Repairs and Maintenance	 long-term contract etc., is not correctly anticipated and budgeted. Use this cost element to budget for maintenance and repairs, landscaping, janitorial services, and recycling. Budget for repairs with no pre-existing maintenance agreement and for maintenance contracts or service agreements with contractors outside the County. Repairs may be to buildings, furnishings, machinery, or equipment and are not capital in nature (costs are not capitalized). Notes: Expenditures that will lead to the creation of capital equipment, rather than routine repairs, should be budgeted for in 60550 (Capital Equipment). Software maintenance should be budgeted for in 60290 (Software, Subscription Computing, & Maintenance).
60230 Postage	Use this cost element to budget an estimate for Facilities and Electronics Service Requests. Service requests are charged back to your department in the "95430" settlement (secondary) cost element. For help with budgeting email <u>dca.budget@multco.us</u> . For a detailed list of your department's service request expense history, go to the Commons to find <u>service request</u> <u>reports</u> . Use this cost element to budget for mail, shipping, postage, stamps or related costs, parcel post, express mail, UPS, and FedEx. Use this cost element to budget for costs associated with shipping and mailing, such as folding pamphlets or stuffing envelopes.
	 Note: Budget Mail & Distribution internal service charges to cost element 60460 (Distribution & Records). Budget post office box rentals to cost element 60210 (Rentals).

60240 Supplies	Use this cost element for all supplies whose original unit cost is less than \$5,000, including such items as office supplies, janitorial supplies, operating supplies, minor equipment and tools, clothing and uniforms, repair and maintenance supplies, and computer equipment not capital. Food for County business meetings is budgeted here. Budget for client food in 60155 (Direct Client Assistance). The maximum cost per single item is \$5,000. Items that cost \$5,000 or more are capital; budget those under cost element 60550 (Capital Equipment).
	Sponsorships are budgeted under supplies. Sponsorships are defined as an activity or event which has a specific and relevant benefit to the County, such as the purchase of a banquet seat or table at an awards or educational event/conference which promotes the objectives and mission of Multnomah County and/or the community we serve. Sponsorships offer corporate support which directly benefit the County with a positive and desirable image aligning our services with the needs of the community. Only County General Funds, rather than grant funding, should be used for sponsorship expenditures.
	For additional information on sponsorships, see <u>https://commons.multco.us/accounts-payable/document/sponsorships-</u> <u>quick-fact-sheet/download</u> .
60245 Library Books & Materials	This cost element is normally used only by the Library. This cost element includes library books, periodicals, videos, tapes, microfiche, microfilm, CD-ROMS, and other copyrighted materials used to provide library and/or information services.
60246 Medical and Dental Supplies	This cost element is normally used only for patient treatment. Medical and dental supplies are limited to supplies related to or used for patient treatment or animal services. Examples include needles, syringes, cotton balls, bandages, tape, thermometer covers, gloves, normal saline, suture kits, Q-tips, etc. This category also includes durable items with unit costs of less than \$5,000, such as electronic thermometers, blood pressure cuffs, and stethoscopes. Durable items that cost \$5,000 or more per item (such as a dentist chair) are capital and are budgeted under cost element 60550, Equipment.
	Note: Drugs and vaccines (including Depo-Provera, topical antibiotics, lidocaine, etc.) are budgeted under 60310 (Pharmaceuticals). Multco Marketplace purchases for medical/dental suppliers default to 60246.

60250 Food	Use this cost element to budget for food services purchased in bulk or provided by contract for County clients to sustain program operations—for example, for inmates in County detention facilities. This cost element is also used for food purchased for animal services' needs.
	 Notes: Budget food or catering supplied for County business meetings or hearings in cost element 60240 (Supplies). Budget food purchased for individual client assistance in 60155 (Direct Client Assistance). Budget per diem expenses for Travel & Training in cost element 60260 (Education & Training).
60260 Travel & Training	Use this cost element to budget for expenses including registration and attendance at professional or trade conferences and conventions, tuition and fees, course materials, out-of-town travel, per diem, lodging, contracts for in-house training services, etc. Actual activity in this cost element must be accompanied by a travel and training form as required by Administrative Procedure FIN-2 (<u>https://commons.multco.us/accounts-payable/document/fin-2-travel-and-training-expenses/download</u>). Reimbursements from employees for personal travel, or if an overpayment is made by the County to the traveler or a travel-related vendor, the reimbursement should be posted as an offset to the original travel and training cost element 60260, providing the reimbursement is received and recorded in the same fiscal year as the original expense. If it is a reimbursement for a prior year travel and training expense, please contact GL Help.
60270 Local Travel and Mileage	 or not, are budgeted in cost element 60340 (Dues and Subscriptions). Use this cost element to budget for travel, parking, and mileage (not overnight) within the greater metropolitan area, including Salem. For additional information, see Administrative Procedure FIN-2 https://commons.multco.us/accounts-payable/document/fin-2-travel-and-training-expenses/download. All bargaining units now use the Federal mileage reimbursement rate (https://www.irs.gov/tax-professionals/standard-mileage-rates/), which is \$0.54 per mile beginning January 1, 2016. Accounts Payable will notify departments if the IRS announces a change to this rate.

Expenditures

Note: County programs providing bus/train tickets to specific clients should budget these costs in cost element 60155 (Direct Client Assistance).

Use this cost element for liability insurance, fire insurance, employee bonding, and other non-personnel insurance.

Notes:

- Personnel insurance is included in cost elements 60140 and 60145 Insurance Benefits.
- The County is self-insured. Before entering into an external insurance obligation in the areas of liability and property insurance, contact Mark Campbell, CFO, Finance & Risk Management division, ext. 86229.

This cost element is used to record the costs for all of the following:

- Software, which includes, but is not limited to, licenses (right to use), commercially available software, downloaded software/application files, and software on physical media.
- Subscription-based computing services/hosted data processing where the County does not own or possess an asset but instead had an agreement to rent or lease a product or service for a period of time. This includes cloud-based services.
- Maintenance, which includes technical support, upgrades, and other benefits included with maintenance payments.

Notes:

- Data processing service performed under contract with non-County organizations are budgeted in 60170 (Professional Services).
- Departments should notify IT of any purchase needs applicable to this cost element.
- Budget costs for information technology services provided by the County Information Technology division in cost element 60380 (Data Processing Services).

Use this cost element for all pharmaceuticals, drugs, and vaccines purchased by the County or from external sources. Includes drugs and vaccines for animal services.

Note: Budget supplies used to administer drugs (syringes, needles, etc.) under cost element 60246 (Medical & Dental Supplies).

60290 Software, Subscription

60280

Insurance

Computing, & Maintenance

60310

Pharmaceuticals

60330 Claims Paid	This cost element is used only by Risk Management. The cost element is used to budget payment of insurance claims, whether coverage is by policy or through self-insurance. Areas of insurance include, but are not limited to: property, general liability, unemployment and workers' compensation insurance. It is also used to budget for anticipated "money judgments" attained against Multnomah County by outside private or business parties through the court system.
60340 Dues and Subscriptions	Use this cost element to budget dues for memberships in associations, societies, or other organizations; as well as for subscriptions for newspapers, trade journals, magazines or newsletters, and electronic subscriptions. Also used for professional licenses (e.g. medical staff).
	 Notes: Memberships must not only be in the name of the employee, but should also be in the name of the County. The exception to this rule is where a membership is a requirement of employment and payment of the yearly dues has approval of the Board. (Example – Bar Association dues for attorneys.) Subscriptions should be delivered to a County address. Consult with IT for all Software As A Service (SAAS) costs.
60470	This cost element is normally only used by the Budget Office.
Contingency Please consult your budget analyst for advice on how to budget for contingency in an operating fund that is shared by two or more departments.	A general contingency may be included in any operating fund. Per ORS 294.388, contingency is budgeted as a separate line item within an operating fund. It should be kept separate from departmental expenditures and it is considered an intrafund transfer because the Board must approve a budget modification authorizing a transfer from the Contingency line item. Per Oregon Budget Law, transfers from Contingency are limited to 15% of total appropriations authorized for the fund, so take great care estimating budgets for this line item. Since the contingency is considered a "fund level" expenditure, any amount budgeted in this line item should be included in the overall County cost center (950000xxxx) for that fund. The contingency estimate must be reasonable and based on previous experience. Do not choose contingency instead of anticipated or necessary expenditure estimates.

60480	This cost element is normally only used by the Budget Office.
Unappropriat- ed Balance	Only use this cost element to account for proceeds that are expected to be held in reserve for future purposes. It is not an appropriation and cannot be authorized for expenditure during the year except under extreme circumstances. An example of where Unappropriated Balance should be budgeted is the General Fund reserve, which was established to move the County toward its 10% reserve target.
60490 Principal	Only budget Unappropriated Balance in the General Fund and the County's bond repayment funds. Other dedicated funds may budget an Unappropriated Balance in lieu of an operating Contingency. The Fleet Management Fund is an example of an acceptable use – proceeds are used to fund future year purchases for vehicle replacement. This cost element is for principal payments on long-term debt, such as General Obligation bonds, Revenue bonds, Full Faith and Credit Obligations or Certificates of Participation. The Finance division determines amounts budgeted here. List and explain all interest payments and schedules of loans and bonds. Do not confuse this cost element with internal service reimbursement debt payments to the Capital Debt Retirement Fund (60450) in the Internal Service section.
60500 Interest	This cost element is primarily for, but not limited to, interest payments on long-term debt, such as General Obligation bonds, Revenue bonds, Full Faith and Credit Obligations or Certificates of Participation. The amounts budgeted here are determined by the Finance division. List and explain all interest payments and schedules of loans and Bonds. Do not confuse this cost element with internal service reimbursement debt payments to the Capital Debt Retirement Fund (60450).
60550 Capital Equipment	Use this cost element to budget for the purchase of capital items that cost \$5,000 or more per item (or when multiple components < \$5,000 combine to create one item) and that have an expected useful life of more than one fiscal year. Examples include vehicles, servers, copiers, road equipment and various other types of equipment used by the County. Detailed information related to Capital Assets, thresholds, and purchases is available in <u>Administrative Procedure FIN-10.</u>

Expenditures

Internal Service Reimbursements & Cash Transfers Use internal service reimbursement cost elements to budget the costs of services provided by other County organizations. Internal service allocations are at https://multco.us/budget/fy-2018-county-assets-cost-allocations . Additionally, information about the Indirect Cost Allocation Plan can be found at multco.us/finance/cost-allocation-plans.

The following table is a quick look up for commonly asked questions about where to budget for certain internal services. *The table does not include all services.* Please refer to the cost element description for the full detail.

Internal Service Area	Cost Element
County Issued Cell Phones, iPads, etc*	60370
Desktop Phones	60370
Long Distance	60370
Internet Service (outside County network)	60220
Videoconferencing Stations	60220
Employee Cell Phones (Reimbursed)	60220
PC/Software Maintenance/Replacement	60380
Network/Data Center Services	60380
Data Processing Contracts w/Non County Vendors	60170
New Software Purchases	60290
Service Requests for Facilities	60220
Enhanced Services for Facilities	60430

*MCSO and DA budget for mobile devices in cost element 60200

60350 Indirect: Central Admin

Rates and additional information can be found at <u>multco.us/finance/cost-allocation-plans</u> contact Heather Drake in General Ledger (ext. 87972).

IMPORTANT: The County only charges indirect rates on personnel related expenditures (page 12).

Indirect revenue generated by the Central Indirect rate is recorded to the General Fund and is budgeted by the Budget Office in Cost Element 50310 (Internal Service Reimbursements). The indirect revenue covers some costs for central services such as General Ledger, Treasury, CFO, Budget, Human Resources, Purchasing, Payroll, AP, and the Auditor's Office.

60355 Indirect: Departmental Admin	 Use this cost element to budget that portion of Department administrative support costs. Rates and additional information can be found at <u>multco.us/finance/cost-allocation-plans.</u> For questions, contact Heather Drake in General Ledger (ext. 87972). IMPORTANT: The County only charges indirect rates on personnel related expenditures (page 12). The revenue generated by the departmental indirect rate is budgeted in the department's General Fund and helps to cover costs for departmental administration and support functions. Budget the indirect revenue in the
	General Fund in 50370 (Departmental Indirect Revenue).
60360 Administrative Hub	This cost element is only used to budget for the Administrative Hub in the Department of County Assets. The Administrative Hub provides human resources, contracting and procurement, financial planning and other administrative services to DCA, and Nondepartmental offices and agencies. The cost of administering these services for the internal service providers is recovered through internal service rates.
	Questions? Email <u>dca.budget@multco.us</u> .
60370 Telecom	This cost element accounts for County-supplied telecommunications services, including desktop telephones, long distance charges, fax services, alarm and elevator circuits, and credit card terminals. Included are costs for County-issued mobile devices (cell phones, smart phones, pagers, air cards, tablets, and iPads) and associated data plans.
	Note: The Sheriff's Office and District Attorney's Office budget for these costs in cost element 60200, Communications.
	Costs for moves/adds/changes, videoconferencing stations, internet service (purchased outside the County network) and employee reimbursement for personal mobile phone usage are budgeted in 60200 (Communications). For questions about this cost element email <u>dca.budget@multco.us</u> .
60380 Data Processing	This cost element accounts for all data processing or information technology services provided by the County's Information Technology division. Services include desktop and laptop computers, services, storage and related data center services, network circuits, Help Desk and network security services, SAP support, and both department-specific and enterprise-wide application development.

	 Notes on data processing: Budget software purchases or maintenance in 60290 (Software, Licenses & Maintenance). Budget telecommunications related services in 60370 (Network/Telecom).
60410 Fleet Services	This cost element accounts for the purchase, maintenance, and use of all County vehicles. First-time vehicle users should contact Garret Vanderzanden at ext.83424 to receive an estimate for budgetary use. Agencies that anticipate the purchase of vehicles should contact Fleet, and budget the purchase here.
60430 Facilities & Property Management	This cost element accounts for charges to all programs (including all grants that require space allocations) by Facilities Management for routine building costs, including space, utilities, maintenance, lease payments, and debt service. If your program will require more/less/new space, work with Facilities Management to budget total costs.
	 Notes: Enhanced services are also included here, and will be charged to the department in cost element 95430-Settle Service Requests. Electronic radios and other small electronic equipment in facilities and vehicles formerly charged to 60420 are budgeted here. NEW! Shredding services are now an enhanced service. Please budget for them as you would other enhanced services.
	Tip: If useful for department tracking purposes, consider budgeting enhanced services in Questica in a separate line with a description of "Enhanced Services".
	Do not budget Facilities service requests in this cost element. Service requests are charged back to the department in the "95430" settlement (secondary) cost element. Service request expenses are budgeted in 60220 (Repairs & Maintenance).

For questions about this cost element, or a detailed list of a department's service request expense history, email <u>dca.budget@multco.us</u>. Information is also on the Commons <u>here</u>.

Page 100

60440 Internal Service Other	 This service reimbursement is used to pay for work done by one department for another department in a different fund. For example, the Sign Shop in the Road fund makes a sign for the Sheriff's Office. When budgeting for this cost element include: Explanation of the services provided; Cost of the services; and The fund being paid. When using this cost element: Every instance of cost element 60440 requires a corresponding instance of 50310 in another fund; and Only use this cost element for interfund transactions. Users <u>MUST</u> document the partner who is receiving the reimbursement by department and cost object in the description field in Questica.
60450 Capital Debt Retirement Fund	This cost element lists payments made to the Capital Debt Retirement Fund for principal and interest payments on Certificates of Participation or bonds. <i>Mark Campbell, CFO, Finance & Risk Management division (ext.</i> 86229) will contact those programs that have obligations to budget here.
60460 Distribution & Records	This cost element accounts for U.S. postage and mail distribution for interoffice mail and U.S. mail. It is also used for Records costs. For questions about this cost element email <u>dca.budget@multco.us</u> . Detail your request if it is different from the cost allocation models for distribution and/or records. Note: Questica allows entry of multiple lines for the same cost object/element. <i>Please budget separate lines for distribution and records</i> <i>and identify them in the description column</i> .

Expenditures

60560 Cash Transfer

Use this cost element to budget cash transfers from one fund to a different fund. For budgeting purposes, *use of this cost element must explain which fund will be reimbursed in the Questica description field*. The fund being paid **must** be indicated so appropriate revenue can be included for that fund. Here are two helpful tips to remember:

- EVERY instance of cost element 60560 requires a corresponding instance of 50320 in another fund; and
- **ONLY** use this cost element for interfund transactions.

Questica is configured with 6056a to 6056z, each of which represent a cash transfer to a specific fund. For example, 6056a is used to budget a cash transfer to the General Fund. If you have questions about which cash transfer number you should use, please contact your Budget Analyst. When using this cost element, document the other side of the transaction (department and cost object) in the description field in Questica.

Revenues	 The following revenue codes distinguish between <i>program</i> and/or <i>restricted</i> revenues and <i>general</i> or <i>unrestricted</i> revenues to comply with Governmental Accounting Standards. Further distinctions include operating and capital grants, fees and charges for services, and particular types of taxes. Document all revenues in the "Explanation of Revenues" section of program offers (page 29). The exceptions to this rule are Internal Service Reimbursements (50310 thru 50321) and Miscellaneous Revenue (50360) where receipts would not total more than \$2,500 in any single cost object. Include the following in documentation of revenue estimates: The origin of the revenue. From whom or where is the revenue received. Calculation used to develop the estimate. If the revenue is a fee or charge for service, does the County have authority to increase the rate? The term of the revenues. (e.g. If the revenue is a grant or contribution when will it expire?)
	For questions about coding revenues to the correct cost elements, or if you have a new revenue source, please contact General Ledger at GLHelp@multco.us. For all other questions about revenues, contact Mike Jaspin in the Budget Office at ext. 87696.
	Note: In the cost element definitions found on the following pages, the word "intergovernmental" is abbreviated "IG."
Restricted or Program	Grants are contributions or gifts of cash or other assets from another entity. A grant may be received either directly from the granting government or indirectly as a pass-through from another government.
Revenues: Grants &	 Capital grants are restricted by the grantor for the acquisition or construction of capital assets.
Contributions	• Operating grants are such contributions to be used or expended for a specific purpose, activity, or facility.
50113 Govt-Shared: Program	Use this cost element for revenues shared with other governments – such as ODOT revenue shared by Roads and Bridges. The shared revenues recorded in this account are restricted, program shared revenues. Unrestricted shared revenues should use cost element 50112.

50117 In Lieu of Tax: Program	Use this cost element for revenues that the County receives in lieu of local taxes. These revenues are typically restricted in use. For example, revenues received from the Federal government under the Oregon & California (O&C) Railroad Grant Lands.
50170 IG Direct Fed: Operations	Use this cost element for funds received directly from the Federal government, where use is restricted to provision of services specifically defined by a formal agreement with a Federal agency. If the agreement includes provisions for both operations and capital acquisition, all revenue is considered operations revenue under 50170.
50175 IG Direct Fed: Capital	Use this cost element for funds received directly from the Federal government. Its use is restricted to the purchase or construction of capital assets as specified in the governing grant or contract. If a grant or contract contains funding for capital acquisition and operations, the entire grant or contract should use the operations revenue cost element (in this case, 50170).
50180 IG Direct State: Operations	Use this cost element for funds received directly from the State of Oregon that do not include any funds the State passes to the County from another source. Their use is restricted to the provision of services that are specifically defined in a formal agreement with the State. If the agreement includes provisions for both operations and capital acquisition, all revenue is considered operations revenue under 50180.
50185 IG Fed thru State: Capital	Use this cost element for Federal funds received through the State of Oregon where the State is acting as a pass through agency. Its use is restricted to the purchase or construction of capital assets as specified in the governing grant or contract. If a grant or contract contains funding for both capital acquisition and operations, the entire grant or contract should use the operations cost element (in this case, 50190).
50190 IG Fed thru State: Operations	These are Federal funds passed through the State. They are restricted to services outlined in the State agreement, which in turn must meet Federal requirements. As with all operations revenues, if the agreement includes provisions for both operations and capital acquisitions, the entire agreement is treated as operational revenue.

50195 IG Fed thru Local: Operations	These are Federal funds received from a local source. This includes local governments such as City of Portland, Washington County and others. They are restricted to services outlined in the agreement with the local agency, which in turn must satisfy Federal use requirements. As with all operations revenues, if the agreement includes provisions for both operation and capital acquisition, the entire agreement is considered operations revenue.
50200 IG Local: Operations	These are restricted use funds received from a local government that do not include pass through funding from another source, for example the Federal government. Use is restricted to services as outlined by the governing agreement with the local agency. If the agreement includes a provision for both operations and capital acquisition, all revenue is considered operations revenue.
	The Library Operating Fund (1510) records revenues from the Library District to this account.
50210 Non-govt. Grants: Operations	Use this cost element for restricted use funds received from a nongovernmental source such as a private foundation or a nonprofit agency. The funds must not include Federal funds the organization is passing through to the County. Use is restricted to services outlined in the governing agreement. If the agreement includes a provision for both operations and capital acquisition, all revenue is considered operations revenue.
50215 Non-govt Grants: Capital	Use this account for funds received for capital acquisition from non- governmental sources. If the agreement includes a provision for both operations and capital acquisition, all revenue is considered operations revenue.
50300 Donations: Operations	Use this cost element for donations where use is restricted to the provision of a stipulated service. Revenues recorded here are classified as operating grants by program/function in the financial statements.
50301 Donations: Capital	Use this cost element for restricted use donations to be used for capital purchase or acquisition.

Restricted or Program Revenues: Fees & Charges for Services

For questions about whether or not grant awards are subject to Single Audit rules, contact General Ledger at glhelp@multco.us.

50115 Lottery Revenues

50220 Licenses & Fees

50221 Photocopy Charges

50222 Printer Charges

50230 Permits

Fees and charges for services are charges for current services.

There are some Federal grant and contribution revenues that are considered to be fees or charges for services and should be coded as such. These grant revenues do not fall under the new Federal definition (2 CFR, Chapters I and II, Part 200, et al) (see <u>omni-circular</u>). For example, most Medicaid funds paid by the Federal government to the states are Federal financial assistance payments and are covered under the Single Audit Act. Medicaid arrangements between the State and providers, however, are contracts for services, and thus they are not considered to be Federal financial assistance subject to the Single Audit Act. Multnomah County both receives Medicaid revenue that is subject to the Single Audit Act (in Aging Services, for example), and serves as a vendor for providing Medicaid-funded services (in the Health department, for example). *The former should be recorded under "operating grants" cost elements, and the latter should be recorded under "fees for services" cost elements.*

Use this cost element for lottery revenues. These revenues are restricted program revenues from Video Lottery received from the State of Oregon. The revenues are restricted to furthering economic development per House Bill 3188.

Use this cost element for charges imposed by county ordinance for specific licenses and fees. Examples of licenses include cat, dog, food handler, marriage, restaurant, and swimming pool licenses. Examples of fees include alarm permit, cable franchise, recording, and library fees.

Use of this cost element is limited to those County programs that track revenues from copy machines used by the public. The Library and the County Attorney's Office normally use this cost element.

This cost element is normally used only by the Library. It is used to track revenue from printers used by the public.

Use this cost element to budget revenues earned from permits. Such permit charges include permits granted for bridge use, concealed weapons, land use planning, and rights of way.

50235 Charges for Services	Use this cost element for charges for services that are not set by County ordinance, that are not charged to other governments, and that are not sales of goods. Examples of such charges are Facilities services fees, client fees, District Attorney discovery fees, jury duty paid to the employee is turned over to the County, medical records fees, and/or third party payers for Health department services.
50236 IG Charges for Services	Use this cost element for charges for services to local governments. Examples of revenues to budget under this cost element include OMAP (Oregon Medical Assistance Plan [Medicaid/Title XIX]) charges to local governments.
	Note: Medicaid payments to Multnomah County for providing patient care services to Medicaid-eligible individuals are not considered Federal awards expended under the new Federal definition (2 CFR, Chapters I and II, Part 200, et al) (see <u>omni-circular</u>). Hence Medicaid payments are recorded in this revenue account for a better audit trail and to segregate this revenue from revenue reported for Single Audit purposes.
50240 Property Space Rentals	Use this cost element for revenue from rental of County property (buildings, offices, rooms, parking, and DCJ transitional housing).
50241 Motor Pool Parking	This cost element is normally used only by Fleet. Use this cost element for revenue from employees (charged through payroll) for parking in Motor Pool lots.
50250 Sales to the Public	Use this cost element to record revenues from selling goods to persons (as opposed to County clients or other governments). Examples of revenues to record here include Library sales, Assessment and Taxation information sales and copy fees, survey charges, and sales of surplus property, including vehicle auction revenues.
	Note: Sales of capital items should be budgeted for in 50340 (Asset Sale Proceeds).

Revenues

50260 Election Reimburse- ment	This cost element is normally used only by the Elections Division. Use this cost element for recovery of elections costs from State and local governmental bodies.
50280 Fines & Forfeitures	Use this cost element to record revenue from the courts, criminal forfeitures, informal restitution, and animal control penalties.
50290 Dividends & Rebates	Use this cost element to record revenues from insurance rebates, fuels tax refunds, and other refunds and rebates.
50291 Retiree Health Premium	This cost element is normally used only by Risk Management. Use this cost element to record Retiree Health Benefits premiums.
50310 Internal Service Reimburse- ments	This cost element is normally used only by Department of County Assets and Department of County Management. Use this cost element to record revenues received in internal service funds from service reimbursements. Detail out the partner (department and cost object) in the description field in Questica.
50311-50319, 50321-50322	 These cost elements are normally used only by Risk Management. Use these cost elements for service reimbursements to the Risk Fund for various insurance coverage. For questions or definitions, contact staff in the Budget Office or in General Ledger. 50322 supports the cost of the County Attorney Office via the Risk Fund. Only the County Attorney Office should use this cost element to budget revenue support. The funding is a component of the Liability rate from Insurance Benefits (60140).

50340 Asset Sale Proceeds	Use this cost element to record revenues from the sale of capital items, such as buildings, equipment, or vehicles. This should also be used to record the trade-in value associated with capital items that are used to offset the purchase price of a new capital item. Note: The sale or trade-in of non-capital items should be recorded in 50250 (Sales to the Public).
Unrestricted or General Revenues: Taxes	Unrestricted or general revenues include taxes—property taxes levied for general purposes, business income taxes, selective excise and use taxes, and payments in lieu of taxes—as well as miscellaneous revenues, interest and investment earnings, and State-shared governmental revenues. Grants and contributions that do not qualify as "program" revenues are considered to be unrestricted and are reported as general revenues. For the most part, unrestricted or general revenues are budgeted at the countywide level by the Budget Office. For questions about budgeting in the following cost elements, contact Mike Jaspin in the Budget Office at ext. 87696.
50100 Property Taxes: Current	Use this cost element for property tax revenue collected from the current year's tax levy. Taxes are levied on an assessed valuation of real and/or personal property. The County's property tax calendar is from July 1st through June 30th and revenue is recorded in the year the taxes are levied. Property tax bills are due November 15th for the same year.
50101 Property Taxes: Prior Year	Use this cost element for property taxes collected from the previous year's tax levies and recorded as revenues in the current year.
50102 Property Taxes: Penalties	Use this cost element for those revenues derived from failure to pay or file a personal property, industrial or utility tax return on time, as opposed to actual property tax receipts above. Note: Separate accounts are used for penalties and interest.

50103 Property Taxes: Interest	Use this cost element for property tax interest assessed on property taxes after their due date. Interest is charged on delinquent property taxes from their due date to the date of actual payment.
50110 Tax Title	Note: Separate accounts are used for penalties and interest. Use this cost element for revenues generated from the sale of properties foreclosed for non-payment of property taxes. There are two examples: 1) properties that have been sold on contracts by the County and payments are received monthly; and 2) properties that have been sold by the County and payment received in full. Proceeds the County receives from
50112 Gov't Shared: General	foreclosed property sales are unrestricted. Use this cost element for general revenues (shared and unrestricted) from other governments. Examples include shared revenues from the State of Oregon for cigarette taxes, Western Oregon Forest Land and Severance (WOST) timber taxes, amusement taxes and local liquor taxes from the Oregon Liquor Control Commission. Ad valorem tax revenue is also recorded to this account.
50116 In Lieu of Tax: General	Use this cost element for revenues the County receives in lieu of taxes. These revenues are unrestricted, and include US Forest Service reserve payments and Federal Bureau of Land Management payments in lieu of taxes. The County also has agreement in place with corporations for payments in lieu of tax. This would include payments received from the Strategic Investment Program (SIP).
	Use cost element 50117 for restricted in lieu of tax payments, such as those received for the O&C Lands grant.
50120 Transient Lodging Tax	Use this cost element for revenue generated by a tax imposed on the transient rental of lodging / hotels in Multnomah County. The City of Portland collects all taxes within the City and transfers them to the County monthly. All other hotels in Multnomah County pay directly to the County on a quarterly basis.
50130 Motor Vehicle Rental Tax	Use this cost element for revenues generated by a tax on the rental of motor vehicles from commercial establishments doing business in Multnomah County.

50140 County Gas Tax	Use this cost element for revenue generated from the consumption/sale of gasoline within Multnomah County. It is received monthly from the Oregon Department of Transportation.
50150 County Marine Fuel Tax	Use this cost element for revenue generated from the consumption of marine fuel within Multnomah County. It is received monthly from the Oregon Department of Transportation.
50160 Business Income Taxes	Use this cost element to record revenue generated by a tax imposed on all business income within the City of Portland and Multnomah County. The tax is based on net income (gross income less certain deductions permitted by law). All businesses with gross income of \$50, 000 and over must file. It is collected by the City of Portland and paid to the County.
50165 Personal Income Taxes	Use this cost element to record revenues raised by Multnomah County's Temporary Personal Income Tax. This tax was effective January 1, 2003 and ran through the end of 2005. The tax is 1.25% of Oregon taxable income after deducting an exemption (\$5,000 for joint filers and \$2,500 for a single filer). This tax measure provided for three years of bridge funding for Multnomah County schools, senior and low-income health services and public safety needs.

Revenues

Other Revenues	The following are revenue cost elements that are used in limited situations for particular purposes. Please contact your budget analyst if you have questions about using these cost elements.
50000 Beginning Working Capital (BWC)	Beginning Working Capital (BWC) represents the difference between revenues over expenses from prior fiscal years. The account is in countywide cost centers in most funds, except where the resources are considered Restricted or Committed. Note: Adding BWC to the budget after budget adoption is done via a
	supplemental budget. To avoid this time-consuming and expensive process, estimate fund ending balances as accurately as you can and include it as revenue in your program offers.
	The actual amount for BWC is allocated in a journal by General Ledger and posted after the fiscal year is closed and all accounts and amounts are certain.
50270 Interest Revenue	Use this cost element to budget for interest earned on fund balances. See <u>multco.us/finance/investments</u> for a discussion of the County's investment policy along with an estimate of the rate to use for budgeting purposes.
	Please contact Eric Arellano, ext. 86718, for any questions related to the forecast (or the County's investment portfolio in general).
50302 Donations – General	Use this cost element for donation revenues that do not qualify as program or capital revenues and are unrestricted in their use. They would not be capital in nature (i.e., land or buildings), nor restricted for a specific program.
50320	Use this cost element to record scheduled cash transfers between funds.
Cash Transfer Revenue	For budgeting purposes, <i>explain use of this cost element, including which</i> <i>fund will be reimbursed,</i> in the Questica description field. The paying fund must be indicated so that the appropriate expense can be included for that fund. Remember the following when using this cost element:
	 Every instance of cost element 50320 requires a corresponding instance of 60560 in another fund; and Only use this cost element for interfund transactions. Do not budget 50320 and its corresponding 60560 in the same fund.

	Users MUST document the other side of the transaction (department and cost object) in the Questica description field.
	Contact Mike Jaspin at ext. 87696 with questions about budgeting cash transfers between funds.
50330 Financing Proceeds	Use this cost element to record proceeds from the issuance of debt, such as bond proceeds. Always budget the full amount of the debt issue.
50360 Miscellaneous	Use this cost element for miscellaneous revenues. Examples include reimbursements from employees and volunteers for things like personal travel, photocopies, and phone calls, petty cash, cash register, or deposit overages and shortages. Revenue transactions in the Public Guardian Trust Fund are also recorded in miscellaneous revenue. All other revenues should be budgeted for in a more specific revenue cost element.
50370 Departmental Indirect Revenue	Use this cost element for revenue generated by the departmental portion of the indirect cost plan. This revenue may be used for departmental administrative costs not recovered directly from grants and awards.

Appendix B Performance Measures

Appendix B: Performance Measures

Introduction to Performance Measurement

Not unlike budgeting, performance measurement is an art unto itself. Performance measurement helps managers and decision makers understand the extent to which a program is effective in producing its intended outcomes and desired results. Performance measurement involves developing meaningful and objective indicators systematically monitored to assess progress made in achieving predetermined goals. The process requires ongoing data collection to determine if a program is implementing activities and achieving objectives. It typically measures resources, activities performed, and results over time. The data are used to determine whether programs are meeting their goals.

Why should the County measure performance?

- Performance measures show progress toward the program's goals and objectives.
- Performance measures help decision makers refine strategies and improve results.
- Performance measures connect program offers with County goals and objectives.
- Performance measures help build community support for County programs.
- Performance measures help managers deliver expected results. *What gets measured gets managed!*

Sound performance measures are a critical component of the budget process. Departments provide performance indicators as a part of their program offers. The Board uses the information to aid in evaluating effectiveness of County programs. The Chair's budget decisions are based on how well the program contributes to the County's long-term strategies, and what these programs promise to deliver. Performance measures help the Chair and Board understand and evaluate what the County is "buying". In this way, performance measures are a way to explain your program logic to the Board and demonstrate your success. A properly developed set of performance measures should be:

Meaningful: Measure the right things with the right metric. The measures should show progress toward the County's goals and objectives in a way that is valid. It is important that the collected data accurately measures program activities and outcomes.

Consistent: The data used to generate the measurement must be consistently accurate and reliable.

Clear: Think about whether the measure can be understood by people who are interested in the program. A good test is whether you could explain the measure to an average person who is interested in your services.

Avoid Perverse Incentives: Could the measure lead to efforts to reduce quality or outcomes in order to make the numbers look good?

Developing Performance Measures

Developing meaningful performance measures depends on understanding your program's priorities. It is important to measure what matters, not simply what is convenient. This means thinking about what features of your program are important, and lead directly to your desired outcome.

Effective, meaningful performance measures report what the program is trying to accomplish, and links, the activities being performed to outputs and outcomes. In selecting performance measures, consider the following questions:

- What is the purpose and goal of the program? How does the program support the department's mission?
- Who are the customers or beneficiaries (internal and external) of your program?
- What national performance standards or benchmarks exist for this type of program, if any?
- What inputs and outputs are most important to achieving the desired outcomes?
- How can you measure efficiency and productivity?
- How can you explain numerically what the program accomplishes to an average person who is interested in your services?

Here are some considerations for you as you develop and choose appropriate performance measures for your program offer:

Who should be involved? The appropriate program managers and staff, budget and finance staff, and research and evaluation staff from the department should all be at the table to review and discuss the Program Offer's characteristics and how to measure performance.

What types of performance measures should be used? Identify what services will be delivered, who the primary customers/clients are, and list the program inputs, outputs, outcomes, efficiency, and quality measures.

What inputs does the program need to function? List the program inputs such as funding, FTE, materials (PCs, fleet vehicles, buildings); they are the resources needed to accomplish the program's goals.

What are the program's activities? Review the program offer description; understand the specific service the program is to deliver. Think about how the program works and how the service is delivered. Briefly list the activities that lead to a product or service being delivered.

What are the program outputs? Identify program outputs; list what was or will be accomplished (e.g. PCs repaired, fleet vehicles maintained, cases managed, people served).

What are the program's results or outcomes? Identify the various outcomes (i.e. results) of the program: both the outcomes expected immediately after the service is delivered (i.e. short-term), and the intermediate and the long-term outcomes expected for the clients/ customers who received service. Consider benchmarks or industry standards, if available, when considering measurement options. Outcomes should be related to the primary function of the program.

How efficient is the program in achieving its results? From the inputs, outputs, and outcomes consider efficiency indicators: how much does it cost in staff or dollars to achieve one unit of output? How long does it take (hours or days) to get an output or outcome? Are there are any efficiency mandates that need to be addressed?

Performance Measurement Challenges

There are challenges in capturing and conveying information on performance measures. Sometimes direct measurement is difficult or costly. Often, however, measurement difficulties are due to unclear program outcomes. Clarifying the program results will go a long way towards developing meaningful measures. Below are several common reactions to using performance measures.

You can't measure what I do. Areas thought to be immeasurable, such as prevention, education, and even international relations, have been shown to be measurable using an innovative approach. In some cases, the outcome of a program may not be realized for many years—a problem that can be addressed by identifying meaningful output-oriented milestones that will lead to achieving the long-term outcome goal.

The measures aren't fair because I don't have total control over the outcome or the impact. It is rare for a program to have total control over the outcome. However, you still need to know if your inputs and outputs are having an effect on outcomes. At the same time, if a program cannot demonstrate any impact on the desired result, then why should it be funded?

Often programs from various departments all contribute to achieving the same goal. The contribution of any one program may be relatively small or large. One approach to this situation is to create program specific performance goals that relate to broader, yet measureable, outcomes that are shared by a collection of programs.

It will invite unfair comparisons. Comparisons between programs happen all the time as part of the budget process, whether programs invite it or not. Articulating meaningful performance measures will ensure you're your program is judged using fair and appropriate measures. Program information is not limited to performance results: clearly articulating the program's target audience and services can limit apples-to-oranges comparisons. Consider working with other programs of similar design to use the same measures.

Performance data will be used against the program. Performance data allow program managers and county leadership to monitor whether a program is effectively contributing to the County's overall goals and objectives. This is vital for both transparency and accountability. The "Performance Measure Description" section gives program managers the opportunity to outline specific circumstances that may have affected program outcomes, and describe program changes made as a result.

Demonstrating transparency and accountability, even when the news is not so good, can inspire trust, give the program performance data credibility, and show that departments are committed to continuous improvement of their programs.

We don't have the data or we can't get the data. Considering the investment the County has made in information technology, there may be untapped data sources. Collecting it can be as simple as a desktop spreadsheet using information collected from a hard-copy log. What is important is that critical indicators of success are identified and measured consistently and conscientiously.

We don't have the staff resources to collect the data. While this may seem like the case in a given moment, dedicating a small percentage of a

program's staff time to collecting data on thoughtful measures and using the data to manage for results will generally save more time than would be spent correcting problems down the road.

We don't know how to measure prevention. Programs with a prevention focus can be difficult to measure for a variety of reasons. Most importantly, measuring prevention requires consideration of what would happen in the absence of the program. Also, it is often difficult to isolate the impact of the individual program on behavior that may be affected by multiple other factors. If performance measures reflect a continuum from lower-level outputs to higher-level outcome measures related to the overall goal, it is important for prevention programs to choose measures that are far enough along the continuum that they tie to the department's overall priorities as well as to the program's activity. This will help ensure that the measures are both meaningful and genuinely affected by the program.

For example, a children's vaccination program might measure the number of vaccinations given compare to the number of eligible children in the County (output) or the overall rates of a specific disease in the County over a relevant time period.

There are programs where failure is not an option. For programs where failure to prevent a negative outcome would be catastrophic, such as programs to prevent terrorism or a pandemic disease outbreak, traditional outcome measurement might lead to an "all-or-nothing" goal. As long as the negative outcome is prevented, the program might be considered successful, regardless of the costs incurred in prevention or any close calls experienced. In these cases, proxy measures can be used to determine how well the deterrence process is functioning. These proxy measures should be closely tied to the outcome, and the program should be able to demonstrate how the proxies tie to the eventual outcome. Because of the risk, multiple proxy measures should be used. Failure in any one of the safeguards would be indicative of the risk of an overall failure.

Appendix C Style Guide

Appendix C: Style Guide

Style Guide	Departments are responsible for writing a number of important narratives in the budget, including program offers, department narratives, and division narratives. In order to maintain consistency throughout the budget document, please use the following style guide when preparing your budget narratives.
	Guidelines for budget drafting documents:
Multnomah County Specific Guidelines	 What to capitalize: "Multnomah County" and "County" (when referencing Multnomah County) "State of Oregon" and "State" Federal (e.g. Federal and State funding sources) Funds (e.g. General Fund, Video Lottery Fund) Divisions (e.g. Budget Office, Business Services)
	 What not to capitalize: Position titles (e.g. "budget analyst" or "parole officer") "budget" "program offer" "countywide"
	Number format
	For fiscal years: FY 20XX
	• For FTE: X.XX - two digits after the decimal
	 Compound words Countywide, not county wide Healthcare, not health care
	 Other tips: Avoid we/our – instead replace with your Department name (e.g. "DCHS is introducing a new program", not "We are introducing a new program".) Make use of the oxford comma. Single spaces between sentences. When writing a program offer title, use Program Name (Program Number), e.g. Budget Office (72001).

Appendix C: Style Guide

General Style Guidelines	The following general guidelines are excerpts from a style guide provided by Emily Johnston of Editwest, the following are general instructions for style, punctuation, and grammar.
	 Things to avoid Avoid unnecessary wordiness or repetition. Be specific but brief. It doesn't sound more impressive to use more words: for example, that the administration of a division "oversees, provides guidance to, administers, and manages the division". These verbs all mean approximately the same thing, so choose one of them.
	• Avoid jargon. While specialists understand the difference between emergent literacy behaviors and reading, the former phrase is ungainly and unnecessary. Generally, a simple overview is best: the program helps children learn to read. If a program is devoted solely to pre-reading skills, one can say so, of course, but it's best to do so with detail rather than jargon: for example, the program focuses on encouraging the skills that lead to reading.
	• Avoid overly general phrases. For example, "promote positive change". Instead, be specific; e.g. the program offers anger management classes to offenders, or encourages children to stay in school.

• Avoid hyperbole. The County's economic troubles may have many dramatic results, but highly dramatic language is out of place in the budget. Details and facts can speak quite persuasively about the condition of the community, and are best left unembellished.

Grammar and Punctuation

All of the basic rules of grammar and punctuation are designed to make life easier for the reader. If a sentence is properly punctuated, the reader can understand what parts of it are attached to what other parts, and the whole is absorbed fairly smoothly. Punctuation can be likened to road signs; if you want to stay on Route 36 and you come to a junction of five roads, then if one has an arrow, you take it almost without thinking, but if it's not there, you are forced to stop and examine the roads to see which one is likeliest to be correct. It's this kind of confusion, however momentary, that disrupts the flow of language and obscures meaning.

Punctuation also attempts to replicate the sound of spoken language, with its almost unnoticed pauses and emphases. Often, if you hear a sentence in your head, and place commas where you hear small pauses, like these ones, you'll be on the right track. Semicolons are a bit more subtle. They often link two thoughts that could be wholly separate sentences, but that are intimately

Appendix C: Style Guide

connected; oftentimes the section after the semicolon helps to explain the one before.

Parallel Structure

When creating a list (whether bulleted or in a regular sentence), it's important for the sake of clarity and ease of reading that all parts of it have the same form. Thus, the division will work to:

- improve access to healthcare,
- provide health classes,
- turn bad guys into decent guys, and
- save the world.

This is clear, if ambitious; all the verbs have the same form.

But this is less so: The division

- improves access to healthcare;
- to provide health classes
- turning bad guys into good guys,
- is saving the world.

Check to see that each list item logically flows from the beginning of the sentence (that's the portion that begins "The division"). You may use semicolons or commas or even periods to set off list items, but you don't have to. If you do, though, you must be consistent. In the first example above, the use of commas shows clearly that this is a sentence that could appear on the page without bullets; that's why there's an and after "guys".

You could also have a bulleted list in which each bullet is a full sentence; again, the only rule is that there must be logic and consistency. Generally speaking, you should only use semicolons in a list when there are commas within the items of the list—again; this is a matter of emphasizing what goes with what.

"The division will improve access to healthcare, including dental care; provide health classes for children, families, and seniors; turn bad guys into decent guys; and save the world."

In that sentence, the commas emphasize that "including dental care" goes with improving access to healthcare, and "families, and seniors" go with the children. If there were only commas in this list, no semicolons, the reader would have to make more of an effort to distinguish the shape of the list and the meaning therein. The semicolons say helpfully here's another list item and point you back to the main road after your small detour.

Dangling and Misplaced Modifiers

For the sake of clarity, it's important to order your sentences in a way that makes clear who is doing what. "Eating the entrails of a small deer, the campers saw the lion, and ran." Well, perhaps the campers did eat a small deer, but it's unlikely. "Working with offenders to improve their job-hunting skills, the law requires that these programs be evidence-based." This sentence is even messier, because nothing acts as an anchor for working with offenders to improve their job-hunting skills (that's why this modifier would be said to be dangling); the law is clearly not what the clause modifies, but the phrase these programs seems too far away. Reworking the sentence just a little bit fixes this: "Working with offenders to improve their job-hunting skills, the staff uses evidence-based techniques that satisfy Federal law."

Appendix D Questica Reports

Appendix D: Questica Reports

Reports in Questica	 Questica reports allow users to view budget information, either in aggregate or from an individual budget document. To access reports, click on the "Reporting" icon in the Questica left hand menu bar and then: 1. Select the desired report and click "Run Report." This will open a new screen or browser tab with parameters to select (use the small grey arrow on the left-hand side of the screen if parameter selection options do not display). 2. Adjust the parameters if desired. 3. At the bottom of the parameters menu, click "Run Report". The parameter tab may be collapsed when you open the report. Click the arrow in the middle of the left hand side of your screen to expand the parameter tab.
	Note: Every document in Questica is assigned to a specific stage (see 9). To ensure reports correctly display data, please verify that the report parameters include the stage that the document is currently in.
Aggregate Reports	The following lists includes some of the most frequently used reports in Questica. For a full list of reports visit the Reporting Center in Questica.
Contract Services Report	Questica has a number of reports you can use to view information from multiple Questica documents (program offers, budget adjustments, budget amendments, and budget modifications):
Exp/Rev Detail for Excel – All Stages	A summary list of a department's contracted services. Organized by program offer, it provides information on the total budget, cost object, cost element, fund, vendor, and description fields for all contracted service line item expenditures (see page 42 for details).
Exp/Rev Detail for Excel – Current State	Provides detail of all expenditure and revenue budget line items a department has created in the system regardless of submission or approval. Similar to the Exp/Rev report above, but only pulls documents for the current budget stage. Provides line item detail of a department budget (all expenditures and details for your department along with Questica document numbers and types, fund, cost object, cost element, and description information).

Appendix D: Questica Reports

Position Allocations by Program Offer for Excel – Current State	This report shows all position numbers, FTE, and allocation amounts organized by program offer. Only positions allocated to a program offer will display. This report only displays information from documents in the current budget stage.
Position List	Information on all positions in Questica for your department regardless of whether they have been allocated to a program offer. Shows information on employee allocations, position costs, FTE, JCN, position number, and allocations if applicable (see page 47 for details).
Performance Measures by Program Offer	A list of all performance measures in a department's budget organized by program offer (see page 35 for details).
Position Over/Under Allocation	Report to show which positions are not allocated at 100% as all positions in the budget are required to be allocated at 100%. Use this report to verify positions are correctly budgeted (see page 50).
Program Offer Report – Multiple Officers	A report to run multiple "Program Offer Report Contextual" reports (see next page for more on "Program Offer Report Contextual" reports) at the same time. This report can be exported to PDF and Word.

Appendix D: Questica Reports

Individual Document Reports	To see data for a specific document (e.g. program offer, adjustment, amendment, or budget modification), use one of the following reports. These reports can be accessed from the reporting page or from the menu bar in the document itself.
BudMod APR	Produces the APR document (populated by departments) that is required for all budget modification requests.
BudMod Exp/Rev/FTE	Summary information on the revenue, expenditure, and position changes for the budget modification.
Budget Adjustment Detail Report – Contextual	Provides a description of changes made by the adjustment, program numbers of program offers impacted, and revenue and expenditure increases or decreases by cost object and cost element (see page 67 for more details).
Amendment Detail Report	Provides description of changes made by the amendment, program numbers of program offers impacted, and revenue and expenditure increases or decreases by cost object and cost element (see page 77 for more details).
Program Offer Report Contextual	Shows the program offer document as it will be published in the budget book. This report includes all narratives, and a summary of all General Fund revenues and expenditures by cost element in the General Fund and Other Funds. Export to PDF to ensure all text will display as expected when printed.