

Racial Disparities of Youth in Multnomah County

RRIs (Relative Rate Index) and Counts

25,846 Youth of Color Population in 2015

= 100 youths

Path in the Criminal **Justice System**

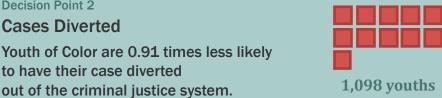
Decision Point 1


Decision Point 2 Cases Diverted

Refer to Juvenile Court

Youth of Color are 1.70* times more likely to be referred.

1,405 youths





What would equity look like?

1,203 vouths

Decision Point 3

Cases Involving Secure Detention

Youth of Color are 1.68 times more likely to have their case involve Secure Detention.



Today's Numbers Youth of Color



Decision Point 4

Cases Petitioned (Charges Filed)

Youth of Color are 1.44 times more likely to have charges filed.



Data Source: OYA Reports Database 00471

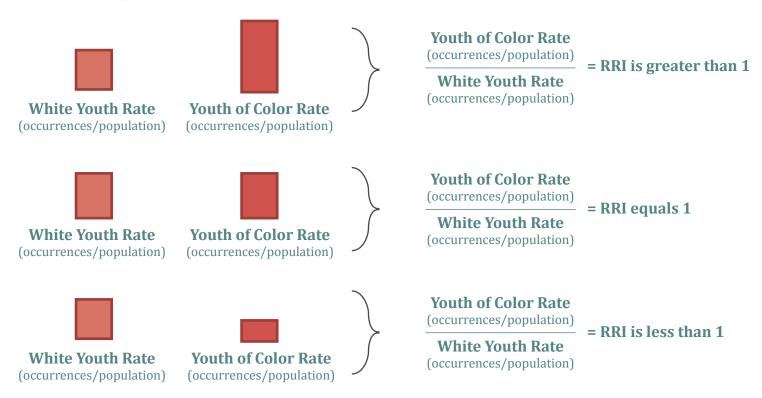


³⁴⁸ youths

^{*}See other side for RRI Definition

What is an RRI?

The Relative Rate Index (RRI) is a helpful way to compare the experiences of different groups of youth within the juvenile justice system. Whenever groups are treated equally – both will have an RRI equal to "1." This is true even when one group of youth is larger than the other group of youth. When the RRI is not equal to "1," one group of youth is receiving different treatment relative to the other.



A Look at the 2015 Population Statistics in Multnomah County

	Youth Population (ages 10 through 17)	White Youth Counts 37,780	Youth of Color Counts 25,846	RRI -
Decision Point 1	Refer to Juvenile Court Police	1,209	1,405	1.70
Decision Point 2	Cases Diverted Juvenile Services & District Attorney	1,035	1,098	0.91
Decision Point 3	Cases Involving Secure Detention Includes Measure 11 Juvenile Services & Judges	229	448	1.68
Decision Point 4	Cases Petitioned (Charges Filed) District Attorney	208	348	1.44