


MULTNOMAH COUNTY JUSTICE REINVESTMENT PROGRAM

HB3194 DATA WORKGROUP

PROCESS MEASURES FROM

JULY 2014 THROUGH SEPTEMBER 2016



Introduction

What is Justice Reinvestment?

Justice Reinvestment seeks to improve public safety by reducing spending on incarceration in order to reinvest savings in evidence-based strategies that decrease crime.

What Does the Program Do?

Our program is a collaborative effort to improve the assessment of criminal offenders in Multnomah County and provide them a continuum of community-based services and sanctions. This combination of early assessment and intervention is provided to reduce recidivism while protecting public safety.

Who Runs the Program?

Our program is distinctive in the number of agencies that worked together to design and implement this approach to justice reinvestment. Our partners include: Portland Police Bureau, Gresham Police, Fairview Police, Troutdale Police, Sheriff's Office,

OUR GOALS

- Safer Communities
- Smarter Spending
- Data InformedDecision-making
- Sustainable Use of Prison Beds
- Enhanced funding for Community Services

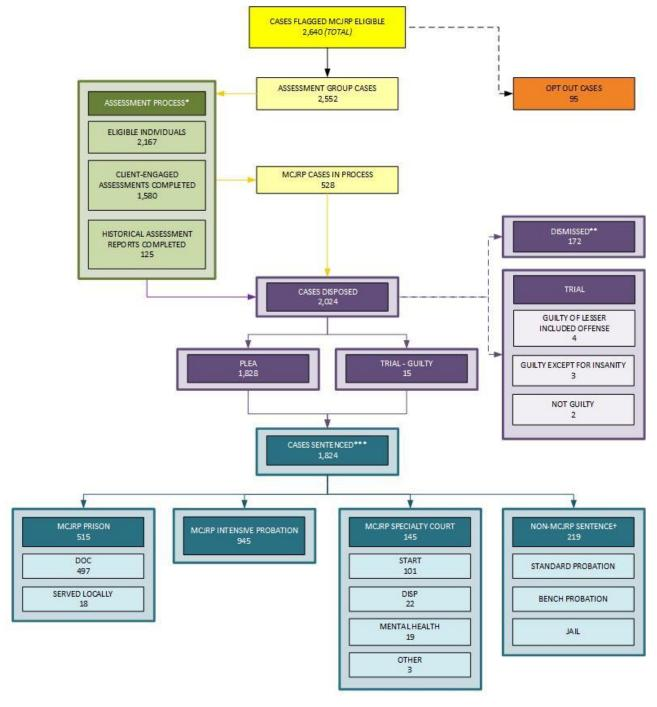
Department of Community Justice, Oregon Judicial Department, District Attorney's Office, Citizens Crime Commission, Defense Bar, CODA, and the Multnomah County Local Public Safety Coordinating Council (LPSCC).

How Do I Use This Report?

This report is a compilation of process and outcome measures designed to monitor the implementation and effectiveness of our program. This offers readers a snapshot of the program as well as a summary of all activity during the reporting period. The units of analysis vary so that some information is reflected in number of court cases, custody bookings, or people. Readers are encouraged to closely pay attention to the descriptive labels that appear throughout the report.

MCJRP Case Flow

Date of Last Count: September 30, 2016



^{*}One assessment per individual; individuals may have multiple MCIRP cases. Does not include individuals whose cases were dismissed post-arraignment.

Sources: Department of Community Justice, District Attorney's Office, and Multnomah County Circuit Court

^{**} Includes all cases dismissed post-arraignment. All subsequent numbers in this report include only those cases that were convicted.

*** Category only includes initial sentences on the original sentencing judgment.

⁺ Future reports will include further breakdown of non-MCJRP sentences.

MCJRP Program Demographics

Date of Last Count: September 30, 2016

N= 2263 Defendants*	Assessment Group		Opted Out		<u>2013 ACS**</u>		
	#	%	#	%	#	%	
Gender							
Female	530	22.27%	17	17.89%	383,196	50.60%	
Male	1,850	77.73%	78	82.11%	374,175	49.40%	
Race							
African American	549	23.07%	28	29.47%	41,861	5.53%	
Asian	55	2.31%	2	2.11%	52,070	6.88%	
Native American	36	1.51%	1	1.05%	6,482	0.86%	
White	1,470	61.76%	58	61.05%	591,097	78.05%	
Other	3	0.13%	0	0.00%	65,861	8.70%	
Hispanic							
Not Hispanic	2,113	88.78%	89	93.68%	673,906	88.98%	
Hispanic	267	11.22%	6	6.32%	83,465	11.02%	
Age***							
Younger than 18 yoa	42	1.76%	1	1.05%	152,034	20.07%	
18 – 24 yoa	394	16.55%	16	16.84%	68,429	9.04%	
25 – 34 yoa	827	34.75%	38	40.00%	140,427	18.54%	
35 – 44 yoa	628	26.39%	21	22.11%	119,246	15.74%	
45 – 54 yoa	366	15.38%	12	12.63%	99,689	13.16%	
55 – 64 yoa	108	4.54%	4	4.21%	92,681	12.24%	
Over 65 yoa	15	0.63%	3	3.16%	84,865	11.21%	
Total	2,380	97%	95	4%	757,371	100%	

^{*}Some defendants may have multiple cases.

Source: Multnomah County Circuit Court

^{**}Multnomah County Demographics (2013 American Community Survey 1-Year Estimates)

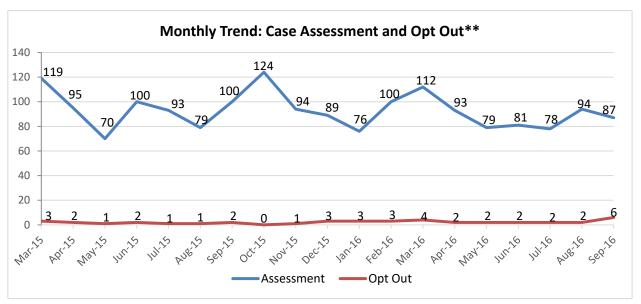
^{***}At MCJRP eligibility

Case Eligibility and Opt Outs

All MCJRP Identified Cases by Primary Charge Category

	# to Date*		
Primary Charge Category	Assessment Group	Opted Out	
BM11 Cases	239	12	
BM57 – Property Cases	917	28	
Other Property Cases	358	6	
BM57 –Drug Cases	126	2	
Other Drug Cases	397	15	
Behavioral Cases	202	19	
Person Cases	67	7	
Vehicular Cases	67	2	
Other/Unknown	7	4	
Grand Total	2,380	95	

^{*}Unless otherwise noted in this report, 'to date' represents the time period of July 1, 2014 – September 30, 2016

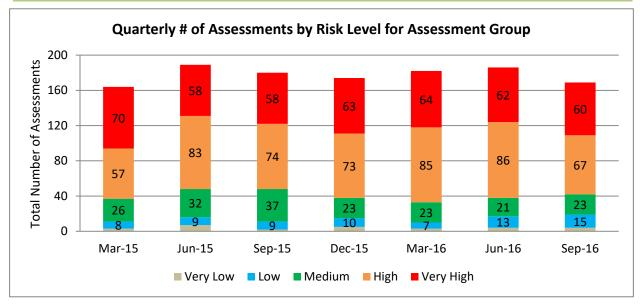


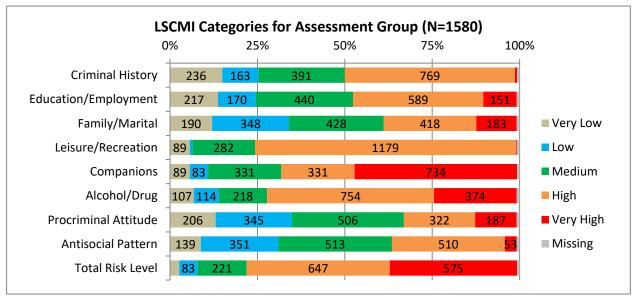
^{**}Cases eligibility date coincides with case arraignment on indictment date and 'opt out' cases excludes cases that have opted back in.

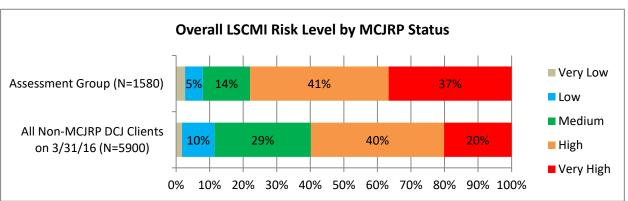
Source: Multnomah County District Attorney's Office

Assessments

	Completed To Date
Historical Assessment Reports Completed	125
Client Engaged Assessment Reports Completed	1580
In-custody Interviews Facilitated by MCSO HB3194 Escort Deputies	1439







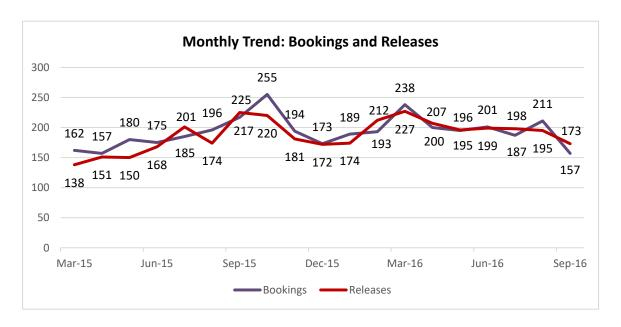
Source: Department of Community Justice

Custody

Booking and Custody Information*	# To Date		
Individuals booked	2,128		
Booking**	4,539		
Releases	4,195		
Jail Bed Days	215,273		
Detention Center (MCDC)	59,117		
Inverness Jail (MCIJ)	156,156		

^{*} Booking and Custody Information includes both pre-trial and post-sentencing bookings and custodies for individual identified as eligible for MCJRP.

^{**}Individuals may be booked multiple times



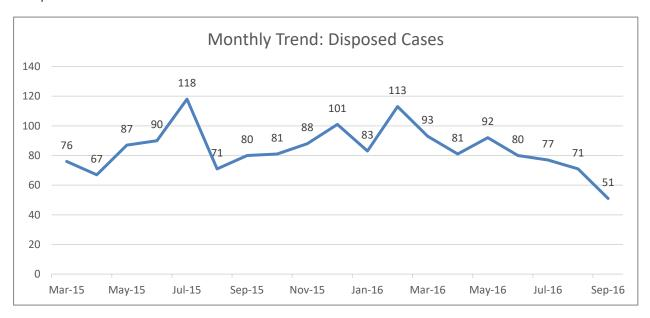
Source: Multnomah County Sheriff's Office

Case Disposition

Case Disposition	MCJRP Cases Pled
Convictions	1850
Plea	1828
Trial	22
Found Guilty	15
Guilty Except for Insanity	3
Guilty of Lesser Included Offense	4
Not Guilty*	2
Dismissed**	172
Total Cases	2,024

Case count of cases with the a disposition date as of September 30, 2016

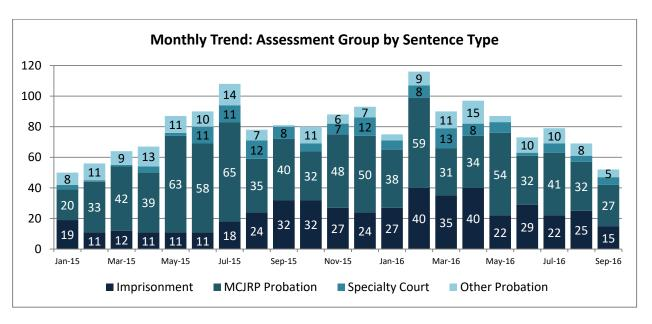
^{**}Cases presented in this chart with the disposition reason of 'Dismissed' were dismissed at sentencing pursuant to plea agreement. Cases dismissed prior to sentencing are considered 'No Longer Eligible' for MCJRP and are not included in the analyses presented in this report.



Source: Multnomah County District Attorney's Office

^{*}MCJRP-eligible charges only. Cases may have been found guilty on other charges.

Sentencing



^{*}Sentencing information for the case is represented by the single count with highest sentence type & the longest duration. Source: Multnomah County Circuit Court

Initial Sentence Length by Sentence Type (to date)

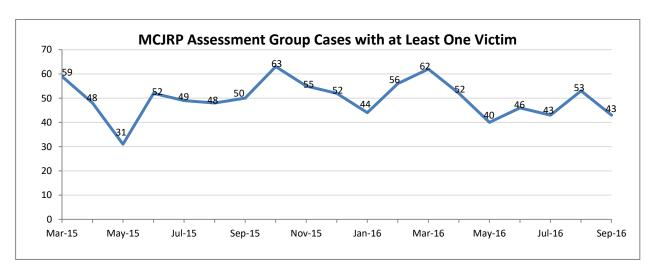
Initial Sentence Type	<u>Assessment Used</u>			
	# Sentenced	Sum (months)	Average (months)	
Imprisonment	515	14,537	28.2	
Local Control (Jail)	18	213	11.8	
Prison (DOC)	497	14,324	28.9	
Specialty Court Probation	145	5,157	35.6	
DISP***	22	726	33	
Mental Health***	19	618	32.5	
START***	101	3,705	36.7	
Other Specialty Court	3	108	36.0	
MCJRP Intensive Probation	945	34,240	36.2	
Non-MCJRP Probation**	219	6,828	31.3	
Total	1,824	60,762		

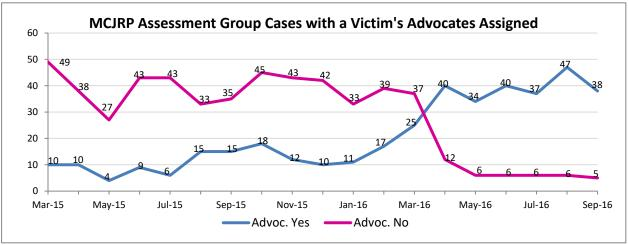
^{**}Includes bench and standard probation.

Source: Multnomah County District Attorney's Office

^{***} Specialty court numbers are taken from the original sentencing judgment and do not include referrals after initial sentence.

Victim Advocacy and Offender Accountability





Source: Multnomah County District Attorney's Office

Restitution Imposed and Paid* on MCJRP Eligible Cases

Primary Charge Category	Number of Cases	Total Restitution Median** Imposed Restitution Imposed		Restitution Paid (% Paid)
BM11 Cases	74	\$917,782	\$745	\$47,428 (5%)
BM57 - Property Cases	407	\$4,626,740	\$1,500	\$109,849 (2%)
Other Property Cases	147	\$2,371,795	\$2,257	\$94,953 (4%)
BM57 - Drug Cases	4	\$39,766 \$4,494		\$262 (1%)
Other Drug Cases	5	\$2,317	\$407	\$40 (2%)
Behavioral Cases	20	\$113,013	\$1,412	\$4,754 (4%)
Person Cases	17	\$193,348	\$2,781	\$5,604 (3%)
Vehicular Cases	24	\$314,801	\$4,924	\$14,150 (4%)
Other	1	\$500 \$500		\$0 (0%)
Total	699	\$8,580,061	\$1,621	\$277,040 (3%)

^{*} Restitution is paid to victims to reimburse for economic damages resulting from the criminal event and includes the totals imposed and paid through 1/23/17. Does not include criminal, probation violation, or compensatory fines.

Source: Multnomah County Circuit Court

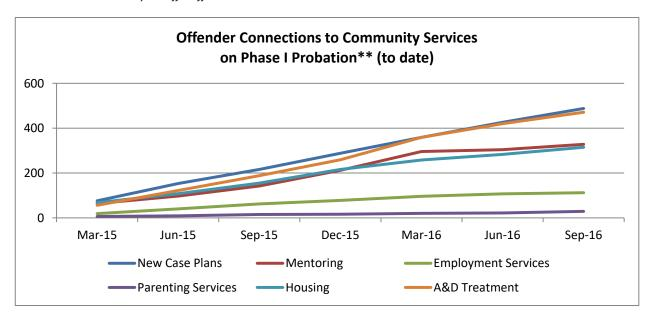
^{**}The median value is the middle number in a given sequence of numbers.

Service Engagement

Jail Usage Post Sentence Date	To Date
MCJRP-Eligible Offenders Post Sentence Jail Bed Days	37,255
MCJRP-Eligible Offenders with Post Sentence Custody	639
Count of Post Sentence Custodies	1385
Average LOS (per custody)*	26.5
Number of clients currently in Jail (as of September 30, 2016)	84

^{*}Length of Stay (LOS) is calculated post release from custody. The custody days of clients still in jail as of 10/01/2016 are not included in this calculation.

Source: Multnomah County Sheriff's Office

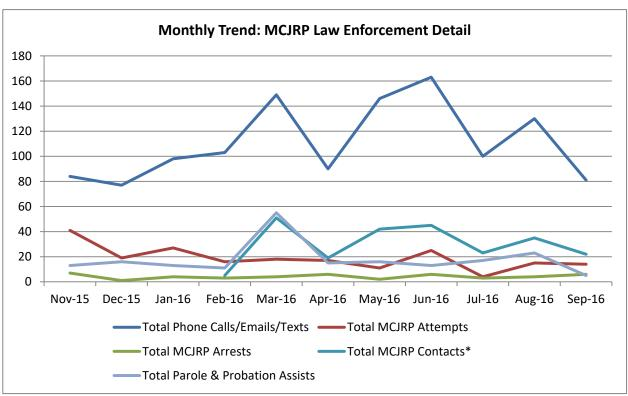


	Mar-15	Jun-15	Sep-15	Dec-15	Mar-16	Jun-16	Sep-16
New Case Plans	76	153	216	288	359	426	488
Mentoring	64	97	142	212	296	304	328
Employment Services	19	40	62	78	96	107	112
Parenting Services	6	9	15	16	20	22	29
Housing	68	108	155	216	258	283	315
A&D Treatment	56	122	188	259	359	420	471

^{**}Includes only intensive probation as supervised by the Department of Community Justice. Does not include other intensive supervision programs, such as specialty courts.

Source: Department of Community Justice

Law Enforcement



^{*}Newly added measure as of February 2016.

Note: In November 2015 MCSO took over the responsibility for the dedicated MCJRP law enforcement detail.

Source: Multnomah County Sheriff's Office

Acknowledgements

This report was developed by the Multnomah County Justice Reinvestment Data and Evaluation Sub-Committee. This committee is a collaborative effort of trained data analysts representing the agencies who helped develop and implement this justice reinvestment program.

Committee Leads:

- Kimberly Bernard, Ph.D.; Department of Community Justice
- Amanda Lamb; Local Public Safety Coordinating Council

Committee Members:

- Dave Braaksma; Multnomah County Sheriff's Office
- Lauren Brown; Portland Police Bureau
- Joel Bruhn; Multnomah County Circuit Court
- Ralph Holcomb, MSW, Ph.D.; District Attorney's Office
- Barbara Sharp, Ph.D.; Multnomah County Circuit Court
- Mae Swisher, Multnomah County Circuit Court
- Lily Yamamoto; Local Public Safety Coordinating Council