


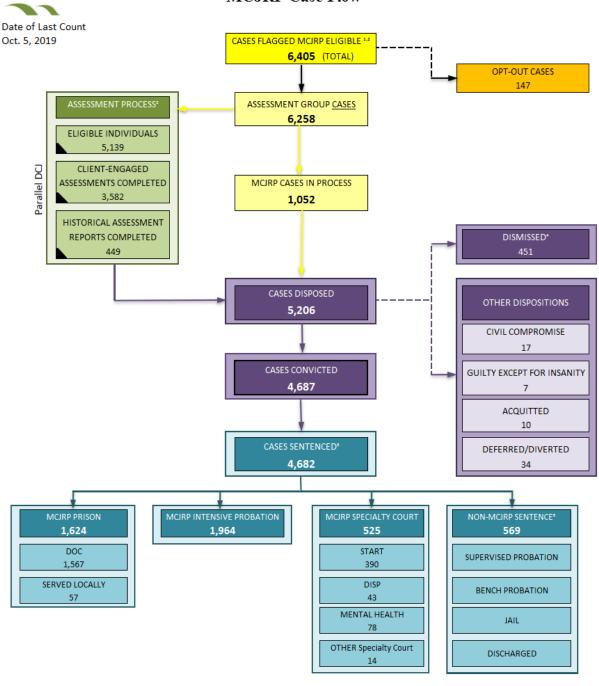
MULTNOMAH COUNTY JUSTICE REINVESTMENT PROGRAM

HB3194 DATA WORKGROUP

PROCESS MEASURES FROM JULY 2014 THROUGH SEPTEMBER 30, 2019



MCJRP Case Flow



- 1. The majority of MCJRP Eligible cases commence following an arrest (80%); other MCJRP Eligible cases are initiated at arraignment on indictment warrants (20%).
- 2. MCJRP cases in process includes cases involved in pre-adjuciation hearings as well as 410 cases with Active Warrants (Either for FTAs or on Warrants on Indictments).
- 3. One assessment per individual; individuals may have mulitiple MCJRP cases. Does not include individuals whose cases were dismissed post-arraignment.

This symbol denotes numbers that represent people, not cases.

- 4. Includes all cases dismissed post-arraignment. The majority of cases in the "Dismissed" category are the result of cases that were dismissed as part of a plea agreement in the global resolution of multiple cases. Other dismissed cases were initially diverted and later dismissed, were cases with juvenile defendants that were dismissed in favor of a juvenile case resolution, or were cases that were dismissed without prejudice and will likely be reinstated in the future. All subsequent numbers in this report include only those cases that have been convicted and sentenced.
- 5. Sentenced cases are grouped into categories according to the judicial order at <u>initial</u> sentence when the case is convicted. These numbers represent **outcomes for the 1st sentence only.**
- 6. Future reports will include further distribution breakdowns for these Non-MCJRP sentence categories.

SOURCES: Multnomah County Department of Community Justice, District Attorney's Office, and the Multnomah Circuit Court of the Oregon Judicial Department.



Population Demographics MCJRP Program

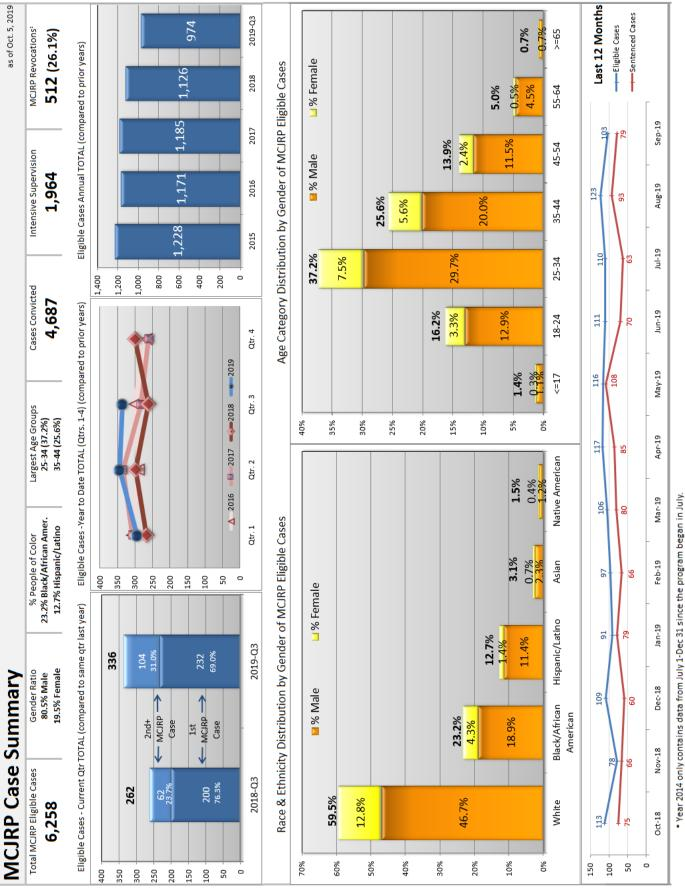
	Cases	SS	* People *	e *	Cases	SI.		
N = 5,268 Defendants ¹	Assessment Group	t Group	Assessment Group	t Group	Opted Out	Out	2013 AC Survey ²	urvey 2
	#	%	#	%	#	%	#	%
GENDER								
Female	1,219	19.48%	1,052	20.40%	26	17.69%	383,196	20.60%
Male	5,039	80.52%	4,105	%09.62	121	82.31%	374,175	49.40%
RACE								
Black/African American	1,453	23.22%	1,164	22.57%	42	28.57%	41,861	5.53%
Asian	191	3.05%	149	2.89%	3	2.04%	52,070	6.88%
Native American	95	1.52%	75	1.45%	1	%89.0	6,482	0.86%
White	3,722	59.48%	3,079	59.71%	92	62.59%	591,097	78.05%
Other		%00.0		%00.0		%00.0	65,861	8.70%
HISPANIC ETHNICITY								
Hispanic/Latino	767	12.74%	069	13.38%	6	6.12%	83,465	11.02%
Not Hispanic	5,461	87.26%	4,467	86.62%	138	93.88%	673,906	88.98%
AGE 3								
Younger than 18 yoa	88	1.41%	85	1.65%	1	%89.0	152,034	20.07%
18 - 24 yoa	1,014	16.20%	849	16.46%	26	17.69%	68,429	9.04%
25 - 34 yoa	2,327	37.18%	1,877	36.40%	20	34.01%	140,427	18.54%
35 - 44 yoa	1,601	25.58%	1,306	25.32%	40	27.21%	119,246	15.74%
45 - 54 yoa	871	13.92%	747	14.49%	20	13.61%	689'66	13.16%
55 - 64 yoa	313	2.00%	255	4.94%	7	4.76%	92,681	12.24%
Over 65 yoa	44	0.70%	38	0.74%	3	2.04%	84,865	11.21%
TOTAL	6,258	97.7%	5,157	97.2%	147	2.3%	757,371	100.0%

Person/Case Connection	Number of People	a	Number of Cases	Cumulative Total of Cases
Number of People with 1 case	4,294 4,294		1	4,294
Number of People with 2 or more cases	863 682		2	5,658
	137		3	6,069
	34		4	6,205
	7		5	6,240
	8		9	6,258

^{1.} Some defendants may have multiple cases. The 5,268 defendants includes those who opted out of MCIRP. There are 5,157 unique individuals in the Assessment Group and 111 unique Opt-Outs.

2. Multnomah County Demographics (2013 American Community Survey 1-Year Estimates)

3. Age At MCIRP Eligibility. Coincides with DA case issuance and Court case filed date.



Page | 4

1. Revocations are from MCIRP Intensive Supervision cases only.

