

BETTER – SAFER – CONNECTED

September 25, 2020

Senior Agency Staff Group – Agenda Meeting #13

Project:	Earthquake Ready Burnside Bridge
Subject:	Senior Agency Staff Group Meeting #13
Date:	Friday, September 25, 2020
Time:	3:00 – 5:00 p.m.
Location:	WebEx Virtual Meeting (see calendar invite for access details)

SASG MEMBERS

Mark Lear, Portland Bureau of Transportation Brian Monberg, City of Gresham Chris Deffebach, Washington County Malu Wilkinson, Metro Mike Bezner, Clackamas County Steve Witter, TriMet Mike Morrow, FHWA Sam Hunaidi, ODOT Katie Morrison, Sen. Kathleen Taylor's Office Dan Bower, Portland Streetcar Greg Theisen, Port of Portland Lucy Williams, Rep. Smith Warner's Office Jean Senechal Biggs, City of Beaverton Brett Horner, Portland Parks and Recreation Ian Cannon, MultCo

PROJECT TEAM

Megan Neill, MultCo Mike Pullen, MultCo Heather Catron, HDR Steve Drahota, HDR Cassie Davis, HDR Liz Stoppelmann, HDR Jeff Heilman, Parametrix Joey Posada, Envirolssues

ADDITIONAL INVITES

Liz Smith Currie, MultCo Chris Fick, MultCo Jessica Berry, MultCo JD Deschamps, MultCo Jeston Black, MultCo Jon Henrichsen, MultCo Emily Miletich, MultCo Jamie Waltz, MultCo Brendon Haggerty, MultCo Patrick Sweeney, PBOT Teresa Boyle, PBOT Emily Cline, FHWA Shaneka Owens, FHWA Alex Oreschak, Oregon Metro Tate White, Portland Parks and Recreation Mike Baker, DEA Suzanne Casey, DEA





BETTER – SAFER – CONNECTED

September 25, 2020

Purpose:

- Review community feedback from summer outreach and the CTF's recommendation on the recommended Preferred Alternative.
- Kickoff Type Selection Phase and review process.
- Review and get feedback on Policy Group meeting and agenda.

Agenda:

Time	Торіс	Lead	
3:00 p.m.	Welcome and Introductions	Heather Catron	
3:15 p.m.	Project Status Update	Megan Neill	
3:25 p.m.	 Recommended Preferred Alternative Review summer outreach feedback Review CTF recommendation and comments 	Mike Pullen	
4:00 p.m.	 Kickoff Type Selection Phase Overview Workplan Charter 	Megan Neill / Steve Drahota	
4:30 p.m.	Policy Group Meeting Materials Review	Heather Catron	
4:50 p.m.	Upcoming Meetings and Next Steps	Heather Catron	
5:00 p.m.	Adjourn	All	





Multnomah County is working to create an earthquake ready Willamette River crossing

Understanding the Long Span Alternative

What is a long span bridge?

A type of bridge that requires fewer support columns, allowing for longer spacing, or spans, between columns. A vertical support structure above the deck of the bridge is needed to accomplish the longer spans. A variety of vertical structures can be considered for this project, including tied arch, truss, and cable stayed options (see examples on back page).

Why are we considering it?

The long span alternative allows for fewer columns in the Geotechnical Hazard Zones on each side of the river, reducing project risks and costs.

Decisions Regarding Long Span Alternative

Environmental Phase Decisions

Choosing a Preferred Alternative at this stage of the process means deciding on a class of bridge that considers high level variables including:

- Retrofit or replacement
- Alignment
- Width
- Number and approximate location of columns
- Approximate span lengths

Future Phase Decisions

Type Selection Phase Decisions (TS)

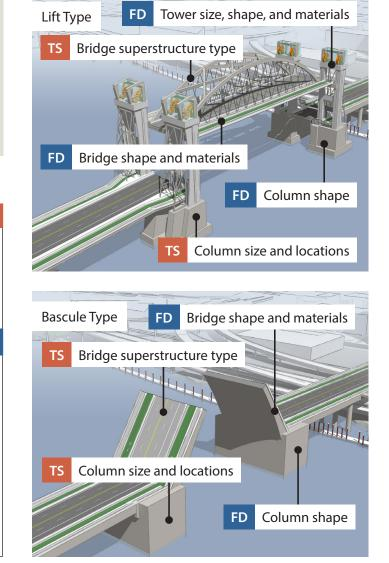
- Bridge superstructure type
- Column sizes and locations
- Movable bridge type
- Specific to Cable Stayed option:
- Tower location

Final Design Phase Decisions (FD)

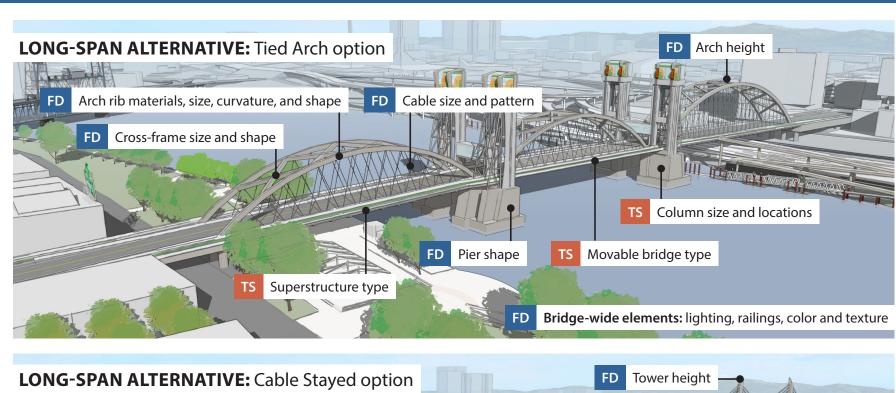
- Column shape
- Bridge lighting, railings, color and texture
- Specific to Tied Arch option:
- Arch height
- Arch rib materials, size, curvature, and shape
- Cross-frame size and shape
- Cable size and pattern

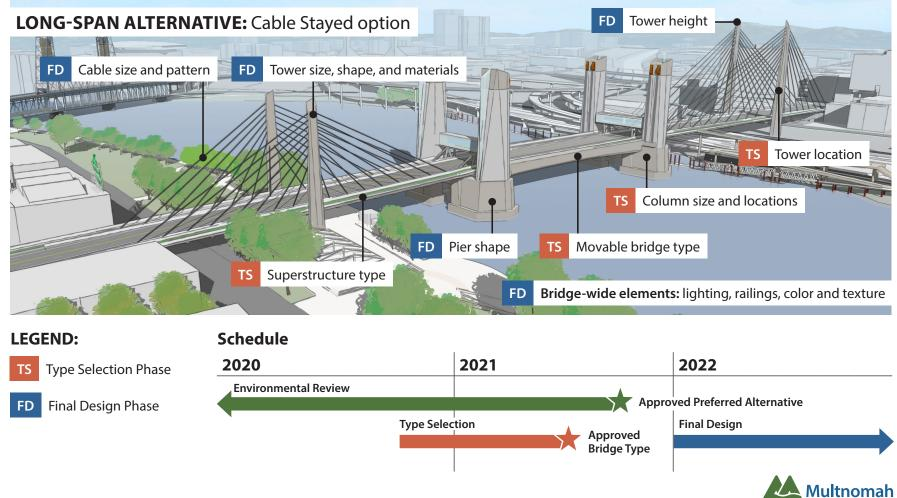
Specific to Cable Stayed option:

- Tower height, size, shape, and materials
- Cable size and pattern



Movable Span Type: variables for consideration





Working with the community and agency professionals, we will develop urban design guidelines and evaluation criteria to help in refining aesthetic features during Type Selection and Final Design.

FACT SHEET

Summer 2020

County

Bridge Type Examples

BRIDGE TYPE OPTION: Tied Arch examples









Hastings Bridge, Minnesota

Torikai Ohas Bridge, Japan

Siuslaw River Bridge, Oregon

Tacony-Palmyra Bridge, Pennsylvania

BRIDGE TYPE OPTION: Cable Stayed examples



Indian River Inlet Bridge, Delaware

Chongqing Expressway Bridge, Oregon



Copper River Bridge, South Carolina



Tilikum Crossing Bridge, Oregon



Main Street Bridge, Florida

MOVABLE SPAN: Bascule examples



Triborough (Harlem River) Bridge, New York Tower Bridge, CA





Broadway Bridge, Oregon



Hawthorne Bridge, Oregon



MOVABLE SPAN: Vertical Lift examples

South Park Bridge, Washington



Harbor Bridge, Spain

New Johnson St. Bridge, Canada





Teregganu Bridge, Malaysia





Fore River Bridge, Massachusetts Pont Jacques Chaban, Delmas



Manchester Millenium Bridge, England



BurnsideBridge.org



Gateway Bridge, Michigan



Woodrow Wilson Bridge, Maryland

For information about this project in other languages, please call 503-209-4111 or email burnsidebridge@multco.us. | Para obtener información sobre este proyecto en español, ruso u otros idomas, llame al 503-209-4111 o envíe un correo electronico a burnsidebridge@multco.us | Для получения информации об этом проекте на испанском, русском или других языках, свяжитесь с нами по телефону 503-209-4111 или по электронной почте: burnsidebridge@multco.us.



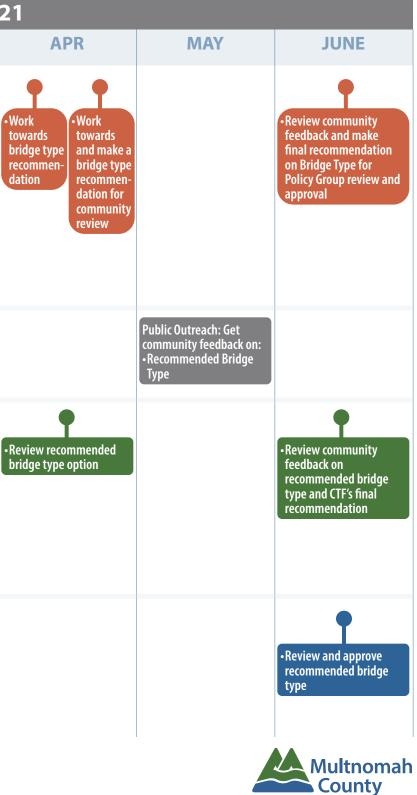
🕑 🞯 У @MultCoBridges, #ReadyBurnside



GETTING TO A PREFERRED BRIDGE TYPE

2020 2021 **SEPT** OCT NOV DEC MAR JAN FEB Community **Task Force** Type Selection phase • Evaluation Evaluation • Evaluatio Finalize Site context Share Review Work (CTF) Opportunities, concriteria and public and discus overview and charterin criteria an criteria and evaluation towards straints and trade-offs measures criteria and input on evaluation measures measures Interests assessment developdevelopdevelopscreening measures range of bridge type ment (if needed results dation ment ment and refinemen Range of options Range of feasible and bridge types feasible evaluation bridge types criteria Weight evaluation criteria Public Outreach: Get community feedback on: •Draft Environmental Impact Statement •Range of bridge type options •Type Selection evaluation criteria Community **Senior Agency** Staff Group •Review range of bridge type options •Review draft evaluation •Type Selection phase **Agency Ratings** (SASG)/Agency overview and charterin Workshop Workshops criteria and measures **Agency Criteria and** Measures Workshop **Policy Group** (PG) •Type Selection phase •Review and approve range of bridge type overview and chartering options and evaluation criteria

September 2020





Round 2 Engagement Summary



Overview

Multnomah County conducted the second of three rounds of planned outreach and engagement activities with identified stakeholder groups and the general public for the project's Environmental Review phase from January through September 2020.

The purpose of Round 2 (R2) Engagement was to inform the public of the status of the project and to seek input on the Recommended Preferred Bridge Alternative and traffic management option during construction to be included in the draft Environmental Impact Statement in early 2021. The Community Task Force recommended:

- The Replacement Long Span Alternative
- Full bridge closure during construction

Inside this report

- Key Findings Overview
- Public Outreach and Engagement
 - Briefings
 - Phone Canvassing
 - Diversity Equity and Inclusion
 - Online Open House and Survey
 - \circ Who We Heard From
 - Media and Notifications
- Future Considerations





BETTER – SAFER – CONNECTED

R2 Engagement also sought to establish contact with and understand the needs and perspectives of stakeholders, including organizations and neighbors located near the project and members of communities who are historically underserved and underrepresented (as identified in the project's Diversity, Equity, and Inclusion Plan).

The onset of the COVID-19 pandemic in Oregon beginning in March 2020 greatly affected the outreach strategy. The project team had to quickly adjust to digital and socially distant outreach measures. No tabling or in-person focus group events were held.





BETTER – SAFER – CONNECTED

Public Outreach Activities

R2 outreach and engagement activities included:

70+	Briefings to agencies, individuals, and organizations
19	DEI organizations reached
23,000+	Unique visitors to the online open house and survey
6,800+	Survey responses
6	In-language translations of the online open house and materials
38	Social media posts and advertisements
2,578	E-newsletter recipients
3	Project videos
2	News releases and E-newsletters
2	Banners over the Burnside Bridge
147	Businesses contacted via phone canvassing
41,901	Flyers mailed
7	Media interviews

Key Findings Overview

Broad input was received encompassing a large range of perspectives. This report summarizes themes identified in this input. Key findings include:

- Strong public support for the recommended Preferred Bridge Alternative: Replacement Long Span.
- Strong public support for the recommendation to fully close the bridge during construction.

Public Involvement Goals

Awareness

Build awareness and share information through regular, meaningful, and consistent project communications about the important role this project plays in creating an earthquake-ready river crossing in downtown Portland.

Transparency

Inform all stakeholders and community of how the project team has thoroughly considered their feedback, interests, issues, and concerns in project solutions and transparently communicate how project decisions are being made.

Inclusion

Provide equitable, inclusive, and accessible opportunities for stakeholders and community to influence and shape the project by reducing participation barriers, ensuring culturally responsive practices, and offering diverse ways for all people to participate in project conversations.

Coordination

Engage and build authentic relationships with agencies, industry stakeholders, and County departments, securing crossgovernment coordination, commitment, alignment, and industry readiness, to realize the Earthquake Ready Burnside Bridge in the future.





BETTER - SAFER - CONNECTED

- High levels of engagement among the skating community who support the preservation of the Burnside Skatepark.
- Similar levels of support for the two recommendations among DEI respondents as all survey respondents.

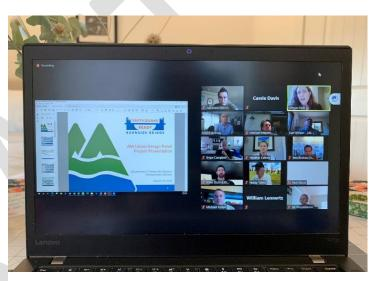
Activity: Briefings

Purpose

From January through September 2020, the project team conducted over 70 briefings with community organizations, individuals, agencies and elected officials. The intent of the briefings was to keep stakeholders and interested groups up-todate and engaged with the project, initiate and build meaningful relationships and gather community input to inform the project, process and environmental analysis.

Opportunities to request a project briefing were offered through emails, phone calls, project newsletters, social media, and the project website.

Generally, information presented and engaged upon during the briefings included:



Online briefing with American Institute of Architects – Urban Design Panel of Oregon held in August 2020

- Project overview, timeline and purpose
- Range of bridge alternatives being studied in the EIS
- Traffic management options being studied in the EIS
- Input on a recommended Preferred Alternative and traffic management options during construction
- Input on specific items of interest to the stakeholder and people they represent
- Outreach activities and ways to keep people engaged and provide input
- Next steps in the process





BETTER – SAFER – CONNECTED

Briefings were provided to a number of different stakeholders and community organizations representing various interests, including:

- Transportation (pedestrians and people with ambulatory devices, bicyclists, transit users, drivers and freight movers)
- Emergency response and resiliency
- Social services
- Diversity, Equity and Inclusion and BIPOC communities
- Neighborhoods
- Right of way and property owners
- Residents
- Businesses
- Historic resources
- Visual aesthetics and urban design
- Parks and community spaces and activities
- River users
- Natural resources
- Local, regional, state and federal agencies and elected officials

Below is a summary of the most frequently heard themes:

- General support and understanding of the project and need for a seismically resilient downtown river crossing
- Support for the Replacement Long Span as the recommended Preferred Alternative
- Interest in long term transportation facilities including safer, protected bike and pedestrian paths, ADA access and accommodating future transit needs
- Short term and long term impacts to Eastbank Esplanade
- Concern for impacts to historic resources including the Burnside Bridge and Burnside Skatepark
- Interest in the future design of the bridge including what it will look like and how it will fit into the urban fabric and environments on both sides of the river
- Concern about impacts to social services, houseless community and vulnerable populations





BETTER – SAFER – CONNECTED

- Recognition of the cost and impacts associated with building a temporary bridge and a desire to save money and time by closing the bridge and detouring to adjacent bridges
- Interest in ways to address traffic during construction if bridge is fully closed including things like detour routes, transit impacts and rerouting, access and safety
- Interest in funding, both in how it could impact them as a tax payer and desire to find more money to make sure the project gets done
- Interest in contracting opportunities for disadvantaged and underserved community groups, community benefit agreements and workforce development trainings
- Concern for access, right of way and construction impacts to surrounding property owners, residents, parks and community activities

A full list of stakeholders that the project team met with during this time can be found in Appendix A.





BETTER – SAFER – CONNECTED

Activity: Business Phone Canvassing

Purpose

In August 2020, project team members made 147 phone calls to businesses near the Burnside Bridge to build awareness about the project and direct business owners to the online open house to share input on the two key recommendations being made regarding the Preferred Bridge Alternative and Traffic Options During Construction. Canvassing also aimed to further build the project email list and gather input on preferred outreach and information methods.

Summary

The canvassing area had a roughly two to three blocks radius (about a quarter mile) from Burnside Street on both sides of the river's edge and excluded stakeholders who have already been briefed on the project, such as social service providers. Canvassing began after the online open house opened on August 3 and following the arrival of a direct mailer which was sent to over 41,000 addresses in about a one-mile radius of the bridge.

Due to COVID-19, many businesses, especially in Downtown Portland, were temporarily closed which impacted the amount of successful connections. The Project team left voicemails when possible and sent follow-up emails if email addresses were offered.

Outcomes	Number of businesses		
Conversations	37		
Voicemails	47		
Follow-up Emails	27		
Total calls attempted	147		

Of the 147 total businesses contacted, the Project team was able to talk to 37 business owners or employees. Most of the people spoken to were appreciative for the project update and interested in visiting the online open house. Many were unaware of the project. Two businesses had specific questions or concerns and received additional follow-up responses from Multnomah County.





BETTER – SAFER – CONNECTED

Activity: Diversity, Equity, and Inclusion Outreach

Purpose

Multnomah County partnered with the Community Engagement Liaisons (CELs) Program to continue bridging relationships and engaging with currently and historically underserved and underrepresented communities. The liaisons' efforts engaged the Black and African American, Native American, Vietnamese, Chinese, Latinx, Japanese, Arabic, and Russian and Ukrainian communities. These communities were identified in 2019 based on frequently spoken languages within a one-mile radius of the project area and/or because of historical and cultural roots in the project area.

Considering the impacts of the COVID-19 pandemic to vital in-person engagement opportunities, the liaisons employed several methods to help inform and gather input from their respective communities during the month of August 2020 (see table below). These methods ranged from one-on-one telephone calls, outreach to communitybased organizations and culturally specific media outlets.

Multnomah County recognized the importance of variety and flexibility in outreach methods to allow for culturally appropriate engagement across communities, especially in a time of the public health crisis. Each community



Online open house ad in Portland Chinese Times newspaper, August 2020

engagement liaison worked with their respective community members and community-based organizations (CBO's) to use activities that were desired and appropriate for that community.

There was a total of 355 respondents to the translated survey sites. For comparison, there were 182 participants reached through focus group during Round 1 engagement in 2019.





Chart of outreach activities per community

	Phone or Zoom briefings	CBO outreach	Business Phone Canvassing/ flyering	Social Media	Print Media	Radio/ Television
Black and African American	Х		X	x	X	X
Native American	Х	Х	х	Х		
Arabic	Х	Х	x	X		
Chinese	Х		x	Х	Х	
Japanese		Х	x	Х	Х	
Vietnamese	Х	Х	Х		Х	
Latinx	Х	Х	X	Х	Х	Х
Russian/Ukrainian	Х	Х	X	Х	Х	Х





BETTER – SAFER – CONNECTED

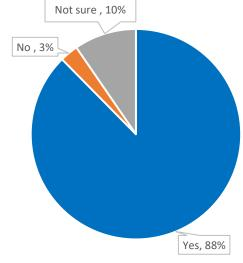
Summary of findings: Diversity, Equity, and Inclusion Outreach

QUESTION 1, DEI respondents: Is the recommended Replacement Long Span option the right choice for an earthquake-ready Burnside Bridge?

88% of the 355 DEI respondents for this question agreed that the Replacement Long Span was the right choice for an earthquake-ready Burnside Bridge.

3% did not agree and 10% were not sure.

The percentage of respondents who agreed with the recommendation was consistent with the findings for all survey respondents. However, the percentage of DEI respondents that was not sure was higher at 10% compared to 4% for all survey respondents. The percentage of DEI respondents that did not agree was lower at 3% compared to 8% for all survey respondents.



QUESTION 2, DEI respondents: Why do you feel this way?

Of the 88% who agreed, the most common themes were seismic resiliency/safety, cost savings, general agreement/least impact, and construction time savings.

These four topics were similar to the most common themes from the aggregate survey respondents with the exception that DEI respondents ranked construction time savings much higher than the overall respondents and did not cite the preservation of the Burnside Skatepark as a primary concern.

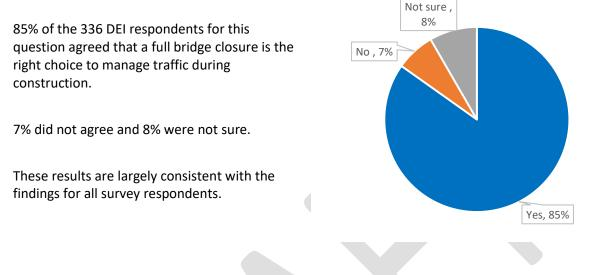
Of the 13% who did not agree or were not sure, many respondents noted that they did not feel qualified to weigh in because they were not trained professionals in the field of bridge engineering or design. Some respondents did not agree with the threat of a major earthquake in the area or that the cost of the project was justified.





BETTER – SAFER – CONNECTED

QUESTION 3, DEI respondents: Is a full bridge closure the right choice to manage traffic during construction?



QUESTION 4, DEI respondents: Why do you feel this way?

Of the 85% who agreed, the most common themes were construction time savings, cost savings, safer for crews and bikes/pedestrians, and environmental factors.

Construction time savings and cost savings were also the top themes for the aggregate survey responders. However, DEI respondents also brought up safety concerns for those who would be working on or using the temporary bridge as well as greater emphasis on the reduced impacts to the environment.

Of the 15% who did not agree or were not sure, most respondents were concerned with the traffic impacts from a full bridge closure.





QUESTION 5, DEI respondents: Is there anything else you would like to share with us?

The most common themes were praise and urgency, specifically for multi-lingual and diverse outreach, support for an iconic aesthetic, and environmental concerns.

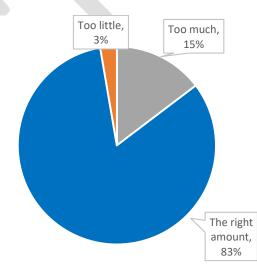
Praise and urgency for the project was a top theme for the aggregate survey respondents. However, DEI respondents elevated themes around supporting an iconic bridge design and environmental preservation more so than aggregate survey respondents.

QUESTION 6 (SURVEY EVALUATION), DEI respondents: What do you think about the amount of information presented?

85% of the 334 total respondents for this question said that the online open house had presented the right amount of information.

3% said it was too little and 15% felt it was too much.

The percentage of DEI respondents who felt it had been the right amount of information was consistent with the findings for all survey respondents. However, the percentage of DEI respondents that felt it had been too much information was over three times higher at 15% compared to 4% for all survey respondents. The



percentage of DEI respondents that felt it was too little information was lower at 3% compared to 8% for all survey respondents.

This difference in the amount of effort preferred supports having a flexible approach to outreach that can adapt to individual communities. The overall response to this round of engagement was mostly positive, but there are ongoing opportunities to continue working closely with the CEL Program and other community representatives to tailor the information and outreach methods to their community's needs.





BETTER – SAFER – CONNECTED

Activity: Online Open House and Survey

Purpose and Reach

The online open house and survey was available to the general public from August 3 through August 31, 2020. The sites remained open to Community Engagement Liaisons through September 7th to allow them more flexibility to engage with their communities. The online open house and survey provided an opportunity for people to learn about the status of the project and review and provide input on the recommended Preferred Alternative and traffic management option during construction. The online open house and survey included two animated videos, captioned in seven languages, presenting the reasons why the two recommendations were made along with some of the major considerations. The videos are available to view on Multnomah County's YouTube channel:

- <u>Recommended Preferred Alternative video (>5.8k views as of 9/8/20)</u>
- <u>Recommended Traffic Option During Construction video</u> (>700 views as of 9/8/20)

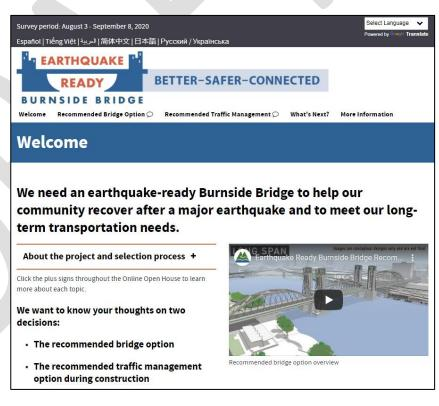
Open house visitors could also watch a video tour of the bridge (>300 views as of 9/8/20).

The online open house and survey received over 23,000 unique visitors and over 6,800 responses. The survey included a mix of qualitative and openended questions. It also included travel mode and demographic information.

As an outreach and engagement tool, survey respondents were self-selected, and the results were not intended to be statistically valid.

Stakeholders were notified of the sites through a variety of notifications outlined in the Media and Notifications section in this report.

Complete survey results are included in Appendix B.







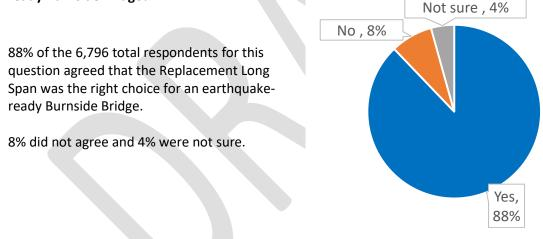
Survey Results and Comment Themes

A total of 6,827 people answered at least one survey question for this R2 survey, compared to 830 in R1. This number includes all liaison contacts. The number of responses to individual questions varied because survey participants were able to answer as many or as few questions as they chose. All graphs reflect the total number of responses to each individual question.

The Instagram account representing the Burnside Skatepark, a major project stakeholder, posted about the online open house and survey twice over the course of the survey period and drove significant traffic to the site. The spike in survey responses following these posts made up approximately 30% of the total responses received. However, there was no significant difference in the distribution of these respondents who agreed or disagreed with the recommendations compared to all responses. All responses are therefore included in the aggregate data below.

A randomized sample of about 60% of the total written comments for each open-ended question was analyzed due to the large number of comments received.

QUESTION 1: Is the recommended Replacement Long Span option the right choice for an earthquakeready Burnside Bridge?

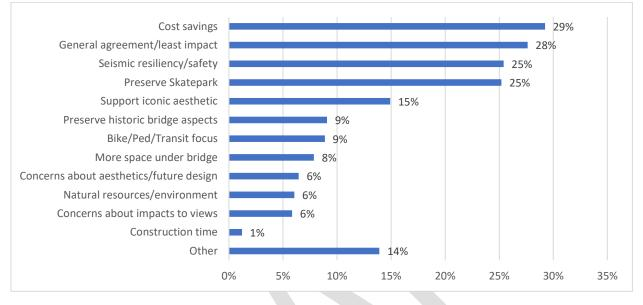






QUESTION 2: Why do you feel this way?

The distribution of major themes for the 88% of respondents who agreed with the recommendation are:



Cost savings – Comments citing project cost savings as a reason to support the Long Span alternative. **General agreement/least impact** – Comments that are in general agreement with the Long Span alternative because it has the least impact without citing anything more specific.

Seismic resiliency/safety – Comments referring to increased safety and seismic resiliency due to fewer columns in unstable soil. Most comments were in support of the preferred alternative because it presents the least risk in the event of an earthquake.

Preserve Skatepark – Comments supporting the preservation of the Burnside Skatepark as an important cultural resource and world-renowned landmark that attracts visitors.

Support iconic aesthetic – Comments in support of the new bridge designs or sharing a preference for one of the renderings (the Cable Stayed option was the most common). Many respondents were excited about the opportunity to create a visually striking bridge.

Preserve historic bridge aspects – Comments supporting the retrofit option or keeping elements of current bridge to pay homage to its history, in particular, the current bridge towers.

Bike/Ped/Transit focus – Comments expressing the importance of prioritizing bicyclists, pedestrians, and public transit including praise for separate bike lanes and sidewalks.

More space under bridge – Comments in support of having fewer columns and more space under the bridge that can be used by the community.

Concerns about aesthetics/future design – Comments disapproving of the conceptual designs because they do not fit the Portland aesthetic or are outdated and overwhelming.





BETTER – SAFER – CONNECTED

Natural resources/environment – Comments advocating for the preservation of natural resources and in support of the Long Span alternative because its smaller footprint will have fewer impacts on the river, shoreline, and other environmental aspects.

Concerns about impact to views – Concerns about the Long Span alternative obstructing views of downtown Portland and overall impact to the city skyline.

Construction Time – Comments referring to the duration of construction time typically in support of the long span for its shorter construction period. Comments relating less construction time to less impact to the community.

Other – Comments encompassing a wide array of topics, each accounting for less than 2% of the total comments. Topics include preferences around cable, arch, or truss bridge types, general disagreement with preferred alternative without any specific reason provided.

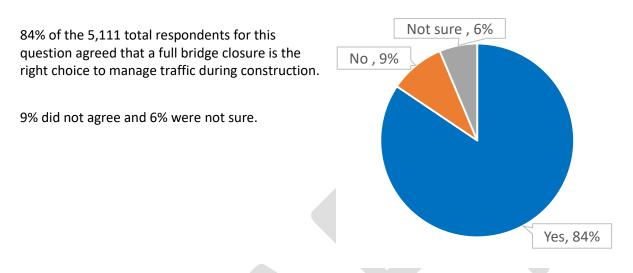
Survey response analysis found that the 8% of respondents who did not agree with the recommended long-span option were primarily concerned with the Long Span aesthetics, the loss of the current historic bridge, and negative impacts of the above-deck support structure to views of Downtown, East Portland, and the Portland Oregon sign. A minority of respondents felt that the retrofit alternative would have the least impact to natural resources and the recommended alternative would destroy all or a portion of the Burnside Skatepark. These concerns are not supported by the current environmental analysis and suggest that these are areas where additional clarifying information is needed to aid accurate understanding by stakeholders.

The 4% of respondents who said they were not sure had similar concerns as those who did not agree, but several also shared that they were unsure if the cost of the entire project was justified when there are many other social issues that could benefit from the funds, such as addressing houselessness.



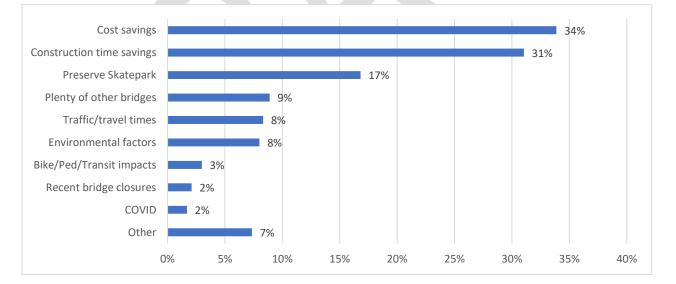


QUESTION 3: Is a full bridge closure the right choice to manage traffic during construction?



QUESTION 4: Why do you feel this way?

The distribution of major themes for the 84% of respondents who agreed with the recommendation was:







BETTER – SAFER – CONNECTED

Cost savings– Comments citing project cost savings as a reason to support the full closure and not build a temporary bridge.

Construction time savings – Comments citing the shorter construction time as a reason to support the full closure and not build a temporary bridge.

Preserve Skatepark – Comments supporting the preservation of the Burnside Skatepark under the east approach of the bridge and its importance as a cultural resource for Portland and the international skating community.

Plenty of other bridges – Comments expressing that the many other bridges in the surrounding area will be able to absorb the additional traffic during a full closure.

Traffic/travel times – Comments concerning increased traffic/congestion and/or travel times due to a full bridge closure, or construction in general.

Environmental factors – Comments citing lower environmental impacts including requiring fewer resources and lowering carbon emissions with the full closure.

Bike/Ped/Transit impacts – Comments about bicycle, pedestrian, and transit impacts during construction and the idea that a full bridge closure could be a catalyst for many to switch their commutes to methods of active transportation instead of driving.

Recent bridge closures – Comments expressing that the region has adapted to other recent closures on the Burnside, Sellwood, and Morrison bridges and will be able to do so again during a full closure of the Burnside Bridge during construction.

COVID – Comments suggesting the decreased traffic during the current pandemic would make it an optimal time to construct the bridge.

Other – Encompasses a wide array of topics, each accounting for less than 2% of the total comments. Topics include using the money for other needs, the safety of a temporary bridge, building a new bridge in a new location or not needing another bridge at all, disagreeing that an earthquake is likely to happen, and concerns about the impact to the economy and local businesses during the full bridge closure.

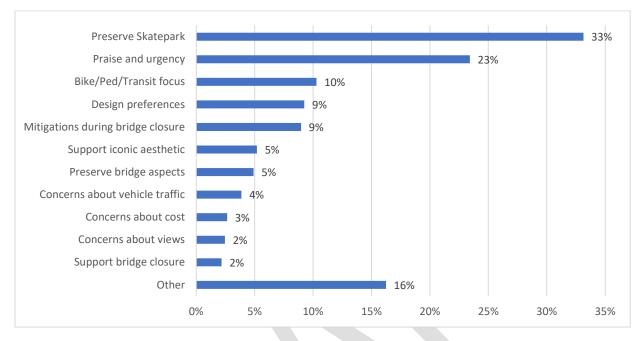
Analysis of responses from the 9% of respondents who did not agree showed they are primarily concerned with traffic impacts to motor vehicle drivers and traffic congestion on city streets and other bridges during the bridge closure. A smaller proportion of respondents said they are concerned about impacts to cyclists and pedestrians. Many respondents felt that the additional cost and construction time of a temporary bridge were justified.

The 6% of respondents who were not sure had similar concerns as those who did not agree with the recommendation.





BETTER – SAFER – CONNECTED



QUESTION 5: Is there anything else you would like to share with us?

Preserve Skatepark – Comments supporting the preservation of the Burnside Skatepark under the east approach of the bridge and its importance as a cultural resource for Portland and the international skating community.

Praise and urgency – Comments giving praise for or general agreement with the project and for the information presented and outreach efforts. Many comments also expressed urgency to complete an earthquake-ready crossing as soon as possible.

Bike/Ped/Transit focus – Comments expressing the importance of prioritizing bicyclists, pedestrians, and public transit during construction and in the long-term design of the bridge including praise for protected bike lanes and sidewalks, requests for effective detour routes and signage during construction, and suggestions to have a bus-only lane in both directions.

Design preferences – Comments expressing support for the various conceptual Long Span design options presented.

Mitigations during bridge closure – Suggestions for how to handle all modes of traffic during the bridge closure including bike and pedestrian ferries, adjustments to bus routes or fares, effective detour routes and signage, and minimizing closures of other bridges during construction.

Support iconic aesthetic – Comments supporting the aesthetics presented in the conceptual renderings and/or requests for an iconic design and collaboration with local artists, specifically indigenous artists and artists of color.





BETTER – SAFER – CONNECTED

Preserve bridge aspects – Comments supporting the retrofit option or keeping elements of current bridge to pay homage to its history, in particular, the current bridge towers.

Concerns about vehicle traffic – Comments concerned with an increase of vehicle traffic especially during the bridge closure, or voicing support for motor vehicle interests.

Concerns about cost – Comments concerned with the overall cost of the project, going over budget, and questions about where funding will come from.

Concerns about views – Concerns about the impacts that the proposed long spans designs will have on current views, obstructing the Portland Oregon sign, and negative impacts to the overall Portland skyline.

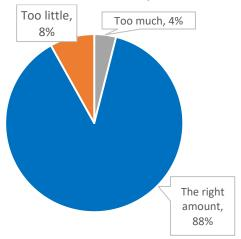
Support bridge closure – Comments supporting a full bridge closure during construction. Many comments mentioned cost savings and that other bridges have absorbed the increased traffic during past closures and that the public was able to adapt to delays.

Other – Encompasses a wide array of topics, each accounting for less than 2% of the total comments. Topics include using the money for other needs, addressing houselessness, building a new bridge in a new location, disliking the designs in the conceptual renderings, environmental concerns, and concerns about the impact to the economy and local businesses during the full bridge closure.

QUESTION 6 (SURVEY EVALUATION): What do you think about the amount of information presented?

88% of the 4,720 total respondents for this question said that the online open house had presented the right amount of information.

8% said it was too little and 4% felt it was too much.



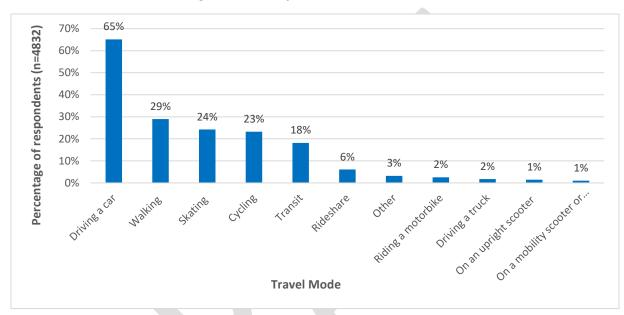




BETTER - SAFER - CONNECTI

Who We Heard From

Travel mode and demographic questions were included in the online survey to better understand the input provided, identify the demographic groups reached through engagement activities, and to adjust future public participation planning for the project.



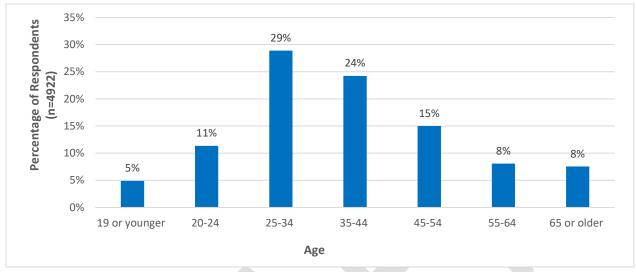
When I cross the Burnside Bridge, I am usually:

Percentages add up to more than 100% because respondents were able to choose more than one answer option.



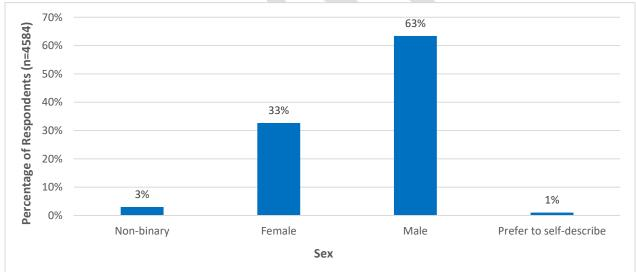


BETTER – SAFER – CONNECTED



What is your age?

Which sex do you most identify with?

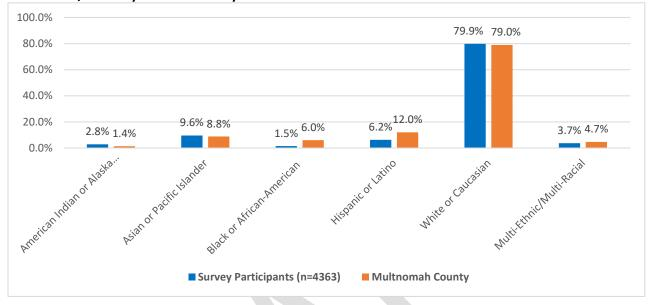


The amount of people who identified as male was nearly double the amount that identified as female. This could be due to subject matter or a variety of other factors.

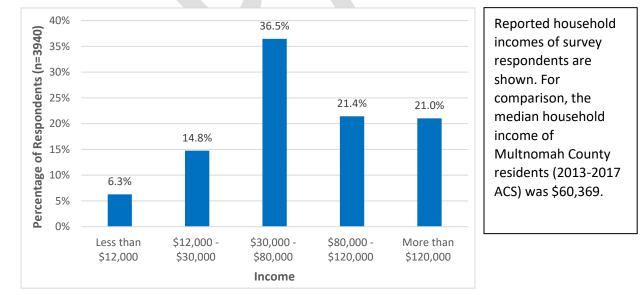




What race/ethnicity best describes you?



Percentages add up to more than 100% because respondents were able to choose more than one answer option.



What is your household income?





BETTER – SAFER – CONNECTED

Media and Notifications

Purpose

APPROACH TO MEDIA COVERAGE

Media and notifications drove the majority of traffic to the online open house, with 40 percent of survey respondents saying that they heard about the survey through news media and Facebook. The approach to notify the public about the online open house was to use newsletters (both online and print), social media and news releases. Diversity, equity, and inclusion were included into the media and notifications approach by working with the Community Engagement Liaisons to send information in different languages and to advertise through different media outlets relevant to their culture.

10	Media stories
38	Social media posts and advertisements
6	Advertisements in languages other than English
7	News releases and E-newsletters
2,578	E-newsletter recipients
5,700+	YouTube video views
1,901	Mailers
2	Banners over the Burnside Bridge

Multnomah County notified members of the public about the online open house through:

- The project website
- Social media and digital advertising: The project implemented a social media plan including posts and/or paid advertisements on Facebook, Twitter, and Instagram.

6

- E-newsletters
- Multi-lingual advertisements
- The Community Engagement Liaison Program to reach DEI audiences
- News releases and resulting news coverage
- Banners on the Burnside Bridge
- Mailers
- Commissioners' e-newsletters
- Multnomah County Wednesday Wire employee e-newsletter
- Targeted emails encouraging local community-based organizations to share information through their channels





BETTER - SAFER - CONNECTED

Summary

MEDIA COVERAGE

Traditional media continues to be a strong method for promoting online open houses. For this round of engagement, most local news stories wrote about the online open house in a positive way. The positive and broad media coverage could account for good turnout and participation in the online open house.

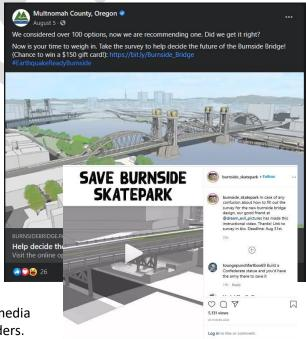
FACEBOOK CAMPAIGN

Without in-person event opportunities due to COVID-19, the Facebook campaign presented an opportunity to share the online open house with a wider audience. The campaign included five separate audiences to attract different behavioral and geographical groups. These groups ranged from a general pool near the bridge to a wider geographical reach with interests similar to the project's purpose and need statement. Below are the highlights of the Facebook ad campaign.

- The campaign reached 115,294 unique users and generated 8,292 clicks to the website.
- The cost per click was \$0.12. Looking at industry standards for industrial services, the benchmark is \$2.14. One possible reason for the low cost could be relevant and engaging content. (source: https://instapage.com/blog/facebook-advertising-benchmarks)
- The strongest performing ad set targeted Facebook users who had similar interests and demographics as those who "liked" the Multnomah County Facebook page. This is not a large surprise as these users are likely more familiar with local government projects.

ORGANIC SOCIAL MEDIA

Throughout the month of August, ten posts were shared across Multnomah County's Facebook, Instagram, and Twitter pages. These posts generated over 53,000 impressions and over 550 site clicks. Awareness is generally the primary goal of organic posts, and traffic is secondary. With that said, the first posts to the right had the highest impressions, and the 60 second video of the bridge tour produced the greatest number of clicks. With organic social media, it is important to keep the channel's ecosystem in mind. During the month of August, election content saw the highest engagement across Multnomah County social media channels which led to scattered engagement for the project's social media posts. Nevertheless, the survey responses indicate social media continues to be a strong tool for engaging stakeholders.







BETTER - SAFER - CONNECTED

Outside of Multnomah County's channels, various other community-based organizations shared the information and posts through their social media channels, including the Burnside Skatepark, who shared the survey with its 37,000+ followers.

TARGETED MEDIA

In addition to attracting the general Multnomah County public, there were concerted efforts to reach culturally-specific audiences. The Community Engagement Liaisons shared advertisements across non-English speaking publications and a news story on a Spanish speaking television news channel.





Future Considerations

The process and outcomes from R2 Outreach activities resulted in considerations for planning and implementing future phases of outreach. These include:

- Continuing flexible outreach during COVID and beyond: The project team's successful adaptations to the COVID pandemic support continuing with a flexible approach to outreach that can adjust to individual communities. The overall response to this round of engagement was mostly positive, but there are ongoing opportunities to continue working closely with the CEL Program and other community representatives to tailor the information and outreach methods to be culturally responsive and meet their community's needs.
- Reaching Black and Latinx audiences: While the R2 outreach was successful at reaching people from a broad range of cultural and economic backgrounds, the Black and African American and Latinx communities were underrepresented compared to the County population. Although the project team increased their efforts to reach both communities from previous rounds by working with additional Community Engagement Liaisons, increasing advertisement through social media and local publications, and outreach to community-based organizations, there were likely other topics on people's minds that took precedent such as the COVID-19 pandemic and sustained local and national protests for racial justice. The project will increase outreach and involvement among these groups in future phases of outreach.
- **Reaching female audiences:** Female respondents were significantly underrepresented compared to males during this round of outreach. This could be due to subject matter or a variety of other factors. Efforts were made to increase participation with people who identified as female, with limited results. The project team will consider how to increase outreach to female populations in future phases of outreach.





BETTER - SAFER - CONNECTED

Appendices

Appendix A: Stakeholder Briefings Log

Appendix B: Online Survey Report

Appendix items are available electronically upon request – please email Cassie Davis at <u>Cassie.Davis@hdrinc.com</u> to request an electronic copy.

