


# MULTNOMAH COUNTY JUSTICE REINVESTMENT PROGRAM

**HB3194 DATA WORKGROUP** 

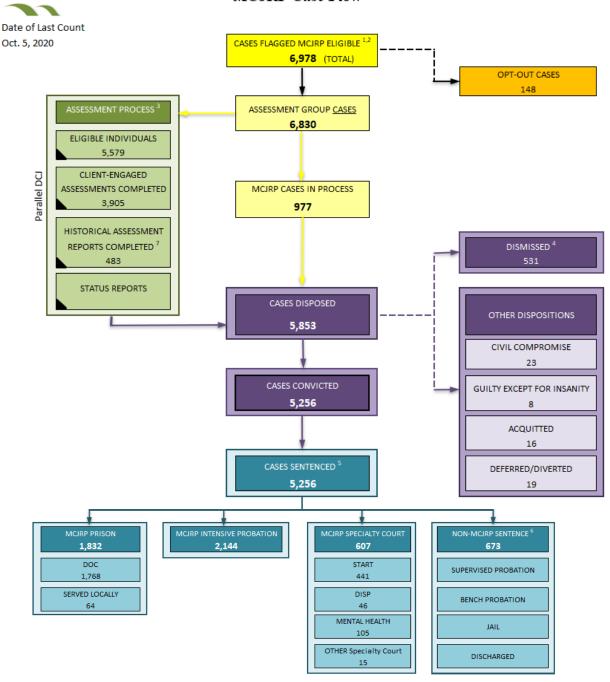
### PROCESS MEASURES FROM JULY 2014 THROUGH SEPTEMBER 30, 2020



### Data for the last Quarter (July 1 – Sept. 30, 2020) were significantly influenced by external factors:

- Covid19 restrictions and closures beginning on March 16, 2020
- Downtown street demonstrations beginning on May 29, 2020
- Volume of MCJRP cases is significantly reduced:
  - Law Enforcement is investigating fewer criminal incidents both to decrease the spread of covid19 and to maintain order at demonstrations; therefore, fewer cases are being referred to MCDA.
  - MCDA is issuing fewer court cases.
  - Cases proceeding to indictment have been affected, although for a multitude of reasons beyond the community environment.
- Interrupted case processing timelines in order to meet social distancing guidelines:
  - Arraignment hearings for out-of-custody defendants are being postponed, which is increasing failure to appear rates and delaying court data tracking systems.
  - County Jail has restricted non-MCSO personnel from entering for face-to-face meetings.
  - o Risk assessment interviews are telephonic. Rates of failure to appear have risen.
  - o JSCs are not being scheduled at arraignment on indictment.
  - o The offices of public defenders have been closed to the public, including defendants.
  - Some trials have been postponed while physical distance accommodations are put in place and courtroom spaces are reconfigured.
  - Time to adjudication has increased: Level 3 court restrictions allowed only in-custody cases to be resolved. Current Level 2 court restrictions (beginning June 22, 2020) allow resolution for out-of-custody cases.
- Changes in Community Supervision:
  - POs are restricted from having in-person contact with probationers; fewer potential violations may be observed and addressed.
  - POs have increased discretion to use administrative sanctions rather than request a
     Probation Violation (PV) hearing in front of the sentencing judge.
  - o There are fewer PV hearings resulting in fewer revocations.

### MCJRP Case Flow



- 1. The majority of MCJRP Eligible cases commence following an arrest (80%); other MCJRP Eligible cases are initiated at arraignment on indictment warrants (20%).
- 2. MCJRP cases in process include cases involved in pre-adjuciation hearings as well as 446 cases with Active Warrants (Either for FTAs or on Warrants on Indictments) and 23 cases in "Pending Fitness to Proceed" status.
- 3. One assessment per individual; individuals may have mulitiple MCJRP cases. Does not include individuals whose cases were dismissed post-arraignment.

  This symbol denotes numbers that represent people, not cases.
- 4. Includes all cases dismissed post-arraignment. The majority of cases in the "Dismissed" category are the result of cases that were dismissed as part of a plea agreement in the global resolution of multiple cases. Other dismissed cases were initially diverted and later dismissed, were cases with juvenile defendants that were dismissed in favor of a juvenile case resolution, or were cases that were dismissed without prejudice and will likely be reinstated in the future. All subsequent numbers in this report include only those cases that have been convicted and sentenced.
- 5. Sentenced cases are grouped into categories according to the judicial order at <u>initial</u> sentence when the case is convicted. These numbers represent **outcomes for the 1st sentence only**.
- 6. Future reports will include further distribution breakdowns for these Non-MCJRP sentence categories.
- 7. The use of Historical Reports as a substitute for Assessments was discontinued on 7/24/2020. The practice was changed to Status Reports.

SOURCES: Multnomah County Department of Community Justice, District Attorney's Office, and the Multnomah Circuit Court of the Oregon Judicial Department.



## MCJRP Program Population Demographics

	Cases	S	* People *	le *	Cases	es		
N = 5,741 Defendants <sup>1</sup>	Assessment Grou	t Group	Assessment Group	t Group	Opted Out	Out	2013 AC Survey 2	survey 2
	#	%	#	%	#	%	#	%
GENDER								
Female	1,337	19.58%	1,152	20.46%	25	16.89%	383,196	809.05
Male	5,493	80.42%	4,479	79.54%	123	83.11%	374,175	49.40%
RACE								
Black/African American	1,556	22.78%	1,244	22.09%	41	27.70%	41,861	5.53%
Asian	204	2.99%	159	2.82%	2	1.35%	52,070	6.88%
Native American	105	1.54%	85	1.51%	1	0.68%	6,482	0.86%
White	4,084	29.80%	3,381	60.04%	94	63.51%	591,097	78.05%
Other		0.00%		0.00%		%00:0	65,861	8.70%
HISPANIC ETHNICITY								
Hispanic/Latino	881	12.90%	762	13.53%	10	8929	83,465	11.02%
Not Hispanic	5,949	87.10%	4,869	86.47%	138	93.24%	673,906	88.98%
AGE 3								
Younger than 18 yoa	87	1.27%	84	1.49%	1	0.68%	152,034	20.07%
18 - 24 yoa	1,111	16.27%	932	16.55%	26	17.57%	68,429	9.04%
25 - 34 yoa	2,522	36.93%	2,043	36.28%	51	34.46%	140,427	18.54%
35 - 44 yoa	1,756	25.71%	1,429	25.38%	40	27.03%	119,246	15.74%
45 - 54 yoa	954	13.97%	814	14.46%	21	14.19%	689'66	13.16%
55 - 64 yoa	350	5.12%	287	5.10%	9	4.05%	92,681	12.24%
Over 65 yoa	20	0.73%	42	0.75%	3	2.03%	84,865	11.21%
TOTAL	6,830	92.9%	5,631	97.4%	148	2.1%	757,371	100.0%

Person/Case Connection		Number of People	Number of Cases	Cumulative Total of Cases
Number of People with 1 case	4,700	4,700	1	4,700
Number of People with 2 or more cases	931	730	2	6,160
Total Number of People in MCJRP	5,631	149	3	6,607
		41	4	6,771

1. Some defendants may have multiple cases. The 5,647 defendants includes those who opted out of MCJRP. There are 5,555 unique individuals in the Assessment Group and 112 unique Upt-Outs.

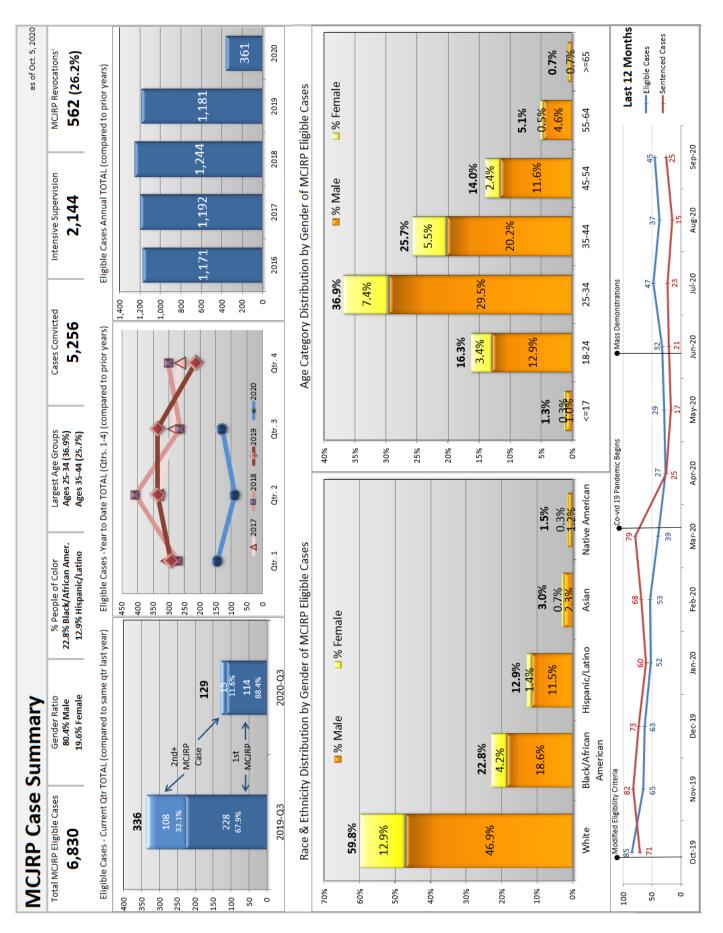
4

6,806

9

2. Multnomah County Demographics (2013 American Community Survey 1-Year Estimates)

3. Age At MCJRP Eligibility. Coincides with DA case issuance and Court case filed date.



Page | 5

